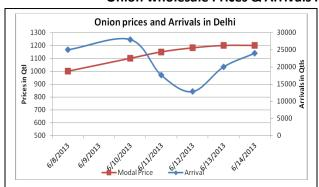
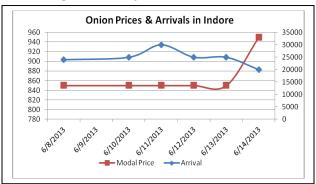
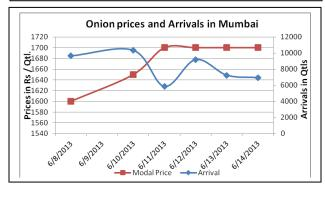
Onion Fundamentals:

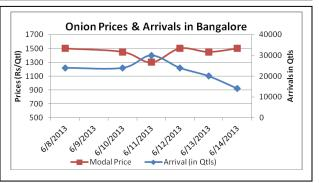
- In Pimpalgaon, arrivals have decreased by approximately 30% in last one week which has resulted increase in onion prices by 10% and hovering in the range of Rs 800 to Rs 1500/ quintal.
- In Delhi, onion is arriving in market from Rajasthan (Ajmer and Sikar), M.P (Sagar, Khandwa) and few parts of Haryana. Indore region onion is able to fetch Rs 1100 to Rs 1500/ quintal.
- In Indore, arrivals have increased as farmers are bringing their maximum of stocks to market. According to trade sources 60- 70 % of crop is already in market.
- In Lasalgaon, arrivals have declined to 30% compared to previous week because of fewer crops this year and stocking interest shown by traders and farmers in anticipation of higher prices ahead. Prices are hovering in the range of Rs700 to Rs 1500/ quintal.

Onion wholesale Prices & Arrivals in Producing & Consumption Centers









(Source: AGRIWATCH)

Onion Prices & Arrivals in Major Mandis as on 14.06.2013

Mandis	Lasalgaon	Pimpalgaon	Bhavnagar	Mumbai	Indore	Bangalore	Belgaum
Price (Rs/QtI)	700-1500	1250-1500	700-1350	1300-1700	500-1400	1200-1800	1200-1500
Arrivals (Qtl)	8125	10000	500	6950	20000	14000	5000

Onion Prices & Arrivals in Major Mandis as on 13.06.2013

omen i nece a / anitale in major manale as on zoroszozo							
Mandis	Lasalgaon	Pimpalgaon	Bhavnagar	Mumbai	Indore	Bangalore	Belgaum
Price (Rs/QtI)	700-1500	1150-1450	750-1225	1200-1700	500-1200	1200-1700	1200-1500
Arrivals (Qtl)	8750	8750	225	7250	25000	20000	5000

(Source: AGRIWATCH)







Market Intelligence System

Daily Onion Report

15 June, 2013

Onion Prices in major markets – Wholesale vs. Retail as on 14th June 2013

Official Frices in major markets – wholesale vs. Retail as on 14 June 2015						
Centre	Min. Price	Max. Price	Modal Price	Retail Price		
AGRA	600	800	700	2000		
AHMEDABAD	700	1000	850	1500		
BANGALORE	1500	1700	1600	2200		
BARAUT	1200	1300	1250	1600		
BHUBANESHWAR	1400	1500	1450	1800		
CHENNAI	1800	2000	1900	2400		
DEHRADUN	1200	1282	1255	2000		
DELHI	800	1450	1125	1800		
GANGATOK	1200	1600	1400	1500		
GUWAHATI	1300	1500	1400	2000		
INDORE	500	1400	750	1200		
JAIPUR	1000	1100	1060	1600		
JAMMU	800	1000	900	1300		
KOLKATA	1200	1400	1300	1800		
LASALGAON	1200	1300	1260	1500		
LUCKNOW	1125	1250	1200	1500		
MUMBAI	1300	1700	1500	2000		
NASIK	1300	1400	1360	1600		
PATNA	1100	1300	1200	1700		
PIMPALGAON	1250	1350	1310	1550		
PUNE	1000	1200	1100	1500		
RAIPUR	1200	1400	1300	2000		
RANCHI	1050	1260	1200	1500		
SRINAGAR	1400	1600	1500	2000		

(Source: State Civil Supplies Dept)

Disclaimer

The information contained in this document has been compiled by Agriwatch from sources believed to be reliable, such as NHB, Agmark net, etc. and directly from traders in mandis. However, users of this data are requested to use the information with due caution and crosscheck with other sources. This document is not, and should not be construed as an offer to sell or buy any commodities. This document may not be reproduced, distributed or published without the express consent of SFAC



