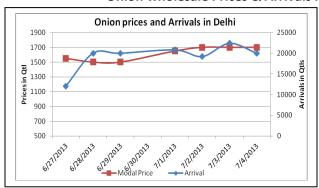
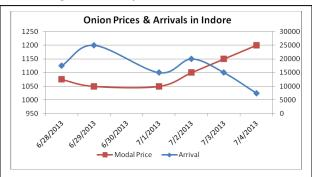
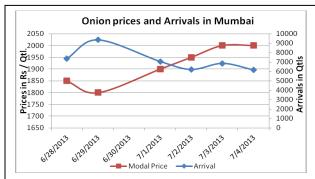
Onion Fundamentals:

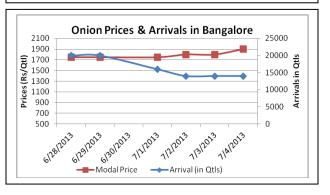
- In Delhi, onion is arriving in market from Rajasthan, M.P., Maharashtra and Haryana. According to trade sources, maximum onion prices are being fetched by Nasik and M.P region crop which is approximately Rs 1900- 2000/ quintal.
- In Lasalgaon, modal prices are hovering in the range of Rs 1750/ quintal because of lesser arrivals and higher demand from Middle East as 'Ramzan' festival is near.
- In Indore, modal prices have increased from Rs 75- Rs 100/ quintal and trading in the range of Rs 1000 to Rs 1100/ quintal. Average arrival is approximately 15000 quintals per day.
- On a weekly basis in 4th week of June, all India onion arrivals were approximately 34% down compared to last year during same time.

Onion wholesale Prices & Arrivals in Producing & Consumption Centers









(Source: AGRIWATCH)

Onion Prices & Arrivals in Major Mandis as on 04.7.2013

Mandis	Lasalgaon	Pimpalgaon	Bhavnagar	Mumbai	Indore	Bangalore	Belgaum
Price (Rs/Qtl)	1000-1800	1650-1750	1125-1625	1500-2000	600-1800	1600-2200	1400-2100
Arrivals (Qtl)	7500	16000	175	6150	7500	14000	4000

Onion Prices & Arrivals in Major Mandis as on 03.7.2013

Mandis	Lasalgaon	Pimpalgaon	Bhavnagar	Mumbai	Indore	Bangalore	Belgaum
Price (Rs/Qtl)	1700-1800	1150-1830	1125-1475	1600-2000	500-1800	1500-2100	1400-2100
Arrivals (Qtl)	11250	11750	175	6850	15000	14000	4000

(Source: AGRIWATCH)





Onion Prices in major markets – Wholesale vs. Retail as on 4th July 2013

Centre	Min. Price	Max. Price	Modal Price	Retail Price
AGRA	1000	1200	1100	2000
AHMEDABAD	1500	1900	1700	2100
AMRITSAR	1200	1500	1300	2500
BANGALORE	1950	2200	2000	2500
BARAUT	1600	1700	1650	2000
BHUBANESHWAR	2000	2200	2100	2400
CHANDIGARH	1250	1500	1375	2500
CHENNAI	2400	2600	2500	3000
DEHRADUN	1580	180	1700	2500
DELHI	1500	2000	1750	2500
GUWAHATI	1900	2000	1950	2400
HYDERABAD	1000	1600	1400	1800
INDORE	600	1800	1550	2300
JAIPUR	1350	1450	1405	2500
JAMMU	1600	1700	1650	2200
KOLKATA	2125	2375	1800	2400
LASALGAON	1600	1700	1660	1900
LUCKNOW	1600	1800	1700	2400
MUMBAI	1500	2000	1750	2500
NAGPUR	1750	2225	1988	3000
NASIK	1700	1800	1760	2000
PIMPALGAON	1650	1750	1710	1950
RAIPUR	1800	2100	2000	2800
RANCHI	1840	2050	2000	2400
SHIMLA	2500	2600	2550	3000
SURAT	1500	1700	1600	2400
TRIVANDRUM	2000	2300	2150	2700

(Source: State Civil Supplies Dept)

Disclaimer

The information contained in this document has been compiled by Agriwatch from sources believed to be reliable, such as NHB, Agmarknet, etc. and directly from traders in mandis. However, users of this data are requested to use the information with due caution and crosscheck with other sources. This document is not, and should not be construed as an offer to sell or buy any commodities. This document may not be reproduced, distributed or published without the express consent of SFAC



