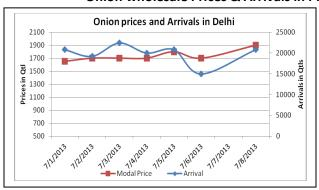
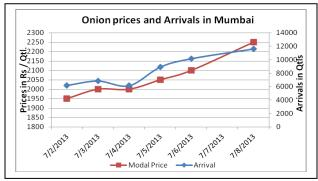
Onion Fundamentals:

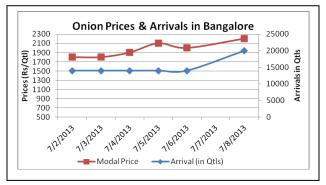
- All India, onion arrival in 1st week of July is approximately 22% less compared to previous year total arrival
- In M.P, modal prices have increased to Rs 1200/ quintal from Rs 1000/ quintal in last one week. According to trade sources, approximately 20-25% of onion crop has left in M.P region.
- In Pimpalgaon, prices have increased from Rs 1290 to Rs 1700/ quintal in last one week whereas arrivals
 are almost same.
- In Delhi, onion is arriving in market from Rajasthan, M.P., Maharashtra and Haryana. According to trade sources, modal prices are continuously increasing and have reached to a level of Rs 1900/ quintal from Rs 1700/ quintal in last one week.

Onion wholesale Prices & Arrivals in Producing & Consumption Centers









(Source: AGRIWATCH)

Onion Prices & Arrivals in Major Mandis as on 08.7.2013

Mandis	Lasalgaon	Pimpalgaon	Bhavnagar	Mumbai	Indore	Bangalore	Belgaum
Price (Rs/Qtl)	Closed	Closed	1100-1700	1800-2250	1000-2000	1800-2600	1600-2500
Arrivals (Qtl)	-	-	300	11600	10000	20000	3000

Onion Prices & Arrivals in Major Mandis as on 06.7.2013

Mandis	Lasalgaon	Pimpalgaon	Bhavnagar	Mumbai	Indore	Bangalore	Belgaum
Price (Rs/Qtl)	Closed	Closed	1200-1600	1700-2100	500-1800	1600-2400	1600-2500
Arrivals (Qtl)	-	-	300	10150	15000	14000	3000

(Source: AGRIWATCH)





Market Intelligence System

Daily Onion Report 9 July, 2013

Onion Prices in major markets – Wholesale vs. Retail as on 8th July 2013

Centre	Min. Price	Max. Price	Modal Price	Retail Price
AGRA	900	1100	1000	2000
AHMEDABAD	1750	2000	1875	2200
AMRITSAR	1300	1500	1400	3000
BANGALORE	2000	2320	2100	2600
BARAUT	1900	2000	1950	2400
BHOPAL	1500	1700	1600	1800
CHANDIGARH	1437	1687	1562	2500
CHENNAI	2400	2600	2500	3000
DEHRADUN	1700	1950	1800	3000
DELHI	1625	2125	1875	2500
GANGATOK	1200	1400	1300	1700
GUWAHATI	2000	2300	2150	2800
INDORE	1000	2000	1550	2300
JAIPUR	1400	1500	1460	2500
JAMMU	2100	2300	2200	2800
KOLKATA	2500	2750	2625	3500
LASALGAON	1700	1800	1760	2000
LUCKNOW	1800	2300	2050	2800
MUMBAI	1800	2250	2025	3000
NASIK	1750	1850	1810	2050
PATNA	1800	2400	2100	3000
PIMPALGAON	1725	1825	1780	2025
PUNE	2000	2400	2200	3000
RAIPUR	2000	2200	2100	3000
RANCHI	2000	2100	2070	2400
SHIMLA	2400	2600	2500	3000
SRINAGAR	2400	2600	2500	3000
SURAT	1700	1900	1800	2500
TRIVANDRUM	2000	2300	2150	2700

(Source: State Civil Supplies Dept)

Disclaimer

The information contained in this document has been compiled by Agriwatch from sources believed to be reliable, such as NHB, Agmarknet, etc. and directly from traders in mandis. However, users of this data are requested to use the information with due caution and crosscheck with other sources. This document is not, and should not be construed as an offer to sell or buy any commodities. This document may not be reproduced, distributed or published without the express consent of SFAC



