Onion Fundamentals:

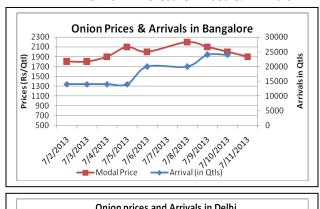
Yesterday onion arrivals have decreased again in Bangalore, Indore and Delhi as seen in below price & arrivals chart.

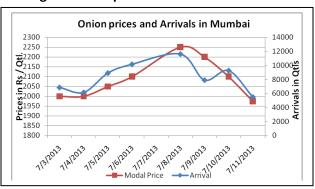
Arrivals in Indore and Bangalore markets are recorded highest and ranging between 20000-24000/Qtl per day. Wholesale prices in Lasalgaon and Pimplagoan have ranging between between Rs. 1500-2000/qtl depending upon the quality of onion.

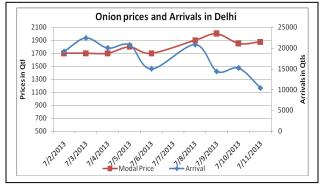
All India, onion arrival in 1st week of July is approximately 22% less compared to previous year total arrival during the same time.

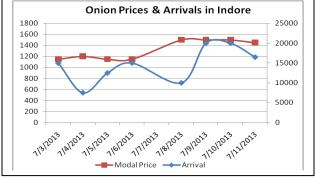
Retail prices in most of the cities have reached near Rs. 25-30/Kg due to lesser arrivals of onion in market and higher prices of other green vegetables.

Onion wholesale Prices & Arrivals in Producing & Consumption Centers









(Source: AGRIWATCH)

Onion Prices & Arrivals in Major Mandis as on 11.7.2013

Mandis	Lasalgaon	Pimpalgaon	Bhavnagar	Mumbai	Indore	Bangalore	Belgaum
Price (Rs/Qtl)	1850-2000	1500-2110	1250-2000	1700-2250	1000-1900	1600-2200	1600-2500
Arrivals (Qtl)	8125	11800	250	5500	16500	24000	3000

Onion Prices & Arrivals in Major Mandis as on 10.7.2013

Official Frieds & Artificials in Integral Medicals as on 101712015							
Mandis	Lasalgaon	Pimpalgaon	Bhavnagar	Mumbai	Indore	Bangalore	Belgaum
Price (Rs/Qtl)	1800-1950	1600-2100	1200-1960	1800-2200	1000-2000	1600-2400	1600-2500
Arrivals (Qtl)	8000	14000	300	9250	20000	24000	3000

(Source: AGRIWATCH)





Market Intelligence System

Daily Onion Report 12 July, 2013

Onion Prices in major markets – Wholesale vs. Retail as on 11th July 2013

Centre	Min. Price	Max. Price	Modal Price	Retail Price
AGRA	1400	1600	1500	2600
BANGALORE	2000	2300	2100	2800
BARAUT	2000	2100	2050	2400
BHUBANESHWAR	2400	2600	2500	3000
CHANDIGARH	1375	1625	1500	2500
CHENNAI	2400	2600	2500	3200
DELHI	1900	2300	2100	2600
GANGATOK	1200	1500	1400	1500
GUWAHATI	2200	2300	2250	2800
HYDERABAD	1200	1700	1500	2000
INDORE	1000	1900	1550	2500
JAIPUR	1300	1400	1360	2400
JAMMU	2400	2700	2500	3000
KOLKATA	2500	2625	2200	2800
LASALGAON	1800	2000	1910	2200
LUCKNOW	1800	2150	2000	2600
MUMBAI	1700	2250	1975	3000
PATNA	1800	2500	2150	3000
PIMPALGAON	1900	2100	2010	2300
PUNE	2200	2600	2400	3000
RANCHI	2300	2500	2400	2800
SHIMLA	2200	2400	2300	3000
SRINAGAR	2300	2500	2400	3000
SURAT	2000	2200	2100	3000

(Source: NHB)

Disclaimer

The information contained in this document has been compiled by Agriwatch from sources believed to be reliable, such as NHB, Agmarknet, etc. and directly from traders in mandis. However, users of this data are requested to use the information with due caution and crosscheck with other sources. This document is not, and should not be construed as an offer to sell or buy any commodities. This document may not be reproduced, distributed or published without the express consent of SFAC



