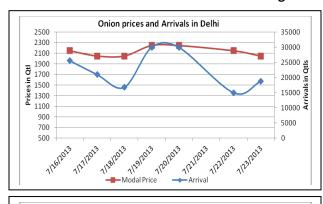
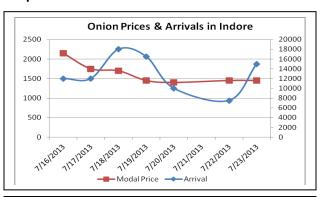
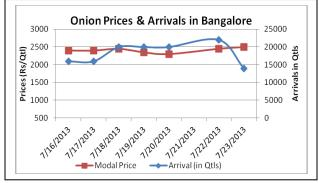
#### **Onion Fundamentals:**

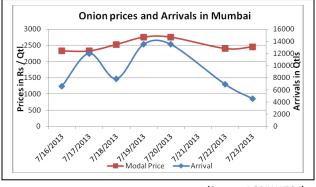
- All India, cumulative arrival of Onion till 3rd week of July is approximately 22% lesser than last year during same time.
- In A.P, onion acreage for kharif season is approximately 27950 ha. So far 5504 hectare of area is sown as compared to previous year 2550 hectare area. The sown area has increased compared to previous year because of timely arrival of monsoon this year.
- In Delhi, onion prices are hovering in the range of Rs 1700 to Rs 2600/ quintal and further prices are expected to be range bounded for next couple of weeks.
- According to trade sources in Maharashtra generally 70% of crop is left in Maharashtra during this time but due to lesser production this year only 30% of crop is left. This is the main reason for rise in prices.

## **Onion wholesale Prices & Arrivals in Producing & Consumption Centers**









(Source: AGRIWATCH)

### Onion Prices & Arrivals in Major Mandis as on 23.07.2013

Mandis	Lasalgaon	Pimpalgaon	Bhavnagar	Mumbai	Indore	Bangalore	Belgaum
Price (Rs/Qtl)	2200-2400	1700-2516	1500-2325	2250-2650	500-2400	2200-2800	-
Arrivals (Qtl)	6000	3400	400	4550	15000	14000	-

Onion Prices & Arrivals in Major Mandis as on 22.07.2013

Mandis	Lasalgaon	Pimpalgaon	Bhavnagar	Mumbai	Indore	Bangalore	Belgaum
Price (Rs/Qtl)	Closed	Closed	Closed	2200-2600	500-2400	2200-2700	Closed
Arrivals (Qtl)	-	-	-	6900	7500	22000	-

(Source: AGRIWATCH)





24 July, 2013

## Onion Prices in major markets - Wholesale vs. Retail as on 23 July 2013

Centre	Min. Price	Max Price	Modal Price	Retail Price
AGRA	1500	1700	1600	3000
AHMEDABAD	2000	2650	2300	3000
AMRITSAR	2200	2600	2400	3000
BANGALORE	2500	2800	2600	3000
BHUBANESHWAR	2700	2900	2800	3300
CHANDIGARH	1700	2100	1900	3000
CHENNAI	2800	3200	3000	3800
DEHRADUN	2425	2632	2550	3500
DELHI	2000	2500	2250	3000
GUWAHATI	2350	2550	2450	3200
INDORE	500	2400	1450	3000
JAIPUR	1800	2000	1905	3500
JAMMU	2500	2700	2600	3500
KOLKATA	2375	2625	2300	3200
LASALGAON	2400	2500	2460	2700
LUCKNOW	2400	3000	2800	3400
MUMBAI	2250	2650	2450	3000
NAGPUR	1625	2475	2050	4000
NASIK	2400	2600	2510	2800
PATNA	2200	2500	2350	3100
PIMPALGAON	2450	2550	2510	2750
PUNE	2300	2500	2400	3000
RAIPUR	2400	2600	2500	3000
RANCHI	2300	2575	2400	3000
SHIMLA	3200	3300	3250	3500
SRINAGAR	2100	2500	2300	3000
SURAT	2000	2200	2100	3500
TRIVANDRUM	2800	3250	3000	3800

(Source: NHB)

## Disclaimer

The information contained in this document has been compiled by Agriwatch from sources believed to be reliable, such as NHB, Agmarknet, etc. and directly from traders in mandis. However, users of this data are requested to use the information with due caution and crosscheck with other sources. This document is not, and should not be construed as an offer to sell or buy any commodities. This document may not be reproduced, distributed or published without the express consent of SFAC





# **Market Intelligence System**

Daily Onion Report 24 July, 2013

