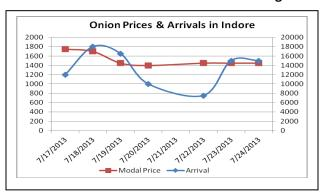
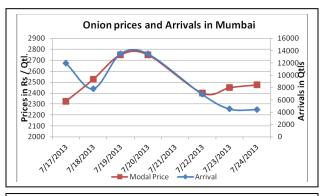
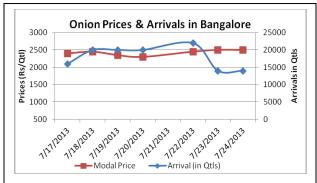
#### **Onion Fundamentals:**

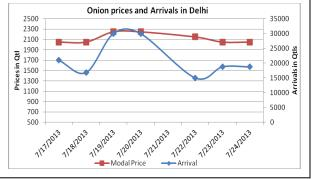
- All India, cumulative arrival of Onion till 3rd week of July is approximately 22% lesser than last year during same time.
- In A.P, onion acreage for kharif season is approximately 27950 ha. So far 5504 hectare of area is sown as compared to previous year 2550 hectare area. The sown area has increased compared to previous year because of timely arrival of monsoon this year.
- In Delhi, onion prices are hovering in the range of Rs 1700 to Rs 2600/ quintal and further prices are expected to be range bounded for next couple of weeks.
- According to trade sources in Maharashtra generally 70% of crop is left in Maharashtra during this time but due to lesser production this year only 30% of crop is left. This is the main reason for rise in prices.

## Onion wholesale Prices & Arrivals in Producing & Consumption Centers









(Source: AGRIWATCH)

### Onion Prices & Arrivals in Major Mandis as on 24.07.2013

Mandis	Lasalgaon	Pimpalgaon	Bhavnagar	Mumbai	Indore	Bangalore	Belgaum
Price (Rs/Qtl)	Closed	2200-2300	1500-2275	2300-2600	500-2400	2200-2800	2400-2800
Arrivals (Qtl)	-	3500	300	4450	15000	14000	2500

Onion Prices & Arrivals in Major Mandis as on 23.07.2013

Mandis	Lasalgaon	Pimpalgaon	Bhavnagar	Mumbai	Indore	Bangalore	Belgaum
Price (Rs/Qtl)	2200-2400	1700-2516	1500-2325	2250-2650	500-2400	2200-2800	-
Arrivals (Qtl)	6000	3400	400	4550	15000	14000	-

(Source: AGRIWATCH)





25 July, 2013

# Onion Prices in major markets - Wholesale vs. Retail as on 24 July 2013

Centre	Min. Price	Max Price	Modal Price	Retail Price
ABOHAR	1240	1500	1370	3000
AGRA	1400	1600	1500	3000
AHMEDABAD	2000	2600	2300	3000
AMRITSAR	2000	2500	2300	3000
BANGALORE	2500	2800	2650	3000
BARAUT	2100	2200	2150	2500
BHUBANESHWAR	2800	3000	2900	3400
CHANDIGARH	1800	2000	1900	2700
CHENNAI	2800	3200	3000	3800
DEHRADUN	2500	2637	2600	4000
DELHI	1500	2600	2050	3800
GANGATOK	1200	1400	1300	1700
GUWAHATI	2300	2500	2400	3200
INDORE	500	2400	1450	3000
JAIPUR	1600	1800	1710	3200
JAMMU	2500	2600	2550	3200
KOLKATA	2375	2625	2300	3200
LASALGAON	2400	2500	2460	2700
LUCKNOW	2200	2700	2600	3000
MUMBAI	2300	2600	2475	4000
NAGPUR	1625	2475	2050	4000
NASIK	2500	2600	2560	2800
PATNA	2200	2500	2350	3100
PIMPALGAON	2300	2500	2460	2700
PUNE	2000	2500	2300	3000
RAIPUR	2500	2600	2540	3200
RANCHI	2400	2600	2475	3000
SHIMLA	3000	3400	3200	3500
SRINAGAR	2200	2600	2400	2800
SURAT	2200	2500	2400	4000
TRIVANDRUM	3000	3300	3150	3800

(Source: NHB)

### Disclaimer

The information contained in this document has been compiled by Agriwatch from sources believed to be reliable, such as NHB, Agmarknet, etc. and directly from traders in mandis. However, users of this data are requested to use the information with due caution and crosscheck with other sources. This document is not, and should not be construed as an offer to sell or buy any commodities. This document may not be reproduced, distributed or published without the express consent of SFAC



