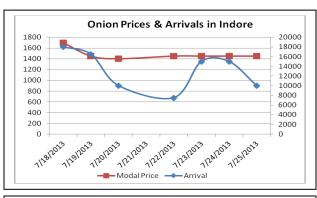
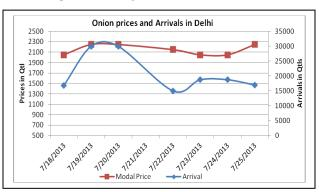
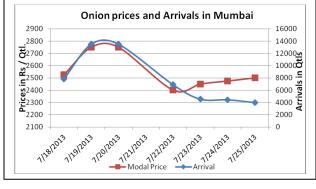
### **Onion Fundamentals:**

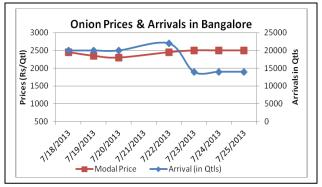
- In Indore, prices have increased by approximately 15% in last one week and modal price is around Rs 1666/ quintal whereas arrivals have fallen down by approximately 3%.
- All India, cumulative arrival of Onion till 3rd week of July is approximately 22% lesser than last year during same time.
- In Delhi, onion prices are hovering in the range of Rs 2000 to Rs 2500/ quintal and further prices are expected to be range bounded for next couple of weeks.
- According to trade sources in Maharashtra generally 70% of crop is left in Maharashtra during this time but due to lesser production this year only 30% of crop is left. This is the main reason for rise in prices.

## Onion wholesale Prices & Arrivals in Producing & Consumption Centers









(Source: AGRIWATCH)

#### Onion Prices & Arrivals in Major Mandis as on 25.07.2013

onion i nece a funciale in major manale as on zone fizza							
Mandis	Lasalgaon	Pimpalgaon	Bhavnagar	Mumbai	Indore	Bangalore	Belgaum
Price (Rs/Qtl)	2250-2350	1950-2100	1500-2100	2350-2650	500-2400	2200-2800	2400-2800
Arrivals (Qtl)	5000	3500	300	4000	10000	14000	2500

Onion Prices & Arrivals in Major Mandis as on 24.07.2013

Mandis	Lasalgaon	Pimpalgaon	Bhavnagar	Mumbai	Indore	Bangalore	Belgaum
Price (Rs/Qtl)	Closed	2200-2300	1500-2275	2300-2600	500-2400	2200-2800	2400-2800
Arrivals (Qtl)	-	3500	300	4450	15000	14000	2500

(Source: AGRIWATCH)





26 July, 2013

# Onion Prices in major markets - Wholesale vs. Retail as on 25 July 2013

0			M. 4.10 (	D. 1. 1. 1. 1. 1. 1. 1. 1. 1. 1. 1. 1. 1.
Centre	Min. Price	Max Price	Modal Price	Retail Price
AGRA	1400	1600	1500	3000
AHMEDABAD	2000	2600	2300	3000
AMRITSAR	2100	2400	2300	3000
BANGALORE	2100	2500	2200	3000
BARAUT	2200	2300	2250	2600
BHUBANESHWAR	2700	2900	2800	3200
CHANDIGARH	1750	2250	2000	3000
CHENNAI	3000	3200	3100	3800
DELHI	2375	2700	2537	3200
GANGATOK	1200	1400	1300	1700
GUWAHATI	2400	2600	2500	3200
HYDERABAD	1400	2400	2000	2800
INDORE	500	2400	1450	3000
JAIPUR	1700	1900	1805	3400
JAMMU	2500	2600	2550	3200
KOLKATA	2500	2600	2550	3200
MUMBAI	23500	26500	25000	40000
PATNA	2200	2500	2350	3200
RAIPUR	2500	2600	2545	3400
RANCHI	2350	2600	2400	3000
SHIMLA	3100	3300	3200	3500
SRINAGAR	2200	2600	2400	3000
				(6

(Source: NHB)

## Disclaimer

The information contained in this document has been compiled by Agriwatch from sources believed to be reliable, such as NHB, Agmarknet, etc. and directly from traders in mandis. However, users of this data are requested to use the information with due caution and crosscheck with other sources. This document is not, and should not be construed as an offer to sell or buy any commodities. This document may not be reproduced, distributed or published without the express consent of SFAC



