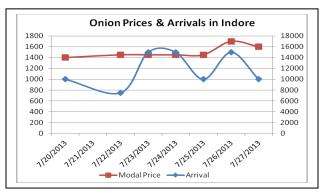
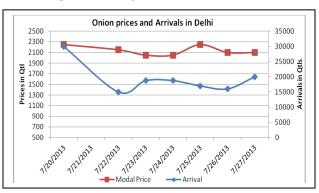
29 July, 2013

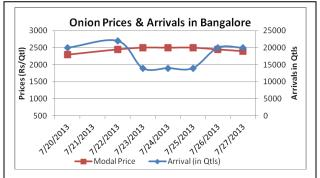
Onion Fundamentals:

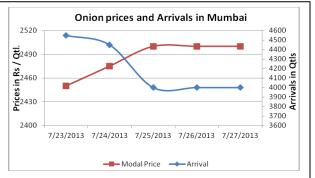
- In Lasalgaon (Maharashtra), prices of onion have fallen down due to fear in traders that central government may impose ban on export of onion.
- In Indore, prices have increased by approximately 15% in last one week and modal price is around Rs 1666/ quintal whereas arrivals have fallen down by approximately 3%.
- In Belgaum (Karnataka), onion is arriving in market from local region (Basant Bagewadi) and Maharashtra which are contributing approximately 15% and 85% respectively to the total arrival.
- According to trade sources in Maharashtra generally 70% of crop is left in Maharashtra during this time but due to lesser production this year only 30% of crop is left. This is the main reason for rise in prices.

Onion wholesale Prices & Arrivals in Producing & Consumption Centers









(Source: AGRIWATCH)

Onion Prices & Arrivals in Major Mandis as on 27.07.2013

Officit Frices & Arrivals III Major Mandis as on 27.07.2015							
Mandis	Lasalgaon	Pimpalgaon	Bhavnagar	Mumbai	Indore	Bangalore	Belgaum
Price (Rs/Qtl)	Closed	Closed	1600-2300	-	1000-2400	2200-2600	2400-2700
Arrivals (Qtl)	-	-	250	-	10000	20000	2500

Onion Prices & Arrivals in Major Mandis as on 26.07.2013

Mandis	Lasalgaon	Pimpalgaon	Bhavnagar	Mumbai	Indore	Bangalore	Belgaum
Price (Rs/Qtl)	2250-2350	2000-2200	1500-2300	-	1000-2400	2200-2700	2400-2800
Arrivals (Qtl)	7500	10000	150	-	15000	20000	2500

(Source: AGRIWATCH)





29 July, 2013

Onion Prices in major markets - Wholesale vs. Retail as on 27 July 2013

Centre	Min. Price	Max Price	Modal Price	Retail Price
AGRA	1200	1400	1300	3000
AHMEDABAD	2300	2550	2425	3000
AMRITSAR	2200	2700	2500	3500
BANGALORE	2500	2875	2650	3000
CHANDIGARH	2000	2250	2125	3000
CHENNAI	3000	3400	3200	4000
DEHRADUN	2500	2670	2600	4000
DELHI	2000	2500	2475	3000
GANGATOK	1200	1400	1300	1600
GUWAHATI	2400	2600	2500	3200
INDORE	1000	2400	1700	3200
JAIPUR	1800	2000	1910	3500
JAMMU	2500	2600	2550	3000
KOLKATA	2500	2750	2625	3600
LASALGAON	2450	2550	2510	2750
LUCKNOW	2400	2700	2550	3000
NASIK	2500	2600	2560	2800
PATNA	2200	2500	2350	3200
PIMPALGAON	2475	2575	2530	2800
RAIPUR	2500	2600	2535	3400
RANCHI	2300	2575	2500	3000
SHIMLA	3000	3400	3200	3400
SRINAGAR	2450	2600	2500	3000
SURAT	2200	2500	2350	4000

(Source: NHB)

Disclaimer

The information contained in this document has been compiled by Agriwatch from sources believed to be reliable, such as NHB, Agmarknet, etc. and directly from traders in mandis. However, users of this data are requested to use the information with due caution and crosscheck with other sources. This document is not, and should not be construed as an offer to sell or buy any commodities. This document may not be reproduced, distributed or published without the express consent of SFAC



