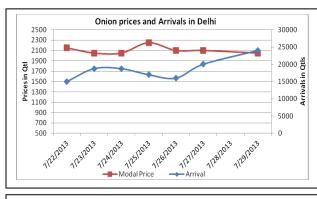
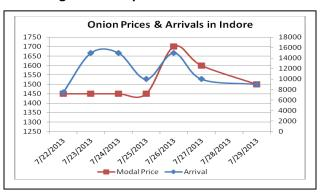
30 July, 2013

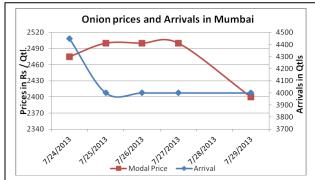
#### **Onion Fundamentals:**

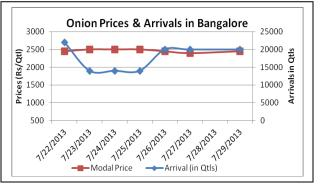
- In Indore, prices have fallen by 9% compared to previous week whereas arrivals have fallen by 16% as stockiest are releasing less crop to fetch maximum prices in future.
- All India, cumulative arrival of Onion till 4th week of July is approximately 28 % lesser than last year during same time.
- In Belgaum (Karnataka), onion is arriving in market from local region (Basant Bagewadi) and Maharashtra which are contributing approximately 15% and 85% respectively to the total arrival.
- In Lasalgaon (Maharashtra), prices of onion have fallen down due to fear in traders that central government may impose ban on export of onion.

### Onion wholesale Prices & Arrivals in Producing & Consumption Centers









(Source: AGRIWATCH)

#### Onion Prices & Arrivals in Major Mandis as on 29.07.2013

Mandis	Lasalgaon	Pimpalgaon	Bhavnagar	Mumbai	Indore	Bangalore	Belgaum
Price (Rs/Qtl)	2350-2400	2200-2400	1500-2300	2400	500-2500	2200-2700	2400-2700
Arrivals (Qtl)	8750	10000	200	4000	9000	20000	2500

#### Onion Prices & Arrivals in Major Mandis as on 27.07.2013

Mandis	Lasalgaon	Pimpalgaon	Bhavnagar	Mumbai	Indore	Bangalore	Belgaum
Price (Rs/Qtl)	Closed	Closed	1600-2300	-	1000-2400	2200-2600	2400-2700
Arrivals (Qtl)	-	-	250	-	10000	20000	2500

(Source: AGRIWATCH)





# Onion Prices in major markets - Wholesale vs. Retail as on 29 July 2013

Centre	Min. Price	Max Price	Modal Price	Retail Price
AGRA	1200	1400	1300	3000
AMRITSAR	2000	2400	2200	3000
BANGALORE	2300	2700	2400	3000
BARAUT	2500	2600	2550	3000
BHOPAL	2200	2600	2400	2800
CHENNAI	2800	3200	3000	3800
DEHRADUN	2550	2650	2600	3500
DELHI	2250	2700	2475	3800
GUWAHATI	2350	2550	2450	3200
HYDERABAD	1500	2400	2000	2800
INDORE	500	2500	1500	3200
JAIPUR	1600	1700	1660	3000
JAMMU	2500	2700	2600	3200
KOLKATA	2500	2500	2500	3400
LASALGAON	2300	2500	2460	2700
LUCKNOW	2350	2600	2500	3000
NASIK	2500	2600	2560	2800
PATNA	2200	2600	2400	3200
PIMPALGAON	2350	2550	2410	2750
PUNE	2400	2600	2500	3000
RAIPUR	2500	2600	2545	3400
RANCHI	2200	2500	2300	3000
SHIMLA	3400	3600	3500	4000
SRINAGAR	2400	2700	2500	3000
TRIVANDRUM	2700	3200	3000	3700

(Source: NHB)

## Disclaimer

The information contained in this document has been compiled by Agriwatch from sources believed to be reliable, such as NHB, Agmarknet, etc. and directly from traders in mandis. However, users of this data are requested to use the information with due caution and crosscheck with other sources. This document is not, and should not be construed as an offer to sell or buy any commodities. This document may not be reproduced, distributed or published without the express consent of SFAC



