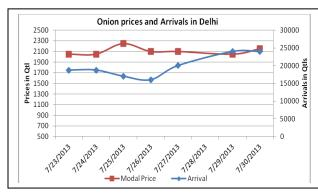
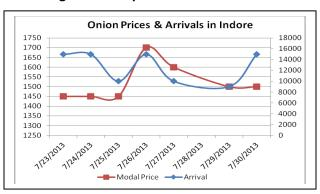
31 July, 2013

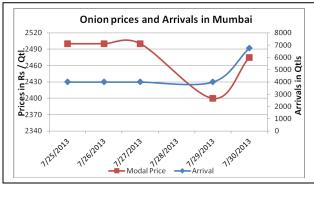
Onion Fundamentals:

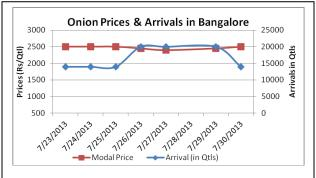
- All India, cumulative arrival of Onion till 4th week of July is approximately 28 % lesser than last year during same time.
- In Indore, prices have fallen by 9% compared to previous week whereas arrivals have fallen by 16% as stockiest are releasing less crop to fetch maximum prices in future.
- In Belgaum (Karnataka), onion is arriving in market from local region (Basant Bagewadi) and Maharashtra which are contributing approximately 15% and 85% respectively to the total arrival.
- In Bangalore, prices are hovering in the range of Rs 2200 to Rs 2800/ quintal from last few days irrespective of the arrivals.

Onion wholesale Prices & Arrivals in Producing & Consumption Centers









(Source: AGRIWATCH)

Onion Prices & Arrivals in Major Mandis as on 30.07.2013

Official faces & Arrivals in Major Manais as on 30.07.2015							
Mandis	Lasalgaon	Pimpalgaon	Bhavnagar	Mumbai	Indore	Bangalore	Belgaum
Price (Rs/Qtl)	2350-2475	2350-2450	1700-2200	2300-2650	500-2500	2200-2800	Closed
Arrivals (Qtl)	9375	10000	200	6750	15000	14000	-

Onion Prices & Arrivals in Major Mandis as on 29.07.2013

Mandis	Lasalgaon	Pimpalgaon	Bhavnagar	Mumbai	Indore	Bangalore	Belgaum
Price (Rs/Qtl)	2350-2400	2200-2400	1500-2300	2400	500-2500	2200-2700	2400-2700
Arrivals (Qtl)	8750	10000	200	4000	9000	20000	2500

(Source: AGRIWATCH)





Market Intelligence System

Daily Onion Report

31 July, 2013

Onion Prices in major markets - Wholesale vs. Retail as on 30 July 2013

Centre	Min. Price	Max Price	Modal Price	Retail Price
AGRA	1400	1600	1500	3000
AHMEDABAD	2000	2500	2250	2800
AMRITSAR	2100	2500	2300	3000
BANGALORE	2400	2700	2500	3300
CHANDIGARH	1400	1600	1500	2500
CHENNAI	2800	3200	3000	3800
DELHI	1600	2700	2150	3800
GANGATOK	1400	1600	1500	1800
INDORE	500	2500	1500	3200
JAIPUR	1550	1650	1605	2900
JAMMU	2800	2900	2850	3500
KOLKATA	2875	3125	3000	3400
LASALGAON	2350	2450	2410	2650
MUMBAI	2300	2650	2475	3000
NASIK	2300	2400	2360	2600
PATNA	2400	2800	2600	3400
PIMPALGAON	2400	2500	2460	2700
PUNE	2500	2700	2600	3000
RAIPUR	2500	2600	2550	3400
RANCHI	2300	2600	2470	3000
SHIMLA	3200	3400	3300	4000
SRINAGAR	2500	2700	2600	3000

(Source: NHB)

Disclaimer

The information contained in this document has been compiled by Agriwatch from sources believed to be reliable, such as NHB, Agmarknet, etc. and directly from traders in mandis. However, users of this data are requested to use the information with due caution and crosscheck with other sources. This document is not, and should not be construed as an offer to sell or buy any commodities. This document may not be reproduced, distributed or published without the express consent of SFAC



