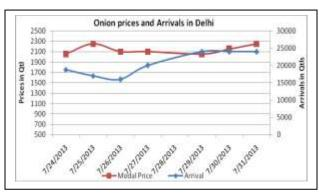
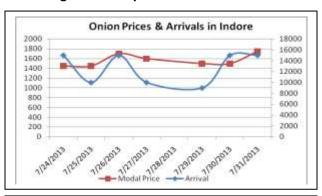
1 August, 2013

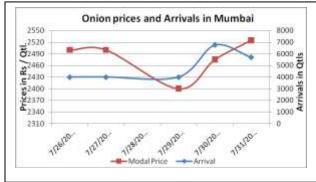
Onion Fundamentals:

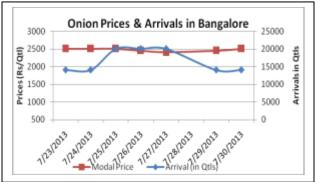
- All India, cumulative arrival of Onion till 4th week of July is approximately 28 % lesser than last year during same time.
- In A.P, onion acreage for kharif season is approximately 27,950 ha. So far 10,061 hectares of area is sown as compared to previous year's 6,085 hectare area. The sown area has increased compared to previous year because of timely arrival of monsoon this year.
- Traders from Lasalgaon are expecting that prices may come down below Rs 2000/quintal after Ramzaan festival as during the festival period, demand is high.
- Fresh early Kharif crop of onion is expected to start from August end from AP, Karnataka and later on from Maharashtra and Gujarat which will provide a cap to the prices.

Onion wholesale Prices & Arrivals in Producing & Consumption Centers









(Source: AGRIWATCH)

Onion Prices & Arrivals in Major Mandis as on 31.07.2013

Mandis	Lasalgaon	Pimpalgaon	Bhavnagar	Mumbai	Indore	Bangalore	Belgaum
Price (Rs/Qtl)	1500-2524	2350-2450	1700-2200	2350-2700	1000-2500	2200-2800	2500-2900
Arrivals (Qtl)	6775	6250	175	5700	15000	14000	2500

Onion Prices & Arrivals in Major Mandis as on 30.07.2013

Mandis	Lasalgaon	Pimpalgaon	Bhavnagar	Mumbai	Indore	Bangalore	Belgaum
Price (Rs/Qtl)	2350-2475	2350-2450	1700-2200	2300-2650	500-2500	2200-2800	Closed
Arrivals (Qtl)	9375	10000	200	6750	15000	14000	-

(Source: AGRIWATCH)







Onion Prices in major markets - Wholesale vs. Retail as on 31 July 2013

Centre	Min. Price	Max Price	Modal Price	Retail Price
AGRA	1800	2000	1900	3200
AMRITSAR	2000	2400	2300	3000
BANGALORE	2400	2700	2500	3300
BARAUT	2200	2300	2250	2600
BHUBANESHWAR	2900	3000	2950	3200
CHENNAI	2800	3200	3000	3800
DEHRADUN	2515	2730	2570	3500
DELHI	2200	2700	2450	3500
GANGATOK	1400	1600	1500	1800
GUWAHATI	2300	2500	2400	3500
INDORE	1000	2500	1750	3500
JAIPUR	1600	1800	1710	3200
JAMMU	2700	2900	2800	3400
KOLKATA	2750	3250	3000	4000
LASALGAON	2300	2400	2360	2600
LUCKNOW	2400	2600	2500	2900
MUMBAI	2350	2700	2525	3000
NASIK	2350	2450	2410	2650
PATNA	2400	2800	2600	3400
PIMPALGAON	2350	2450	2410	2650
PUNE	2600	2800	2700	3200
RANCHI	2300	2570	2450	3000
SRINAGAR	2500	2900	2800	3200
SURAT	2000	2500	2300	3500

(Source: NHB)

Disclaimer

The information contained in this document has been compiled by Agriwatch from sources believed to be reliable, such as NHB, Agmarknet, etc. and directly from traders in mandis. However, users of this data are requested to use the information with due caution and crosscheck with other sources. This document is not, and should not be construed as an offer to sell or buy any commodities. This document may not be reproduced, distributed or published without the express consent of SFAC



