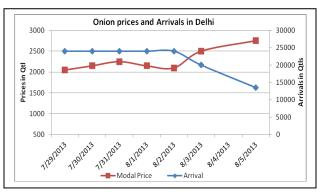
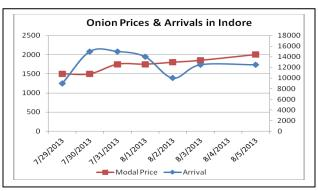
6 August, 2013

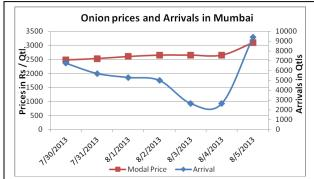
#### **Onion Fundamentals:**

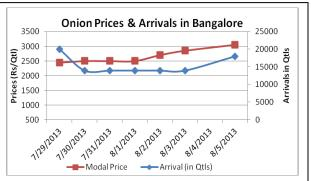
- All India, cumulative arrival of Onion in the month of July is approximately 20 % less than last year during same time.
- In Karnataka, fresh early Kharif crop of onion is expected to start from August end and traders are expecting a loss of 20-25% in yield due to heavy rains. Actual estimate can be made when arrivals start.
- In A.P, onion acreage for kharif season is approximately 27,950 ha. So far 13,110 hectares of area is sown as compared to previous year's 9,912 hectare area. The sown area has increased compared to previous year because of timely arrival of monsoon this year.
- In Bangalore onion is arriving in market from local region and Maharashtra region which are contributing approximately 30% and 70% respectively.

### Onion wholesale Prices & Arrivals in Producing & Consumption Centers









(Source: AGRIWATCH)

## Onion Prices & Arrivals in Major Mandis as on 5.08.2013

Mandis	Lasalgaon	Pimpalgaon	Bhavnagar	Mumbai	Indore	Bangalore	Belgaum
Price (Rs/Qtl)	3000-3100	2800-2950	1500-3075	2900-3300	1000-3000	2500-3600	2500-2900
Arrivals (Qtl)	8750	10000	350	9400	12500	18000	2500

#### Onion Prices & Arrivals in Major Mandis as on 3.08.2013

Mandis	Lasalgaon	Pimpalgaon	Bhavnagar	Mumbai	Indore	Bangalore	Belgaum
Price (Rs/Qtl)	Closed	Closed	1600-2350	-	1000-2700	2500-3200	2600-3200
Arrivals (Qtl)	Closed	Closed	150	-	12500	14000	2500

(Source: AGRIWATCH)





# **Market Intelligence System**

# **Daily Onion Report**

6 August, 2013

Onion Prices in major markets – Wholesale vs. Retail as on 5 August 2013

Centre	Min. Price	Max Price	Modal Price	Retail Price
Centre	Willia Trice	Maximee	Woddiffice	netali i rice
ABOHAR	1200	1500	1350	3500
AGRA	1400	1600	1500	3200
BANGALORE	2200	2700	2300	3500
CHANDIGARH	2000	2500	2250	2500
CHENNAI	3400	3600	3500	4400
DELHI	2750	3250	3000	4000
GUWAHATI	2800	3200	3000	4000
INDORE	1000	3000	2000	3500
JAIPUR	1800	2000	1905	3500
JAMMU	2800	3000	2900	3500
KOLKATA	3000	3250	3125	3600
LASALGAON	2000	2100	2060	2300
LUCKNOW	2600	3200	3000	3500
MUMBAI	2900	3300	3100	4000
NASIK	2000	2200	2110	2400
PATNA	2600	3200	2900	3800
PIMPALGAON	2050	2150	2110	2350
PUNE	3000	3300	3200	4000
SHIMLA	3600	3800	3700	4000
SRINAGAR	2800	3000	2900	3200

(Source: NHB)

#### Disclaimer

The information contained in this document has been compiled by Agriwatch from sources believed to be reliable, such as NHB, Agmarknet, etc. and directly from traders in mandis. However, users of this data are requested to use the information with due caution and crosscheck with other sources. This document is not, and should not be construed as an offer to sell or buy any commodities. This document may not be reproduced, distributed or published without the express consent of SFAC



