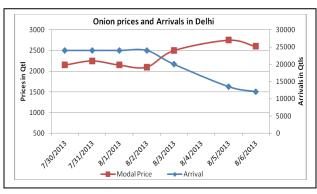
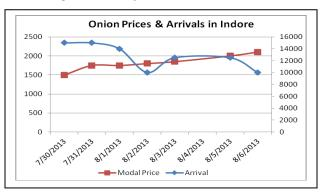
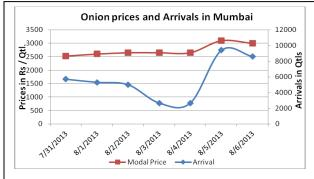
#### **Onion Fundamentals:**

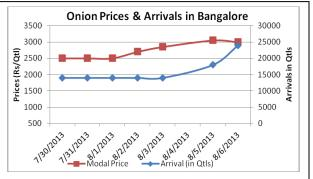
- All India, cumulative arrival of Onion in the month of July is approximately 20 % less than last year during same time.
- In Karnataka, fresh early Kharif crop of onion is expected to start from August end and traders are expecting a loss of 20-25% in yield due to heavy rains. Actual estimate can be made when arrivals start.
- In A.P, onion acreage for kharif season is approximately 27,950 ha. So far 13,110 hectares of area is sown as compared to previous year's 9,912 hectare area. The sown area has increased compared to previous year because of timely arrival of monsoon this year.
- In Bangalore onion is arriving in market from local region and Maharashtra region which are contributing approximately 30% and 70% respectively.

## Onion wholesale Prices & Arrivals in Producing & Consumption Centers









(Source: AGRIWATCH)

## Onion Prices & Arrivals in Major Mandis as on 6.08.2013

Mandis	Lasalgaon	Pimpalgaon	Bhavnagar	Mumbai	Indore	Bangalore	Belgaum
Price (Rs/Qtl)	Closed	Closed	1500-3080	2700-3200	1000-3200	2600-3400	Closed
Arrivals (Qtl)	Closed	Closed	200	8600	10000	24000	Closed

### Onion Prices & Arrivals in Major Mandis as on 5.08.2013

Mandis	Lasalgaon	Pimpalgaon	Bhavnagar	Mumbai	Indore	Bangalore	Belgaum
Price (Rs/Qtl)	3000-3100	2800-2950	1500-3075	2900-3300	1000-3000	2500-3600	2500-2900
Arrivals (QtI)	8750	10000	350	9400	12500	18000	2500

(Source: AGRIWATCH)





7 August, 2013

# Onion Prices in major markets – Wholesale vs. Retail as on 6 August 2013

Centre	Min. Price	Max Price	Modal Price	Retail Price
AGRA	1600	1800	1700	3200
BANGALORE	2400	3000	2800	3800
BARAUT	2400	2500	2450	2900
BHUBANESHWAR	3200	3400	3300	3800
CHANDIGARH	2125	2375	2250	2500
CHENNAI	3400	3600	3500	4400
DEHRADUN	2700	3200	3000	4000
DELHI	2750	3250	3000	4000
GUWAHATI	2800	3200	3000	4000
HYDERABAD	1500	2500	2000	3000
INDORE	1000	3200	2100	3800
JAIPUR	1600	1800	1710	3200
JAMMU	3000	3200	3100	4000
KOLKATA	3250	3500	3375	4300
LASALGAON	1800	2000	1910	2200
LUCKNOW	2950	3400	3150	4000
MUMBAI	2700	3200	3000	4000
NASIK	1900	2100	2010	2300
PATNA	2800	3300	3050	3800
PIMPALGAON	1950	2050	2010	2250
PUNE	3000	3400	3200	4000
RANCHI	2800	3070	2950	3500
SHIMLA	3400	3600	3500	4000
SRINAGAR	2900	3200	3000	3500

(Source: NHB)

### Disclaimer

The information contained in this document has been compiled by Agriwatch from sources believed to be reliable, such as NHB, Agmarknet, etc. and directly from traders in mandis. However, users of this data are requested to use the information with due caution and crosscheck with other sources. This document is not, and should not be construed as an offer to sell or buy any commodities. This document may not be reproduced, distributed or published without the express consent of SFAC



