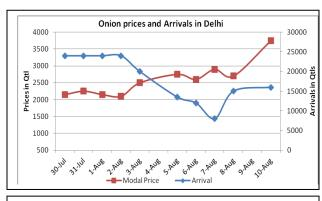
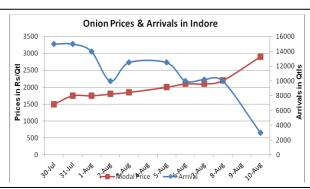
12 August, 2013

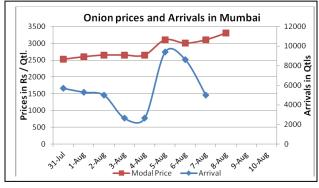
Onion Fundamentals:

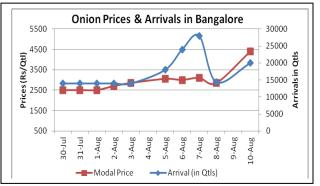
- Firm sentiment reported in Onion market due to increase demand and lower supply in the domestic market.
- New crop arrivals may come to the market third week of August in coming days.
- Onion stocks in 2013 are less by only 7% over the previous year. Arrivals of onion in July current year are smaller than the same period of the previous year.
- Onion arrivals are also less in Delhi due to incessant rains and mandi holidays in Lasalgaon and Pimplagaon. However in delhi, onion are coming from Haryana, MP and Rajasthan also. Because of this, wholesale onion prices in delhi are lower than Nasik mandis.
- In Karnataka, fresh early Kharif crop of onion is expected to start from August end and traders are expecting a loss of 20-25% in yield due to heavy rains. Actual estimate can be made when arrivals start.

Onion wholesale Prices & Arrivals in Producing & Consumption Centers









(Source: AGRIWATCH)

Onion Prices & Arrivals in Major Mandis as on 10.08.2013

Mandis	Lasalgaon	Pimpalgaon	Bhavnagar	Mumbai	Indore	Bangalore	Belgaum
Price (Rs/Qtl)	Closed	Closed	-	-	1500-4300	4000-4800	-
Arrivals (QtI)	Closed	Closed	-	-	3000	20000	-

Onion Prices & Arrivals in Major Mandis as on 8.08.2013

Mandis	Lasalgaon	Pimpalgaon	Bhavnagar	Mumbai	Indore	Bangalore	Belgaum
Price (Rs/Qtl)	1900-3680	3000-3100	1700-2750	3200-3400	1000-3400	2500-3200	2600-3200
Arrivals (Qtl)	3600	4200	400	0	10000	14400	2500





Market Intelligence System

Daily Onion Report

12 August, 2013 (Source: AGRIWATCH)

Onion Prices in major markets – Wholesale vs. Retail as on 10 August 2013

Centre	Min. Price	Max. Price	Modal Price	Retail Price
BANGALORE	3000	4000	3500	4600
BHOPAL	2600	3000	2800	3500
BHUBANESHWAR	3800	4000	3900	4300
CHANDIGARH	2400	2800	2500	3500
CHENNAI	3600	4000	3800	5000
DELHI	3000	4500	3187	4500
GUWAHATI	3300	3500	3400	4500
INDORE	1500	4300	2550	3800
JAIPUR	2500	3000	2755	5000
JAMMU	3200	3500	3400	4200
KOLKATA				
LASALGAON	3000	3200	3110	3400
LUCKNOW	300	3200	3100	4000
MUMBAI				
NASIK	3100	3300	3210	3500
PATNA	3000	3500	3250	4000
PIMPALGAON	3150	3250	3210	3450
RANCHI	2800	3100	2900	3500
SHIMLA	3300	3600	3450	4000
SRINAGAR	2800	3000	2900	3300

(Source: State Civil Supplies Dept)

Disclaimer

The information contained in this document has been compiled by Agriwatch from sources believed to be reliable, such as NHB, Agmarknet, etc. and directly from traders in mandis. However, users of this data are requested to use the information with due caution and crosscheck with other sources. This document is not, and should not be construed as an offer to sell or buy any commodities. This document may not be reproduced, distributed or published without the express consent of SFAC



