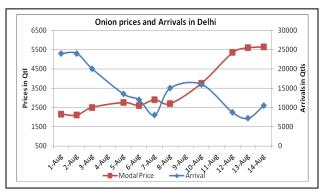
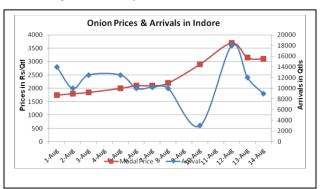
16 August, 2013

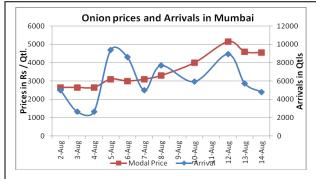
Onion Fundamentals:

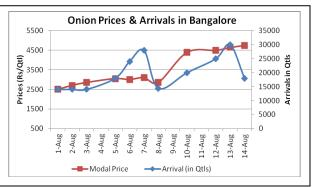
- In Bangalore, arrivals have increased by approximately 37% in last one week as local crop has started arriving in market which is contributing 30-35% to the total arrivals. At present, onion arrivals in Bangalore mandi is ranging between 20000-30000 quintals per day.
- At Present, Bangalore, Kurnool and Indore mandi have become important to track as they are reporting higher arrivals compared to different mandis of Nashik.
- According to trade sources, usually 40%-50% of total stock is left during this time but this year it is only 25-30% of total stocked onion.
- According to trade sources, prices of onion are expected to decline after one week as arrival of fresh crop
 from Karnataka will pick up pace which is major supplier to Andhra Pradesh, Karnataka and Tamil Nadu.
- ASSOCHAM have urged Government to start importing onion rather considering export ban.

Onion wholesale Prices & Arrivals in Producing & Consumption Centers









(Source: AGRIWATCH)

Onion Prices & Arrivals in Major Mandis as on 14.08.2013

Mandis	Lasalgaon	Pimpalgaon	Bhavnagar	Kurnool	Indore	Bangalore	Belgaum
Price (Rs/Qtl)	4400-4670	4000-4800	2000-4250	3300-4600	1600-4600	4500-5000	4500-5100
Arrivals (QtI)	4250	7500	1500	1500	9000	18000	3000

Onion Prices & Arrivals in Major Mandis as on 13.08.2013

Mandis	Lasalgaon	Pimpalgaon	Bhavnagar	Kurnool	Indore	Bangalore	Belgaum
Price (Rs/Qtl)	4000-4300	2800-4400	1800-3400	3300-4700	1800-4500	4500-4800	Closed
Arrivals (Qtl)	5000	11000	300	5000	12000	30000	-

(Source: AGRIWATCH)





Onion Prices in major markets – Wholesale vs. Retail as on 14 August 2013

Centre	Min Price	Max Price	Modal Price	Retail Price
ABOHAR	3000	3500	3250	6000
AHMEDABAD	3500	5000	4250	5300
AMRITSAR	3500	4100	3700	6000
BANGALORE	3200	4200	3400	4800
BARAUT	3200	3300	3250	3700
BHOPAL	3500	4500	4000	5000
CHANDIGARH	4500	5000	4750	6000
CHENNAI	5000	5600	5200	6600
DEHRADUN	5000	5350	5200	6000
DELHI	4250	5000	4625	6000
INDORE	1600	4600	3100	5500
GANGATOK	2500	3000	2900	3400
GUWAHATI	3500	3800	3700	5000
HYDERABAD	3000	4000	3500	4500
JAIPUR	3200	3500	3360	6000
KOLKATA	5250	5750	5500	7000
LASALGAON	4200	4400	4310	4600
LUCKNOW	3000	3500	3250	4200
MUMBAI	4100	5000	4550	7000
NASIK	4000	4400	4210	4600
PATNA	4500	4800	4650	6000
PIMPALGAON	4550	4650	4610	4850
PUNE	4400	4800	4600	5000
RAIPUR	4200	4700	4500	5500
RANCHI	3800	4600	4300	5000
SHIMLA	4800	5400	5100	6000
SURAT	4000	4500	4300	6000
TRIVENDRUM	4600	4800	4700	5400

(Source: State Civil Supplies Dept)

Disclaimer

The information contained in this document has been compiled by Agriwatch from sources believed to be reliable, such as NHB, Agmarknet, etc. and directly from traders in mandis. However, users of this data are requested to use the information with due caution and crosscheck with other sources. This document is not, and should not be construed as an offer to sell or buy any commodities. This document may not be reproduced, distributed or published without the express consent of SFAC



