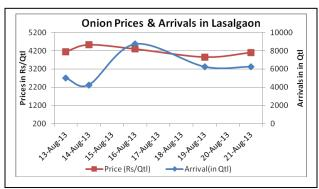
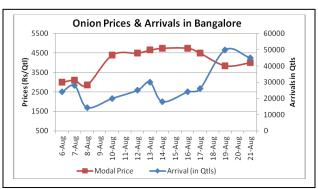
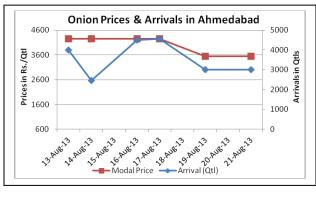
Onion Fundamentals:

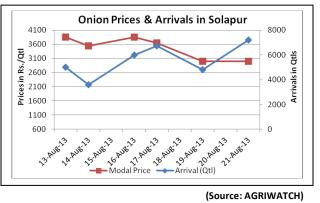
- Government has imposed the minimum export prices (MEP) of onion to \$650 ton per metric ton FOB, so that rising prices in domestic market may come down.
- Maximum arrivals nearly 30000-40000 quintals are coming in Bangalore market as fresh crop from 'Chitradurga' district is arriving in market.
- In Lasalgaon and Pimpalgaon market prices of onion have fallen by Rs 500 to Rs 600/ quintal in last two days. Modal prices are hovering in around Rs 3850/ quintal and 3600/ quintal respectively.
- Retails prices in Delhi have also come down to Rs. 50/kg which has reached to Rs. 60/Kg few days back.

Onion wholesale Prices & Arrivals in Producing & Consumption Centers









(Source: AGRIWATCH)

Onion Prices & Arrivals in Major Mandis as on 21.08.2013

Mandis	Lasalgaon	Pimpalgaon	Bhavnagar	Mumbai	Indore	Bangalore	Belgaum
Price (Rs/Qtl)	4000-4200	2700-4440	-	3500-4200	Closed	3500-4500	4000-4700
Arrivals (Qtl)	6250	4625	-	2300	Closed	45000	3000

Onion Prices & Arrivals in Major Mandis as on 19.08.2013

Mandis	Lasalgaon	Pimpalgaon	Bhavnagar	Mumbai	Indore	Bangalore	Belgaum
Price (Rs/Qtl)	3700-4000	3500-3700	-	3400-4000	1500-3500	3500-4200	4000-4600
Arrivals (Qtl)	6250	12500	-	6700	15000	50000	2500

(Source: AGRIWATCH)





Market Intelligence System

Daily Onion Report

22 August, 2013

Onion Prices in major markets – Wholesale vs. Retail as on 21 August 2013

Centre	Min. Price	Max. Price	Modal Price	Retail Price
BANGALORE	2600	3500	2800	4500
BARAUT	4200	4300	4250	4800
BHUBANESHWAR	4400	4600	4500	4900
CHANDIGARH	3000	3500	3250	6000
CHENNAI	5000	5600	5300	6600
DELHI	3150	4000	3575	5000
GANGATOK	4000	4500	4400	5400
GUWAHATI	4400	4800	4600	6000
HYDERABAD	3000	4000	3400	5000
INDORE	-	-	-	-
JAIPUR	3200	3400	3310	5800
JAMMU	4000	4500	4200	5500
KOLKATA	4500	5250	5000	6000
LASALGAON	3400	4400	3950	4600
LUCKNOW	3500	4000	3750	5000
MUMBAI	3500	4200	3850	5000
NASIK	3600	4600	4150	4800
PATNA	4000	4300	4150	5500
PIMPALGAON	3500	4500	4020	4700
PUNE	4000	4800	4500	5300
RANCHI	4700	5400	4900	6000
SHIMLA	6500	6800	6600	8000
SRINAGAR	4600	5000	4800	5500
SURAT	4500	5000	4800	6000

(Source: State Civil Supplies Dept)

Disclaimer

The information contained in this document has been compiled by Agriwatch from sources believed to be reliable, such as NHB, Agmarknet, etc. and directly from traders in mandis. However, users of this data are requested to use the information with due caution and crosscheck with other sources. This document is not, and should not be construed as an offer to sell or buy any commodities. This document may not be reproduced, distributed or published without the express consent of SFAC



