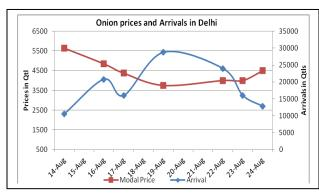
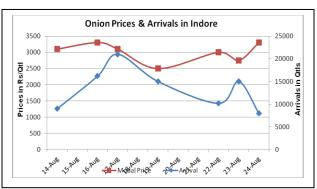
26 August, 2013

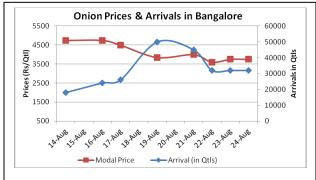
Onion Fundamentals:

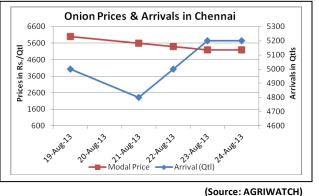
- In Delhi, retail prices are around Rs 5500/ quintal whereas wholesale modal prices are hovering around Rs 4500/ quintal. The prices have increased in wholesale market because of lower arrivals in market.
- Across the country, maximum arrivals are arriving in Bangalore. This is due to fresh crop arriving in market from 'Chitradurga' district which is contributing approximately 50-60% to the total fresh arrival.
- In Lasalgaon and Pimpalgaon, prices of onion have increased to Rs 4150/ quintal each respectively. This is mainly due to lower arrivals in market as traders and farmers are stocking the onion in expectation of higher prices ahead.
- In Indore, arrivals have fallen as farmers are not bringing their stocked crop in market as of heavy rains from last two days.
- According to news sources, National Agricultural Cooperative Marketing Federation (NAFED) have floated tender to import onion.

Onion wholesale Prices & Arrivals in Producing & Consumption Centers









(Source: AGRIWATCH)

Onion Prices & Arrivals in Major Mandis as on 24.08.2013

Mandis	Lasalgaon	Pimpalgaon	Bhavnagar	Mumbai	Indore	Bangalore	Belgaum
Price (Rs/Qtl)	Closed	Closed	-	-	2000-4600	3500-4000	3600-4500
Arrivals (QtI)	Closed	Closed	-	-	8000	32000	2640

Onion Prices & Arrivals in Major Mandis as on 23.08.2013

Mandis	Lasalgaon	Pimpalgaon	Bhavnagar	Mumbai	Indore	Bangalore	Belgaum
Price (Rs/Qtl)	4100-4150	3200-4465	-	3700-4400	1500-4000	3000-4200	4000-4700
Arrivals (Qtl)	6250	4000	-	3640	15000	32000	3000

(Source: AGRIWATCH)





Onion Prices in major markets - Wholesale vs. Retail as on 24 August 2013

Centre	Min. Price	Max Price	Modal Price	Retail Price
AHMEDABAD	3000	4250	3625	4500
BANGALORE	3000	3800	3400	4500
BARAUT	4000	4100	4050	4500
BHOPAL	4500	5000	4750	5500
BHUBANESHWAR	4500	4600	4550	5000
CHANDIGARH	3500	4000	3750	5000
CHENNAI	4800	5200	5000	6000
DELHI	3750	4875	4312	5500
GANGATOK	4500	5000	4800	5800
GUWAHATI	4400	5000	4700	6000
HYDERABAD	3500	4500	4000	5000
INDORE	1500	4000	2750	5000
JAIPUR	2800	3000	2910	5000
JAMMU	4000	4500	4200	5500
KOLKATA	4500	5000	4750	6000
LASALGAON	2100	4318	4075	4520
LUCKNOW	3400	3800	3600	4800
MUMBAI	4000	4700	4350	5000
NASIK	4300	4450	4380	4700
PATNA	4200	4500	4350	5500
PIMPALGAON	3000	4416	4150	4620
PUNE	3800	4300	4000	4500
RANCHI	4000	5000	4500	5500
SHIMLA	5200	5500	5300	6000
SRINAGAR	4400	4800	4600	5000
SURAT	4000	5000	4600	6000

(Source: State Civil Supplies Dept)

Disclaimer

The information contained in this document has been compiled by Agriwatch from sources believed to be reliable, such as NHB, Agmarknet, etc. and directly from traders in mandis. However, users of this data are requested to use the information with due caution and crosscheck with other sources. This document is not, and should not be construed as an offer to sell or buy any commodities. This document may not be reproduced, distributed or published without the express consent of SFAC



