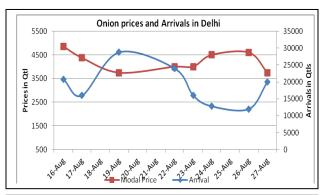
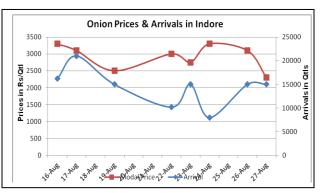
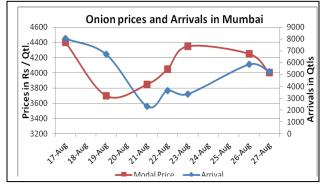
Onion Fundamentals:

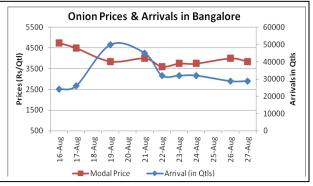
- Auction in Lasalgaon and few markets like Niphad and Vinchur in nasik district is halted by APMC as
 traders refused to accept new norms. Presently, weighing charges are Rs 2.68 per quintal and porterage
 Rs 2.12 per quintal. Around 44% increase has been made in the existing weighing and porterage charges
 under the new norms. Furthermore, Rs 10 is charged per tractor loaded with onion on electronic
 weighing bridge owned by traders as well as APMCs.
- In Indore, arrivals have fallen as farmers are not bringing their stocked crop in market as of heavy rains from last two days.
- In Delhi, retail prices are around Rs 5500/ quintal whereas wholesale modal prices are hovering around Rs 4175/ quintal.
- According to news sources, National Agricultural Cooperative Marketing Federation (NAFED) have floated tender to import onion.
- Across the country, maximum arrivals are arriving in Bangalore. This is due to fresh crop arriving in market from 'Chitradurga' district which is contributing approximately 50-60% to the total fresh arrival.

Onion wholesale Prices & Arrivals in Producing & Consumption Centers









(Source: AGRIWATCH)

Onion Prices & Arrivals in Major Mandis as on 27.08.2013

Mandis	Lasalgaon	Pimpalgaon	Pune	Mumbai	Indore	Bangalore	Belgaum
Price (Rs/Qtl)	3200-3500	3400-3500	4000-4300	3700-4300	1000-3600	3500-4200	Closed
Arrivals (Qtl)	3000	5000	4500	5250	15000	28800	Closed

Onion Prices & Arrivals in Major Mandis as on 26.08.2013

Mandis	Lasalgaon	Pimpalgaon	Bhavnagar	Mumbai	Indore	Bangalore	Belgaum
--------	-----------	------------	-----------	--------	--------	-----------	---------





Market Intelligence System

Daily Onion Report

29 August, 2013

Price (Rs/Qtl)	4200-4300	3500-3800	-	4000-4500	2000-4200	3500-4500	3600-4500
Arrivals (Qtl)	2000	4375	-	5850	15000	27000	2640

(Source: AGRIWATCH)

Onion Prices in major markets - Wholesale vs. Retail as on 27 August 2013

Centre	Min. Price	Max Price	Modal Price	Retail Price
AHMEDABAD	3500	4500	4000	4700
AMRITSAR	3200	3500	3400	5000
BANGALORE	2800	3500	3250	4200
BARAUT	4100	4200	4150	4700
BHOPAL	4500	5500	5000	5500
BHUBANESHWAR	4400	4600	4500	5000
CHANDIGARH	4000	4438	4220	5000
CHENNAI	4000	4800	4400	6000
DEHRADUN	4000	4400	4250	6000
DELHI	3875	4625	4250	5500
GUWAHATI	4400	4900	4700	6000
INDORE	1000	3600	2300	5000
JAIPUR	2600	2800	2705	4800
JAMMU	4500	4600	4550	5500
KOLKATA	3875	4625	4250	6500
LUCKNOW	3350	3750	3550	4800
MUMBAI	3700	4300	4000	5000
NASIK	4000	4400	4210	4600
PATNA	4000	4500	4250	5500
PIMPALGAON	2700	3751	3351	3960
PUNE	4000	4500	4250	5000
RAIPUR	4000	4500	4300	5500
RANCHI	3500	4500	4080	5000
SHIMLA	5000	5500	5200	6000
SRINAGAR	4700	5000	4800	5500
SURAT	4500	5000	4800	6000

(Source: State Civil Supplies Dept)

Disclaimer

The information contained in this document has been compiled by Agriwatch from sources believed to be reliable, such as NHB, Agmarknet, etc. and directly from traders in mandis. However, users of this data are requested to use the information with due caution and crosscheck with other sources. This document is not, and should not be construed as an offer to sell or buy any commodities. This document may not be reproduced, distributed or published without the express consent of SFAC





Market Intelligence System

Daily Onion Report 29 August, 2013



