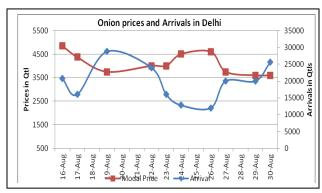
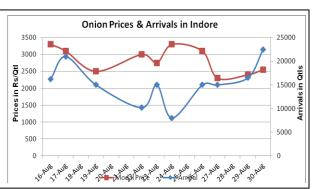
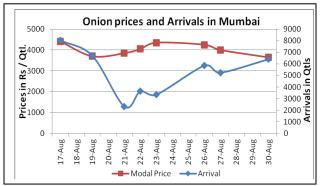
Onion Fundamentals:

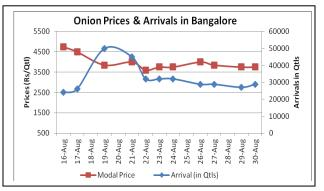
- Onion supply in the domestic major market increasing day by day, as a result put cap prices at higher levels.
- New arrivals were started coming to the market from Banglore region. Arrivals may increase till mid September.
- Auction in Lasalgaon and few markets like Niphad and Vinchur in nasik district is halted by APMC as
 traders refused to accept new norms. Presently, weighing charges are Rs 2.68 per quintal and porterage
 Rs 2.12 per quintal. Around 44% increase has been made in the existing weighing and porterage charges
 under the new norms. Furthermore, Rs 10 is charged per tractor loaded with onion on electronic
 weighing bridge owned by traders as well as APMCs.
- In Indore, arrivals have fallen as farmers are not bringing their stocked crop in market as of heavy rains from last two days.

Onion wholesale Prices & Arrivals in Producing & Consumption Centers









(Source: AGRIWATCH)

Onion Prices & Arrivals in Major Mandis as on 30.08.2013

Mandis	Lasalgaon	Pimpalgaon	Pune	Niphad	Indore	Bangalore	Nasik
Price (Rs/Qtl)	3800-4050	3700-3800	4200-4400		1500-3600	3500-4000	3900
Arrivals (Qtl)	4500	3750	4000		22500	28800	600

^{*}Niphad – weekly holiday.

Onion Prices & Arrivals in Major Mandis as on 29.08.2013

omon i noco di minuto in major manato ao on Este ole est							
Mandis	Lasalgaon	Pimpalgaon	Pune	Niphad	Indore	Bangalore	Nasik
Price (Rs/Qtl)	3100-3500	Closed	3800-4200	3400	1500-3300	3500-4000	3650
Arrivals (Qtl)	6250	Closed	4500	500	16500	27000	600

(Source: AGRIWATCH)





Market Intelligence System

Daily Onion Report

31 August, 2013

Onion Prices in major markets - Wholesale vs. Retail as on 30 August 2013

Centre	Min. Price	Max. Price	Modal Price	Retail Price	
AHMEDABAD	3500	4000	3700	4200	
AMRITSAR	3200	3700	3400	5000	
BANGALORE	2600	3450	3000	4000	
BHOPAL	4200	4800	4500	5500	
BHUBANESHWAR	4400	4600	4500	4800	
CHANDIGARH	3000	3500	3250	5000	
CHENNAI	4000	5000	4500	6000	
DELHI	3250	4000	3625	5500	
GUWAHATI	4400	4800	4600	6000	
HYDERABAD	2800	3500	3000	4300	
INDORE	1500	3600	2550	4800	
JAIPUR	2900	3100	3005	5200	
JAMMU	4000	4400	4200	5000	
KOLKATA	3625	4250	3938	6000	
LASALGAON	1900	4035	3600	4240	
LUCKNOW	3300	4200	3800	5000	
MUMBAI	3300	4000	3650	5000	
NASIK	3000	3600	3400	4000	
PATNA	4000	4300	4150	5500	
PIMPALGAON	3200	4009	3800	4210	
PUNE	4000	4500	4300	5000	
RANCHI	3400	4300	4100	5000	
SHIMLA	5000	5300	5200	6000	
SRINAGAR	4200	4700	4500	5000	
SURAT	3500	4000	3800	5000	
TRIVANDRUM	4200	4800	4500	5400	

(Source: State Civil Supplies Dept)

Disclaimer

The information contained in this document has been compiled by Agriwatch from sources believed to be reliable, such as NHB, Agmarknet, etc. and directly from traders in mandis. However, users of this data are requested to use the information with due caution and crosscheck with other sources. This document is not, and should not be construed as an offer to sell or buy any commodities. This document may not be reproduced, distributed or published without the express consent of SFAC



