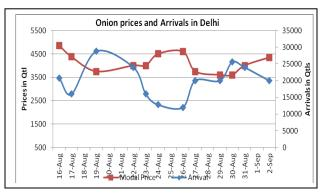
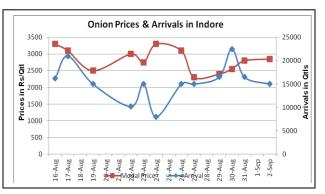
03 September, 2013

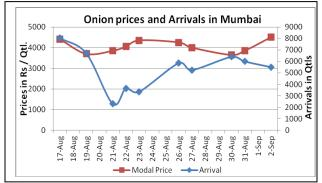
Onion Fundamentals:

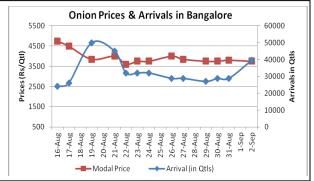
- Onion arrivals were reported in major domestic market on Monday.
- Steady buying reported in the domestic market.
- New arrivals were started coming to the market from Bangalore region. Arrivals may increase till mid September.
- In Andhra Pradesh district Onion sowing area reported till 28th August 2013, 13762 hectares as compared
 to the last year same period 19550 hectares.
- Auction in Lasalgaon and few markets like Niphad and Vinchur in nasik district is halted by APMC as
 traders refused to accept new norms. Presently, weighing charges are Rs 2.68 per quintal and porterage
 Rs 2.12 per quintal. Around 44% increase has been made in the existing weighing and porterage charges
 under the new norms. Furthermore, Rs 10 is charged per tractor loaded with onion on electronic weighing
 bridge owned by traders as well as APMCs.

Onion wholesale Prices & Arrivals in Producing & Consumption Centers









(Source: AGRIWATCH)

Onion Prices & Arrivals in Major Mandis as on 2.08.2013

	Mandis	Lasalgaon	Pimpalgaon	Pune	Niphad	Indore	Bangalore	Nasik		
	Price (Rs/Qtl)	Closed	Closed	4500-4700	4000	1500-4200	3500-4000	4350		
	Arrivals (Qtl)	Closed	Closed	5500	1750	15000	39600	600		

Onion Prices & Arrivals in Major Mandis as on 31.08.2013

Mandis	Lasalgaon	Pimpalgaon	Pune	Niphad	Indore	Bangalore	Nasik
Price (Rs/Qtl)	Closed	Closed	Closed	4000	2000-3600	3600-4000	3750
Arrivals (Qtl)	Closed	Closed	Closed	1750	16500	28800	600

(Source: AGRIWATCH)





Onion Prices in major markets – Wholesale vs. Retail as on 2 August 2013

Centre	Min. Price	Max. Price	Modal Price	Retail Price
AMRITSAR	3500	4000	3700	5000
BANGALORE	3000	4000	3500	4800
BHOPAL	4500	5000	4750	5500
CHENNAI	4000	4800	4400	6000
DELHI	3500	4500	4000	5500
GANGATOK	3000	4000	3500	4500
GUWAHATI	4400	4600	4500	5800
INDORE	1500	4200	2850	4800
JAIPUR	2600	2800	2710	4800
JAMMU	4000	4500	4300	5000
KOLKATA	3500	4250	3875	6000
LUCKNOW	3500	4100	3800	5000
MUMBAI	4200	4800	4500	5000
NASIK	3000	3800	3550	4000
PATNA	3800	4200	4000	5000
PIMPALGAON	3150	3900	3750	4100
PUNE	4500	4800	4700	5000
RAIPUR	4000	4300	4250	5000
RANCHI	4000	4400	4100	5000
SHIMLA	4400	5000	4700	6000
SRINAGAR	4200	4500	4400	5000

(Source: State Civil Supplies Dept)

Disclaimer

The information contained in this document has been compiled by Agriwatch from sources believed to be reliable, such as NHB, Agmarknet, etc. and directly from traders in mandis. However, users of this data are requested to use the information with due caution and crosscheck with other sources. This document is not, and should not be construed as an offer to sell or buy any commodities. This document may not be reproduced, distributed or published without the express consent of SFAC



