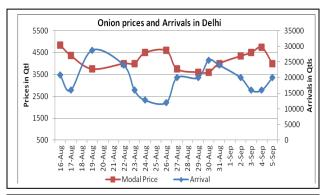
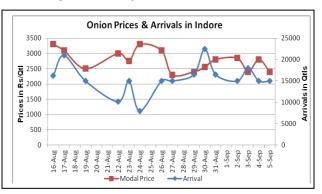
06 September, 2013

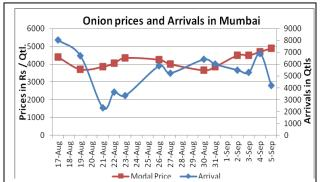
Onion Fundamentals:

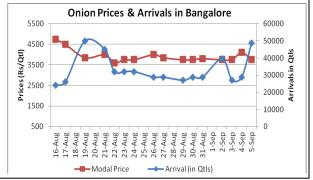
- Increase in arrivals in the major onion market put cap on prices at higher levels on Thursday.
- New crop of onion from Andhra Pradesh and Karnataka has started arriving in the markets
- Stocks from Nagpur were expected to arrive by September onwards but excessive rains damaged the crops.
- As per trade information, Karnataka and Andhra Pradesh together produce in the range of 38-40 lakh tonnes in a year, while the country's total output is estimated at 166.55 lakh tonnes in 2012-13.
- In Andhra Pradesh district Onion sowing area reported till 04th September 2013, 27004 hectares as compared to the last year same period 19610 hectares.

Onion wholesale Prices & Arrivals in Producing & Consumption Centers









(Source: AGRIWATCH)

Onion Prices & Arrivals in Major Mandis as on 05.09.2013

Mandis	Lasalgaon	Pimpalgaon	Pune	Niphad	Indore	Bangalore	Nasik
Price (Rs/QtI)	Closed	Closed	4600-5000	Closed	1000-3800	3500-4000	4300-4500
Arrivals (Qtl)	Closed	Closed	5000	Closed	15000	48600	600

Onion Prices & Arrivals in Major Mandis as on 04.09.2013

Mandis	Lasalgaon	Pimpalgaon	Pune	Niphad	Indore	Bangalore	Nasik
Price (Rs/QtI)	4200-4400	4000-4200	4500-4700	3900-4200	2000-3600	3800-4400	4300-4500
Arrivals (Qtl)	1800	6250	5500	2500	15000	28800	600

(Source: AGRIWATCH)





Onion Prices in major markets - Wholesale vs. Retail as on 5 SEPTEMBER 2013

Centre	Min. Price	Max. Price	Modal Price	Retail Price
ABOHAR	3000	4000	3500	6000
AHMEDABAD	3750	4500	4125	4700
BANGALORE	3400	4000	3700	4600
BARAUT	4300	4400	4350	4800
BHOPAL	3200	3600	3400	4000
BHUBANESHWAR	4400	4600	4500	4800
CHANDIGARH	3000	3500	3250	5000
CHENNAI	4600	5400	5000	6500
DELHI	3750	4500	4125	5500
GANGATOK	3000	4000	3500	4300
GUWAHATI	4300	4500	4400	5600
HYDERABAD	3000	4000	3500	5500
INDORE	1000	3800	2400	4800
JAIPUR	2900	3100	3010	5000
JAMMU	4000	4500	4300	5000
KOLKATA	4000	4500	4250	6500
LASALGAON	3000	4200	3850	4650
LUCKNOW	3400	4100	3800	5000
MUMBAI	4200	4800	4500	5000
NASIK	3200	4400	3850	4750
PATNA	4200	4500	4350	5200
PIMPALGAON	3100	4300	3850	4700
PUNE	4400	4700	4600	5000
RAIPUR	4100	4300	4240	5000
SHIMLA	4300	4500	4400	5000
SRINAGAR	4500	4800	4700	5500
TRIVANDRUM	4400	5500	5000	6000

(Source: State Civil Supplies Dept)

Disclaimer

The information contained in this document has been compiled by Agriwatch from sources believed to be reliable, such as NHB, Agmarknet, etc. and directly from traders in mandis. However, users of this data are requested to use the information with due caution and crosscheck with other sources. This document is not, and should not be construed as an offer to sell or buy any commodities. This document may not be reproduced, distributed or published without the express consent of SFAC



