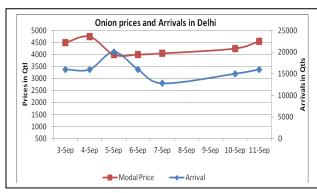
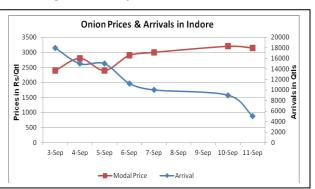
12 September, 2013

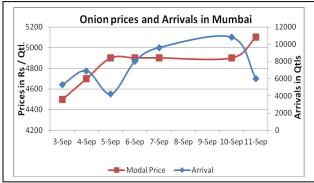
Onion Fundamentals:

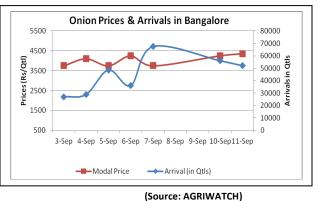
- In Bangalore, approximately 50000 quintals of onion is arriving in market from local area. This average
 arrival of onion has increased from 35000 quintal to 50000 quintals/ day in last three days.
- As per NAFED approximately 29,247MT onion was exported in month of August as compared to previous year export of 156,283 MT during same month.
- In Lasalgaon and Pimpalgaon market of Maharashtra prices have approximately increased by 15% compared to previous week. Prices are hovering in the range of Rs 4400 to Rs 4600/ quintal.
- In retail market, maximum price were seen in Chennai at Rs 6400/ quintal whereas lowest prices were seen in Mumbai at Rs 4500/ quintal.

Onion wholesale Prices & Arrivals in Producing & Consumption Centers









Onion Prices & Arrivals in Major Mandis as on 11.09.2013

Mandis Nashik Lasalgaon **Pimpalgaon** Niphad **Pune** Indore **Bangalore** Price (Rs/Qtl) 4000-4500 4400-4600 4400-4700 4350-4600 4500-4800 2000-4300 3500-5200 Arrivals (Qtl) 600 2800 3170 2500 3000 5000 52000

Onion Prices & Arrivals in Major Mandis as on 10.09.2013

Mandis	Nashik	Lasalgaon	Pimpalgaon	Niphad	Pune	Indore	Bangalore
Price (Rs/Qtl)	4500-4600	4300-4500	4400-4700	4300-4550	4500-4800	2000-4400	3500-5000
Arrivals (Qtl)	600	3125	7500	2500	7000	9000	56000

(Source: AGRIWATCH)





Market Intelligence System

Daily Onion Report

12 September, 2013

Onion Prices in major markets - Wholesale vs. Retail as on 11 September 2013

Omon Frices in major markets				
Centre	Min. Price	Max. Price	Modal Price	Retail Price
ABOHAR	3000	3500	3250	5500
AHMEDABAD	4250	5000	4625	5200
AMRITSAR	3400	3800	3600	6000
BANGALORE	2200	4300	3200	4800
BARAUT	4400	4500	4450	4900
BHUBANESHWAR	4200	4300	4250	4700
CHANDIGARH	2800	3800	3500	5000
CHENNAI	4600	5000	4800	6400
DEHRADUN	4000	4550	4400	5500
DELHI	4000	5100	4550	6000
GUWAHATI	4600	4800	4700	6000
INDORE	2000	4300	3300	4800
JAIPUR	3800	4000	3905	6000
JAMMU	4500	5000	4800	5500
KOLKATTA	4600	5000	4800	6500
LASALGAON	3300	4600	4400	4600
LUCKNOW	3400	3700	3600	4800
MUMABI	5000	5200	5100	4500
NAGPUR	3000	4250	3625	6000
NASIK	3400	4600	4450	4600
PATNA	4500	5000	4750	5400
PIMPALGAON	3400	4700	4500	4700
PUNE	4750	5250	5000	6000
RANCHI	3880	4300	4050	5000
SHIMLA	4800	5200	5000	6000
SRINAGAR	4500	4800	4700	5500
SURAT	3500	4000	3800	5000
TRIVANDRUM	4500	5700	5000	6000

(Source: State Civil Supplies Dept)

Disclaimer

The information contained in this document has been compiled by Agriwatch from sources believed to be reliable, such as NHB, Agmarknet, etc. and directly from traders in mandis. However, users of this data are requested to use the information with due caution and crosscheck with other sources. This document is not, and should not be construed as an offer to sell or buy any commodities. This document may not be reproduced, distributed or published without the express consent of SFAC



