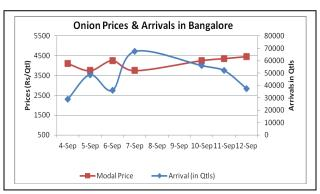
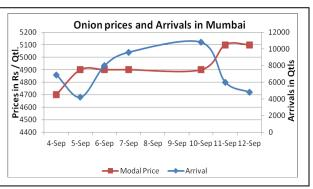
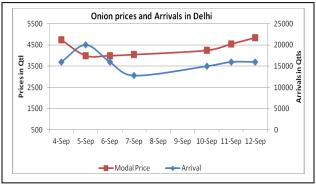
Onion Fundamentals:

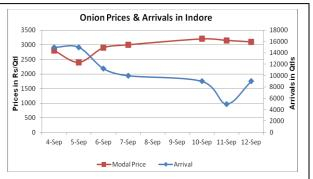
- In Bangalore, approximately 50000 quintals of onion is arriving in market from local area. This average arrival of onion has increased from 35000 quintal to 50000 quintals/ day in last three days.
- As per NAFED approximately 29,247MT onion was exported in month of August as compared to previous year export of 156,283 MT during same month.
- In Lasalgaon and Pimpalgaon market of Maharashtra prices have approximately increased by 15% compared to previous week. Prices are hovering in the range of Rs 4400 to Rs 4600/ quintal.
- In retail market, maximum price were seen in Chennai at Rs 6400/ quintal whereas lowest prices were seen in Mumbai at Rs 4500/ quintal.

Onion wholesale Prices & Arrivals in Producing & Consumption Centers









(Source: AGRIWATCH)

Onion Prices & Arrivals in Major Mandis as on 12.09.2013

Mandis	Nashik	Lasalgaon	Pimpalgaon	Niphad	Pune	Indore	Bangalore
Price (Rs/Qtl)	4400-4800	4400-4600	3500-5000	3600-4700	4600-5100	2000-4200	3500-5400
Arrivals (Qtl)	300	3750	5000	2500	2800	9000	37500

Onion Prices & Arrivals in Major Mandis as on 11.09.2013

Official frees & Arrivals in Major Manais as on 11.05.2015							
Mandis	Nashik	Lasalgaon	Pimpalgaon	Niphad	Pune	Indore	Bangalore
Price (Rs/Qtl)	4000-4500	4400-4600	4400-4700	4350-4600	4500-4800	2000-4300	3500-5200
Arrivals (Qtl)	600	2800	3170	2500	3000	5000	52000

(Source: AGRIWATCH)





Market Intelligence System

Daily Onion Report

13 September, 2013

Onion Prices in major markets – Wholesale vs. Retail as on 12 September 2013

Centre	Min. Price	Max. Price	Modal Price	Retail Price
ABOHAR	3480	3860	3670	6000
AHMEDABAD	4250	5000	4625	5200
AMRITSAR	3500	4000	3800	6000
BANGALORE	2400	4300	3200	4800
BARAUT	4500	4600	4550	5000
BHUBANESHWAR	4600	4800	4700	5100
CHANDIGARH	3000	3750	3375	4500
CHENNAI	4400	5000	4700	6000
DELHI	4375	5000	4687	6000
INDORE	2000	4200	3100	4800
KOLKATA	4250	5500	5125	6500
GANGATOK	3000	4000	3500	4300
GUWAHATI	4600	4800	4700	6000
HYDERABAD	3200	4000	3500	5000
JAIPUR	3600	3800	3710	5800
JAMMU	4500	5000	4800	5500
LASALGAON	3450	4700	4450	4750
LUCKNOW	3400	3700	3600	4800
MUMBAI	4200	5200	4700	5500
NASIK	3100	4550	4100	4650
PATNA	4500	5000	4750	5400
PIMPALGAON	3400	4750	4350	4800
PUNE	500	550	530	700
RAIPUR	4300	4800	4600	5600
RANCHI	3780	4200	4000	5000
SHIMLA	5000	5200	5100	6000
SRINAGAR	4800	5200	5000	5500
SURAT	3500	4000	3800	5000
TRIVANDRUM	4800	5850	5000	6000

(Source: State Civil Supplies Dept)

Disclaimer

The information contained in this document has been compiled by Agriwatch from sources believed to be reliable, such as NHB, Agmarknet, etc. and directly from traders in mandis. However, users of this data are requested to use the information with due caution and crosscheck with other sources. This document is not, and should not be construed as an offer to sell or buy any commodities. This document may not be reproduced, distributed or published without the express consent of SFAC



