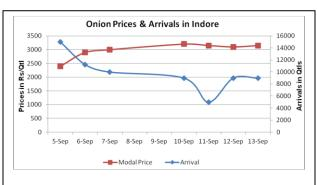
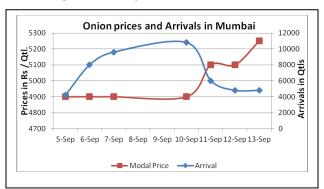
14 September, 2013

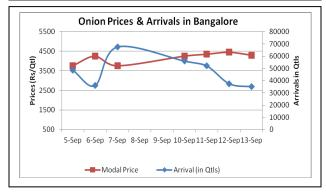
Onion Fundamentals:

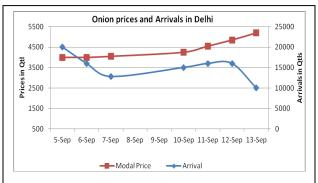
- In Bangalore, approximately 50000 quintals of onion is arriving in market from local area. This average
 arrival of onion has increased from 35000 quintal to 50000 quintals/ day in last three days.
- As per NAFED approximately 29,247MT onion was exported in month of August as compared to previous year export of 156,283 MT during same month.
- In Lasalgaon and Pimpalgaon market of Maharashtra, modal prices of onion have increased and hovering in the range of Rs 4825 and 4500/ quintal respectively.
- In retail market, maximum price were seen in Kolkata at Rs 6400/ quintal followed by Chennai and Delhi at Rs 6000/ quintal.

Onion wholesale Prices & Arrivals in Producing & Consumption Centers









(Source: AGRIWATCH)

Onion Prices & Arrivals in Major Mandis as on 13.09.2013

Mandis Nashik Lasalgaon **Pimpalgaon** Niphad **Pune** Indore **Bangalore** Price (Rs/Qtl) 4500-4800 4700-4950 4000-5000 4800-5200 2000-4300 3200-5400 Closed Arrivals (Qtl) 250 3125 6875 3700 9000 35000

Onion Prices & Arrivals in Major Mandis as on 12.09.2013

Mandis	Nashik	Lasalgaon	Pimpalgaon	Niphad	Pune	Indore	Bangalore
Price (Rs/Qtl)	4400-4800	4400-4600	3500-5000	3600-4700	4600-5100	2000-4200	3500-5400
Arrivals (Qtl)	300	3750	5000	2500	2800	9000	37500

(Source: AGRIWATCH)





Market Intelligence System

Daily Onion Report

14 September, 2013

Onion Prices in major markets - Wholesale vs. Retail as on 13 September 2013

Centre	Min. Price	Max. Price	Modal Price	Retail Price
ABOHAR	3000	3750	3375	5500
AHMEDABAD	4000	5000	4500	5200
AMRITSAR	3600	4100	3700	6000
BANGALORE	2500	4400	3100	5000
BARAUT	4400	4500	4450	4900
BHOPAL	3200	3600	3400	4000
BHUBANESHWAR	4400	4700	4550	5000
CHANDIGARH	3200	4200	4000	5500
CHENNAI	4600	5000	4800	6000
DELHI	4375	5000	4687	6000
INDORE	2000	4300	3150	4800
GANGATOK	3000	4000	3500	4300
GUWAHATI	4600	4700	4650	5800
HYDERABAD	3300	4200	3600	5000
JAIPUR	3700	3900	3805	5900
JAMMU	4200	4800	4500	5200
KOLKATA	4500	5500	5000	6500
LASALGAON	3750	4600	4550	4850
LUCKNOW	3200	3800	3500	4600
MUMBAI	4200	5200	4800	6000
NASIK	3600	4700	4400	4800
PATNA	4500	5000	4750	5400
PIMPALGAON	3450	4750	4580	4900
PUNE	500	700	600	800
RANCHI	3900	4300	4050	5000
SHIMLA	5200	5400	5300	6000
SRINAGAR	5000	5300	5200	5800
SURAT	3000	4000	3800	5000
TRIVANDRUM	4800	5800	5000	6000

(Source: State Civil Supplies Dept)

Disclaimer

The information contained in this document has been compiled by Agriwatch from sources believed to be reliable, such as NHB, Agmarknet, etc. and directly from traders in mandis. However, users of this data are requested to use the information with due caution and crosscheck with other sources. This document is not, and should not be construed as an offer to sell or buy any commodities. This document may not be reproduced, distributed or published without the express consent of SFAC



