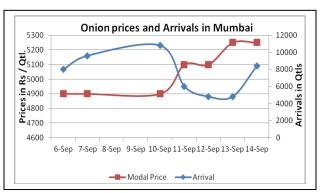
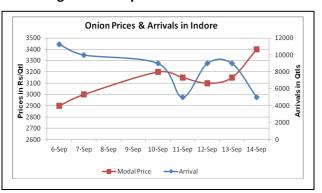
16 September, 2013

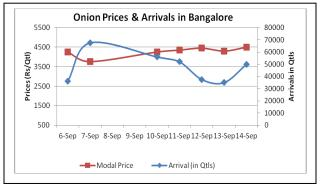
Onion Fundamentals:

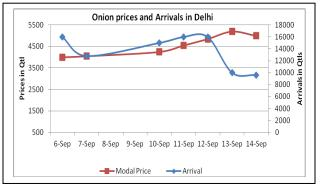
- In Delhi, onion is arriving in market from Maharashtra, Rajasthan, M.P and Haryana. Maximum prices of Rs 4950 and 4875/ quintal are being fetched by Maharashtra and Haryana respectively. Onion from Rajasthan is able to fetch Rs 3750/ quintal.
- In Bangalore, approximately 50000 quintals of onion is arriving in market from local area. This average arrival of onion is approximately 40000 quintals/ day in last three days.
- As per NAFED approximately 29,247MT onion was exported in month of August as compared to previous year export of 156,283 MT during same month.
- In retail market, maximum price were seen in Chennai at Rs 7000/ quintal whereas lowest prices were seen in Lucknow at Rs 4600/ quintal.

Onion wholesale Prices & Arrivals in Producing & Consumption Centers









(Source: AGRIWATCH)

Onion Prices & Arrivals in Major Mandis as on 14.09.2013

Mandis	Nashik	Lasalgaon	Pimpalgaon	Niphad	Pune	Indore	Bangalore
Price (Rs/Qtl)	5100-5200	Closed	Closed	4585-4600	Closed	2000-4800	3500-5500
Arrivals (Qtl)	400	Closed	Closed	750	Closed	5000	50000

Onion Prices & Arrivals in Major Mandis as on 13.09.2013

Mandis	Nashik	Lasalgaon	Pimpalgaon	Niphad	Pune	Indore	Bangalore
Price (Rs/QtI)	4500-4800	4700-4950	4000-5000	Closed	4800-5200	2000-4300	3200-5400
Arrivals (Qtl)	250	3125	6875	-	3700	9000	35000

(Source: AGRIWATCH)





Onion Prices in major markets – Wholesale vs. Retail as on 14 September 2013

Centre	Min. Price	Max. Price	Modal Price	Retail Price
AHMEDABAD	4250	5000	4625	5200
BHOPAL	3500	4500	4000	5500
BHUBANESHWAR	4500	4800	4650	5100
CHANDIGARH	3000	3500	3250	5000
CHENNAI	5000	5800	5400	7000
DEHRADUN	4200	4700	4500	6000
DELHI	4500	5500	4687	6000
GUWAHATI	4800	5000	4900	6000
INDORE	2000	4800	3150	4800
JAIPUR	3800	4000	3910	6000
JAMMU	4500	4800	4600	5200
KOLKATA	4500	5500	5000	6500
LASALGAON	4400	4800	4650	5200
LUCKNOW	3000	3900	3450	4600
MUMBAI	5000	5500	4800	6000
NASIK	4500	5000	4850	5400
PATNA	5000	6000	5500	6200
PIMPALGAON	4300	4700	4550	5100
RANCHI	3600	4200	4000	5000
SHIMLA	5000	5400	5200	6000
SRINAGAR	4700	5200	5000	5500
SURAT	3500	4000	3800	5000

(Source: State Civil Supplies Dept)

Disclaimer

The information contained in this document has been compiled by Agriwatch from sources believed to be reliable, such as NHB, Agmarknet, etc. and directly from traders in mandis. However, users of this data are requested to use the information with due caution and crosscheck with other sources. This document is not, and should not be construed as an offer to sell or buy any commodities. This document may not be reproduced, distributed or published without the express consent of SFAC



