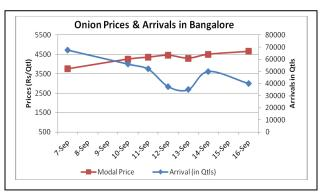
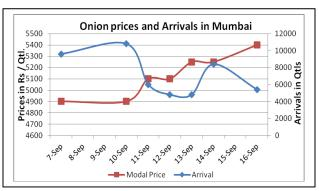
17 September, 2013

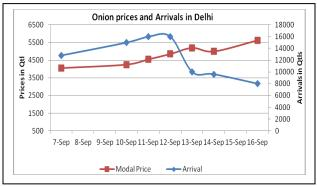
### **Onion Fundamentals:**

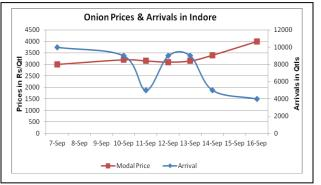
- In Delhi, onion is arriving in market from Maharashtra, Rajasthan, M.P and Haryana. Maximum prices of Rs 5625 and 5500/ quintal are being fetched by Maharashtra and Haryana respectively.
- In Bangalore, prices are stable as local crop is arriving in market and prices are hovering in the range of Rs 3500 to 5800/ quintal. On a daily basis approximately 40000 quintals of onion is arriving in market.
- As per NAFED approximately 29,247MT onion was exported in month of August as compared to previous year export of 156,283 MT during same month.
- In retail market, maximum price were seen in Amritsar at Rs 7000/ quintal followed by Chennai at Rs 6800/quintal whereas lowest prices were seen in Lucknow at Rs 4600/ quintal.

### Onion wholesale Prices & Arrivals in Producing & Consumption Centers









(Source: AGRIWATCH)

#### Onion Prices & Arrivals in Major Mandis as on 16.09.2013

| Mandis         | Nashik    | Lasalgaon | Pimpalgaon | Niphad    | Pune      | Indore    | Bangalore |
|----------------|-----------|-----------|------------|-----------|-----------|-----------|-----------|
| Price (Rs/Qtl) | 5500-5600 | 5300-5400 | 5400-5600  | 4711-5558 | 5500-5800 | 2500-5500 | 3500-5800 |
| Arrivals (Qtl) | 600       | 3000      | 2500       | 1825      | 3370      | 4000      | 40000     |

Onion Prices & Arrivals in Major Mandis as on 14.09.2013

| Mandis         | Nashik    | Lasalgaon | Pimpalgaon | Niphad    | Pune   | Indore    | Bangalore |
|----------------|-----------|-----------|------------|-----------|--------|-----------|-----------|
| Price (Rs/Qtl) | 5100-5200 | Closed    | Closed     | 4585-4600 | Closed | 2000-4800 | 3500-5500 |
| Arrivals (QtI) | 400       | Closed    | Closed     | 750       | Closed | 5000      | 50000     |

(Source: AGRIWATCH)





# **Market Intelligence System**

## **Daily Onion Report**

17 September, 2013

Onion Prices in major markets - Wholesale vs. Retail as on 16 September 2013

| Centre     | Min. Price | Max. Price | Modal Price | Retail Price |
|------------|------------|------------|-------------|--------------|
| ABOHAR     | 3450       | 3870       | 3660        | 6000         |
|            |            |            |             |              |
| AMRITSAR   | 4200       | 4700       | 4500        | 7000         |
| BANGALORE  | 3000       | 4500       | 3500        | 5500         |
| BHOPAL     | 3800       | 4200       | 4000        | 5500         |
| CHENNAI    | 5200       | 5600       | 5400        | 6800         |
| DEHRADUN   | 4500       | 5000       | 4800        | 6000         |
| DELHI      | 4900       | 5750       | 5325        | 6200         |
| GANGATOK   | 3800       | 4800       | 4500        | 6000         |
| GUWAHATI   | 5500       | 5700       | 5600        | 6500         |
| HYDERABAD  | 3000       | 4000       | 3500        | 5000         |
| INDORE     | 2500       | 5500       | 3700        | 5000         |
| JAIPUR     | 4000       | 4200       | 4105        | 6400         |
| JAMMU      | 4800       | 5000       | 4900        | 5500         |
| LASALGAON  | 4300       | 4700       | 4550        | 5580         |
| LUCKNOW    | 3200       | 3850       | 3500        | 4600         |
| MUMBAI     | 5000       | 5800       | 5400        | 6000         |
| NASIK      | 4400       | 4800       | 4650        | 5300         |
| PATNA      | 5500       | 5800       | 5650        | 6500         |
| PIMPALGAON | 4400       | 4800       | 4650        | 5900         |
| PUNE       | 5000       | 5600       | 5400        | 6000         |
| RAIPUR     | 4500       | 4800       | 4650        | 6000         |
| RANCHI     | 3500       | 4500       | 4100        | 5000         |
| SHIMLA     | 5100       | 5300       | 5200        | 6000         |
| SRINAGAR   | 5200       | 5500       | 5400        | 6000         |

(Source: State Civil Supplies Dept)

### Disclaimer

The information contained in this document has been compiled by Agriwatch from sources believed to be reliable, such as NHB, Agmarknet, etc. and directly from traders in mandis. However, users of this data are requested to use the information with due caution and crosscheck with other sources. This document is not, and should not be construed as an offer to sell or buy any commodities. This document may not be reproduced, distributed or published without the express consent of SFAC



