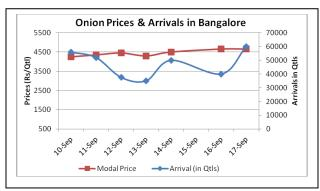
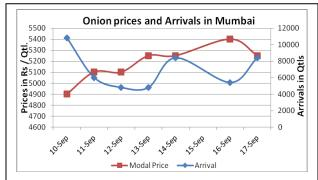
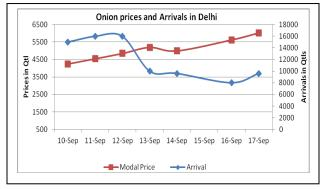
Onion Fundamentals:

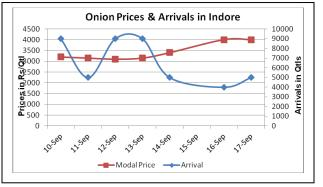
- In Delhi, onion is arriving in market from Maharashtra, Rajasthan, M.P and Haryana. Modal prices have increased to Rs 5200/ quintal from Rs 5825/ quintal in last 4-5 days due to lower arrivals from producing regions.
- In retail market, prices of onion in Delhi market has increased to Rs 7000/ quintal from Rs 6000/ quintal few days back.
- In Bangalore, prices are stable as local crop is arriving in market and prices are hovering in the range of Rs 3500 to 5800/ quintal. According to trade sources, stocked crop is able to fetch maximum price of Rs 5800/ quintal.
- In Lasalgaon, modal prices of onion have increased to Rs 5550/ quintal from Rs 4650/ quintal 4-5 days back. Prices are increasing because of lower arrivals in market.

Onion wholesale Prices & Arrivals in Producing & Consumption Centers









(Source: AGRIWATCH)

Onion Prices & Arrivals in Major Mandis as on 17.09.2013

omen i nees a ranvais in major manais as on 1710512015								
Mandis	Nashik	Lasalgaon	Pimpalgaon	Niphad	Pune	Indore	Bangalore	Delhi
Price (Rs/Qtl)	5500-5800	5600-5800	5700-5800	5500- 5800	5500-6000	2500-5500	3500- 5800	5800- 6250
Arrivals (Qtl)	400	2800	3125	2500	5000	5000	60000	9600

Onion Prices & Arrivals in Major Mandis as on 16.09.2013

Mandis	Nashik	Lasalgaon	Pimpalgaon	Niphad	Pune	Indore	Bangalore	Delhi
Price (Rs/QtI)	5500-5600	5300-5400	5400-5600	4711- 5558	5500-5800	2500-5500	3500- 5800	5500- 5750
Arrivals (Qtl)	600	3000	2500	1825	3370	4000	40000	8000

(Source: AGRIWATCH)





Onion Prices in major markets - Wholesale vs. Retail as on 17 September 2013

Centre	Min. Price	Max. Price	Modal Price	Retail Price
AHMEDABAD	4250	5750	5000	6000
AMRITSAR	4300	4800	4600	7000
BANGALORE	2600	4200	3200	5000
BHUBANESHWAR	4400	4600	4500	5000
CHANDIGARH	3750	4500	4125	6000
CHENNAI	5200	5600	5400	6800
DEHRADUN	4600	5000	4825	6000
DELHI	5250	6000	5625	7000
GANGATOK	3800	4800	4500	6000
GUWAHATI	5600	5800	5700	6500
HYDERABAD	3500	4500	4000	5200
INDORE	2500	5500	3700	5000
JAIPUR	4100	4300	4210	6500
JAMMU	5000	5500	5200	5800
LASALGAON	4400	4900	4510	4800
LUCKNOW	3800	4800	4300	5200
MUMBAI	5000	5500	5250	5600
NASIK	4600	5200	4610	4900
PATNA	5800	6200	6000	7000
PIMPALGAON	4500	5000	4610	4900
PUNE	5200	5500	5300	6000
RAIPUR	4700	5000	4800	6000
RANCHI	5000	5500	5300	6000
SHIMLA	6000	6400	6200	7000
SRINAGAR	5000	5300	5200	6000
SURAT	5500	6000	5800	7000

(Source: State Civil Supplies Dept)

Disclaimer

The information contained in this document has been compiled by Agriwatch from sources believed to be reliable, such as NHB, Agmarknet, etc. and directly from traders in mandis. However, users of this data are requested to use the information with due caution and crosscheck with other sources. This document is not, and should not be construed as an offer to sell or buy any commodities. This document may not be reproduced, distributed or published without the express consent of SFAC



