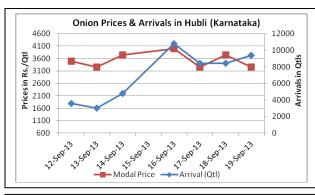
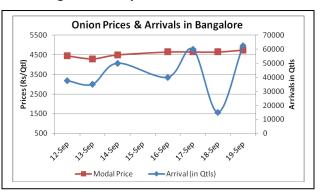
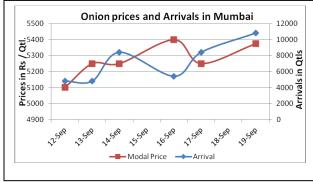
Onion Fundamentals:

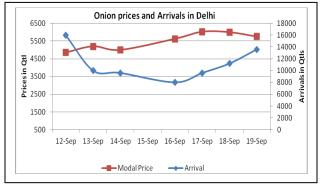
- Government has hiked the Minimum Export price (MEP) to \$900/MT from \$650/MT to curb down soaring onion prices.
- In retail market, prices of onion in Delhi market has increased to Rs 7000/ quintal from Rs 6000/ quintal few days back.
- According to sources, prices are expected to come down after 3rd-4th week of October as arrival from Maharashtra region is expected to start during that time.
- In Lasalgaon and Pimpalgaon markets prices are hovering in the range of Rs 5200 to Rs 5600/ quintal and expected to decrease marginally ahead.

Onion wholesale Prices & Arrivals in Producing & Consumption Centers









(Source: AGRIWATCH)

Onion Prices & Arrivals in Major Mandis as on 19.09.2013

Mandis	Nashik	Lasalgaon	Pimpalgaon	Niphad	Pune	Indore	Bangalore
Price (Rs/QtI)	5700-5800	5400-5600	5200-5500	6000	closed	closed	3500- 6000
Arrivals (Qtl)	400	1400	2500	750	-	-	62500

Onion Prices & Arrivals in Major Mandis as on 18.09.2013

Mandis	Nashik	Lasalgaon	Pimpalgaon	Niphad	Pune	Indore	Bangalore	Delhi
Price (Rs/Qtl)	closed	closed	closed	closed	5700-6200	2500-5500	3500-5800	5800-6200
Arrivals (Qtl)	-				2500	5000	15000	11200

(Source: AGRIWATCH)





Onion Prices in major markets - Wholesale vs. Retail as on 19 September 2013

Centre	Min. Price (Rs/Qtl)	Max. Price (Rs/Qtl)	Modal Price (Rs/Qtl)	Retail Price (Rs/Qtl)
AHMEDABAD	5000	6250	5625	5800
BANGALORE	3600	4600	4000	5500
BARAUT	4800	4900	4850	5400
BHUBANESHWAR	4600	4800	4700	5400
CHANDIGARH	3500	3750	3625	6500
CHENNAI	5400	5600	5500	6800
DELHI	5000	6500	5750	7000
GANGATOK	4000	6000	5000	6500
GUWAHATI	5600	5800	5700	7000
HYDERABAD	3200	4500	4000	5200
JAIPUR	5700	6200	5960	7200
JAMMU	6000	6400	6200	7000
LASALGAON	5000	5600	5320	5900
LUCKNOW	5000	6000	5500	6500
KOLKATA	4750	5500	5125	6000
MUMBAI	5200	6000	5600	7000
NASIK	5500	6000	5760	6300
PATNA	6000	6500	6250	7000
PIMPALGAON	5400	5900	5620	6000
RAIPUR	5500	6000	5800	7000
RANCHI	5080	5300	5100	6000
SHIMLA	7000	7500	7250	8000
SRINAGAR	5800	6400	6300	7000
SURAT	3500	6000	5500	8000
TRIVANDRUM	5200	6200	5400	6500

(Source: State Civil Supplies Dept)

Disclaimer

The information contained in this document has been compiled by Agriwatch from sources believed to be reliable, such as NHB, Agmarknet, etc. and directly from traders in mandis. However, users of this data are requested to use the information with due caution and crosscheck with other sources. This document is not, and should not be construed as an offer to sell or buy any commodities. This document may not be reproduced, distributed or published without the express consent of SFAC



