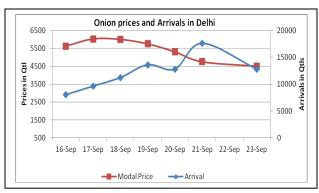
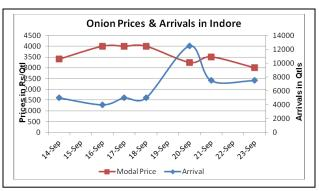
24 September, 2013

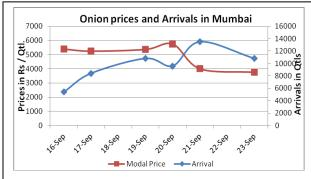
### **Onion Fundamentals:**

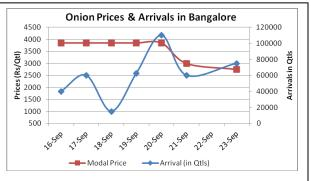
- Government has hiked the Minimum Export price (MEP) to \$900/MT from \$650/MT to curb down soaring onion prices.
- In retail market, prices of onion in Delhi market has decreased to Rs 6000/ quintal from Rs 7000/ quintal few days back.
- In Lasalgaon and Pimpalgaon market prices have dropped down to Rs 4400/ quintal each from Rs 5500 and Rs 5530/ quintal respectively.
- Sources revealed that, fresh crop arrival from Maharashtra region is expected to be during 3<sup>rd</sup>-4<sup>th</sup> week of October and prices are expected to correct after that only.

## Onion wholesale Prices & Arrivals in Producing & Consumption Centers









(Source: AGRIWATCH)

### Onion Prices & Arrivals in Major Mandis as on 23.09.2013

Mandis	Nashik	Lasalgaon	Pimpalgaon	Niphad	Pune	Indore	Delhi	Bangalore
Price (Rs/QtI)	4500-4800	4300-4500	4100-4500	4600-4800	4000-5000	2000-4000	4000-5000	2000-3500
Arrivals (Qtl)	600	1425	2500	1250	4500	7500	12800	75000

### Onion Prices & Arrivals in Major Mandis as on 21.09.2013

Mandis	Nashik	Lasalgaon	Pimpalgaon	Niphad	Pune	Indore	Delhi	Bangalore
Price (Rs/Qtl)	4800-500	Closed	Closed	4400-4700	Closed	2500-4500	4500-5000	2000-4000
Arrivals (Qtl)	600	Closed	Closed	1500	Closed	7500	17600	60000

(Source: AGRIWATCH)





# Onion Prices in major markets - Wholesale vs. Retail as on 23 September 2013

Centre	Min. Price	Max. Price	Model Price	Retail Price
AHMEDABAD	2500	5000	3700	5300
BANGALORE	1800	3400	2800	4000
BHOPAL	4600	5000	4800	6000
CHANDIGARH	4625	4875	4750	7000
CHENNAI	5600	6000	5800	7000
DELHI	3857	4750	4303	6000
GANGATOK	3800	4800	4500	6000
GUWAHATI	5600	5800	5700	7000
INDORE	2000	4000	3000	5200
JAIPUR	4000	5000	4555	6000
JAMMU	4000	5000	4500	6000
KOLKATA	4000	5000	4500	6000
LASALGAON	3800	4200	4020	4600
LUCKNOW	4300	5400	5000	6000
MUMBAI	3000	5000	4000	6000
NAGPUR	3300	5500	4400	8000
NASIK	4200	4800	4510	5000
PATNA	4800	5200	5000	6500
PIMPALGAON	4200	4800	4510	5200
PUNE	4000	4500	4300	5000
RANCHI	4900	5200	5000	6000
SRINAGAR	5800	6500	6400	7000
SURAT	5500	6000	5800	8000
TRIVANDRUM	4800	5500	5000	6000

(Source: State Civil Supplies Dept)

#### Disclaimer

The information contained in this document has been compiled by Agriwatch from sources believed to be reliable, such as NHB, Agmarknet, etc. and directly from traders in mandis. However, users of this data are requested to use the information with due caution and crosscheck with other sources. This document is not, and should not be construed as an offer to sell or buy any commodities. This document may not be reproduced, distributed or published without the express consent of SFAC



