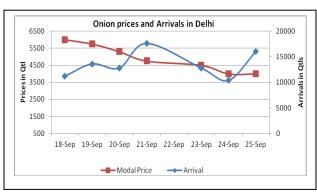
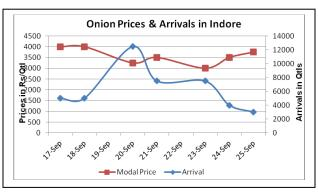
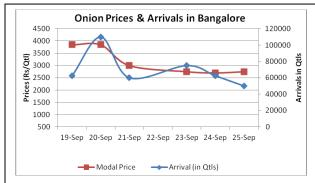
Onion Fundamentals:

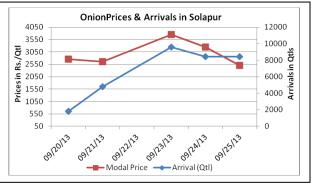
- According to news sources, NAFED had a meeting with onion traders to ease the rules and regulation for clearance of imported onion at JNPT port so that onion may import easily and prices in domestic market may bring down.
- According to news sources, it is expected that by the next week approximately 600 MT of onion from Egypt, Iran and China may hit Indian markets.
- In Delhi, onion from Pakistan is trading at Rs 3500/ quintal, onion from Nasik and Pune is trading at Rs 4900-5000/quintal. Onion from M.P and Rajasthan is trading at Rs 4800 and Rs 4100/ quintal respectively.
- Sources revealed that, fresh crop arrival from Maharashtra region is expected to be during 3rd-4th week of October and prices are expected to correct after that only.

Onion wholesale Prices & Arrivals in Producing & Consumption Centers









(Source: AGRIWATCH)

Onion Prices & Arrivals in Major Mandis as on 25.09.2013

<u> </u>	711111111111111111111111111111111111111	major mane	#15 45 511 2516 51					
Mandis	Nashik	Lasalgaon	Pimpalgaon	Niphad	Pune	Indore	Delhi	Bangalore
Price (Rs/Qtl)	Closed	Closed	Closed	Closed	4500-5000	2000-5500	3000-5000	2000-3500
Arrivals (Qtl)	-	-	-	_	4000	3000	16000	50000

Onion Prices & Arrivals in Major Mandis as on 24.09.2013

			5 45 511 <u>= 11651</u>					
Mandis	Nashik	Lasalgaon	Pimpalgaon	Niphad	Pune	Indore	Delhi	Bangalore
Price				4600-		2000-		
(Rs/QtI)	4700-4800	4800-5000	4100-4600	5000	4200-5000	5000	3000-5000	2000-3400
Arrivals (Qtl)	400	7000	1500	750	3500	4000	10400	62500

(Source: AGRIWATCH)





Onion Prices in major markets – Wholesale vs. Retail as on 25 September 2013

Centre	Min. Price	Max. Price	Modal Price	Retail Price
AHMEDABAD	2500	5000	3700	5200
BANGALORE	1600	2400	1900	3200
BARAUT	5100	5200	5150	5700
BHOPAL	2200	2600	2400	2800
BHUBANESHWAR	4300	4500	4400	4900
CHANDIGARH	3750	4250	4000	5500
CHENNAI	5600	6000	5800	7000
DELHI	3000	5000	4000	6600
GANGATOK	3800	4800	4500	6000
GUWAHATI	5600	5900	5800	7000
INDORE	2000	5500	3750	5200
JAIPUR	4100	4600	4355	5600
JAMMU	3500	4500	4200	5000
KOLKATA	4000	5000	4500	6000
LUCKNOW	4000	5100	4700	6000
NASIK	4500	5000	4760	5400
PATNA	5000	5500	5250	6500
PUNE	4200	4600	4400	5200
RANCHI	4000	4800	4500	5500
SHIMLA	6000	6500	6250	7000
SRINAGAR	5200	6000	5800	6500
SURAT	5000	5500	5300	7000
TRIVANDRUM	5000	5800	5400	6500

(Source: State Civil Supplies Dept)

Disclaimer

The information contained in this document has been compiled by Agriwatch from sources believed to be reliable, such as NHB, Agmarknet, etc. and directly from traders in mandis. However, users of this data are requested to use the information with due caution and crosscheck with other sources. This document is not, and should not be construed as an offer to sell or buy any commodities. This document may not be reproduced, distributed or published without the express consent of SFAC



