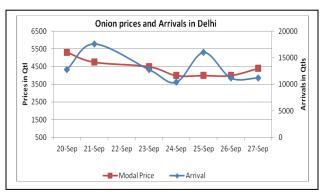
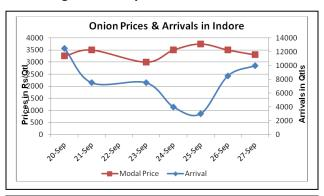
28 September, 2013

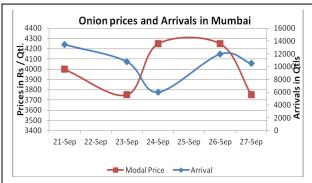
Onion Fundamentals:

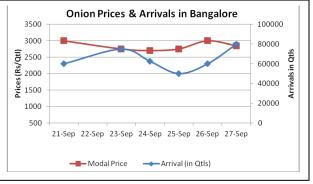
- According to trade sources, fresh onion in markets of Pune, Satara, Ahmednagar and other parts of Maharashtra has started arriving in market. But the prices fetched by them are in the range of Rs 1000 to Rs 3000/ quintal whereas stored onion is still fetching maximum prices.
- According to news sources, it is expected that by the next week approximately 600 MT of onion from Egypt, Iran and China may hit Indian markets.
- In Delhi, imported onion from China is trading at Rs 3900/ quintal. Onion from Nasik and Pune is trading at Rs 4900-5000/quintal. Onion from M.P and Rajasthan is trading at Rs 5000 and Rs 3000/ quintal respectively.
- In Delhi, prices of onion in retail market are still hovering in the range of Rs 6000/ quintal and expected to come down after 2-3rd week of October.

Onion wholesale Prices & Arrivals in Producing & Consumption Centers









Onion Prices & Arrivals in Major Mandis as on 27.09.2013

Mandis	Nashik	Lasalgaon	Pimpalgaon	Niphad	Pune	Indore	Delhi	Bangalore
Price (Rs/Qtl)	44004500	4300-4600	4000-4500	Closed	2500-5100	2000-4600	3750-5052	2200-3500
Arrivals (Qtl)	400	2500	3750	Closed	6000	10000	11200	80000

Onion Prices & Arrivals in Major Mandis as on 26.09.2013

Mandis	Nashik	Lasalgaon	Pimpalgaon	Niphad	Pune	Indore	Delhi	Bangalore
Price (Rs/Qtl)	4700-4800	4800-5000	4200-4700	4400-4700	4200-4800	2000-5000	3000-5000	2500-3500
Arrivals (Qtl)	400	1000	2500	1500	5000	8500	11600	60000

(Source: AGRIWATCH)





(Source: AGRIWATCH)

Onion Prices in major markets - Wholesale vs. Retail as on 27 September 2013

Centre	Min. Price	Max. Price	Modal Price	Retail Price
AHMEDABAD	2000	5000	3500	5200
BANGALORE	1750	2500	1900	3500
BARAUT	5100	5200	5150	5700
BHUBANESHWAR	4200	4400	4300	4800
CHENNAI	5000	5600	5300	6500
DELHI	2500	5250	3875	6000
GANGATOK	4000	5000	4500	5000
GUWAHATI	5400	5800	5600	7000
HYDERABAD	2500	3500	3000	4500
INDORE	2000	4600	3300	5200
JAIPUR	4200	4500	4355	5500
JAMMU	4000	5000	4500	6000
KOLKATA	4375	5125	4750	6300
LASALGAON	4000	4600	4310	4900
LUCKNOW	4100	5100	4600	6000
MUMBAI	3000	5000	4000	6000
NASIK	4500	5000	4760	5400
PATNA	5000	5500	5250	6500
PIMPALGAON	4400	4800	4610	5000
PUNE	4000	4500	4300	5000
RANCHI	3800	4880	4500	5500
SHIMLA	6400	6500	6450	7000
SRINAGAR	5000	6000	5600	6500
SURAT	5000	5500	5300	7000
TRIVANDRUM	4500	5500	5000	6000

(Source: State Civil Supplies Dept)

Disclaimer

The information contained in this document has been compiled by Agriwatch from sources believed to be reliable, such as NHB, Agmarknet, etc. and directly from traders in mandis. However, users of this data are requested to use the information with due caution and crosscheck with other sources. This document is not, and should not be construed as an offer to sell or buy any commodities. This document may not be reproduced, distributed or published without the express consent of SFAC



