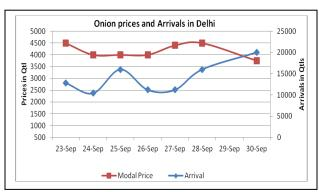
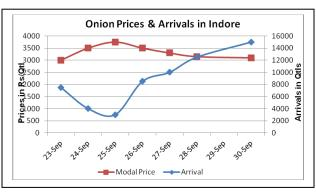
1 October, 2013

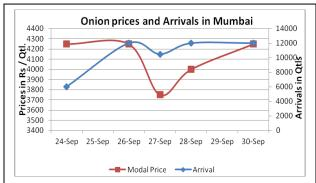
#### **Onion Fundamentals:**

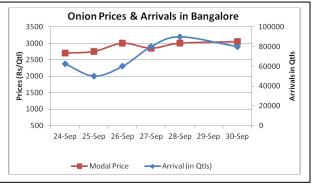
- According to trade sources, fresh onion in markets of Pune, Satara, Ahmednagar and other parts of Maharashtra has started arriving in market. But the prices fetched by them are in the range of Rs 1000 to Rs 3000/ quintal whereas stored onion is still fetching maximum prices.
- In Delhi, onion from Afghanistan is trading at Rs 3400/ quintal and onion from Nasik and Pune is trading at Rs 4900-5000/quintal. Onion from M.P and Rajasthan is trading at Rs 4750 and Rs 4000/ quintal respectively.
- In Delhi retail market, prices have dropped down to Rs 5500/ quintal from Rs 6000/ quintal few days back and expected to fall ahead.
- In Bangalore average arrivals are approximately 70,000 quintals from last 3-4 days. Prices are hovering in the range of Rs 2500 to Rs 3500/ quintal.

## Onion wholesale Prices & Arrivals in Producing & Consumption Centers









(Source: AGRIWATCH)

## Onion Prices & Arrivals in Major Mandis as on 30.09.2013

Mandis	Nashik	Lasalgaon	Pimpalgaon	Niphad	Pune	Indore	Delhi	Bangalore
Price (Rs/QtI)	3800-4000	4300-4500	3800-4000	3500-4200	4200-4800	2000-4200	2500-5000	2500-3600
Arrivals (Qtl)	400	1800	5000	1250	4500	15000	20000	80000

## Onion Prices & Arrivals in Major Mandis as on 28.09.2013

Mandis	Nashik	Lasalgaon	Pimpalgaon	Niphad	Pune	Indore	Delhi	Bangalore
Price (Rs/Qtl)	4500-4700	Closed	Closed	Closed	Closed	2000-4300	4000-5000	2500-3500
Arrivals (Qtl)	400	Closed	Closed	Closed	Closed	12500	16000	90000

(Source: AGRIWATCH)





# Onion Prices in major markets – Wholesale vs. Retail as on 30 September 2013

Centre	Min. Price	Max. Price	Modal Price	Retail Price
BANGALORE	2000	3000	2500	4000
BARAUT	5300	5400	5350	5800
BHOPAL	2200	2600	2400	2800
CHANDIGARH	3750	4000	3875	6000
CHENNAI	4000	5000	4500	6000
DEHRADUN	4000	4400	4200	6000
DELHI	2000	4625	3312	5500
GANGATOK	4000	5000	4500	6000
GUWAHATI	5400	5700	5550	6800
HYDERABAD	3000	5400	4000	4500
INDORE	2000	4200	3100	5000
JAIPUR	4000	4300	4155	5200
JAMMU	4000	5000	4500	6000
KOLKATA	4000	4750	4375	6000
LASALGAON	4200	4600	4410	4800
LUCKNOW	4000	5000	4500	6000
MUMBAI	3000	4800	3900	6000
NASIK	4400	4800	4610	5000
PATNA	5000	5200	5100	6500
PIMPALGAON	4100	4300	4210	4500
PUNE	3000	4000	3500	4500
RAIPUR	3700	4200	4000	5000
SHIMLA	6500	6700	6600	7000
SRINAGAR	5700	6300	6000	6500
TRIVANDRUM	4500	5500	5000	6000

(Source: State Civil Supplies Dept)

#### Disclaimer

The information contained in this document has been compiled by Agriwatch from sources believed to be reliable, such as NHB, Agmarknet, etc. and directly from traders in mandis. However, users of this data are requested to use the information with due caution and crosscheck with other sources. This document is not, and should not be construed as an offer to sell or buy any commodities. This document may not be reproduced, distributed or published without the express consent of SFAC



