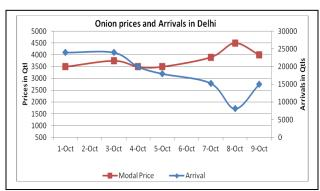
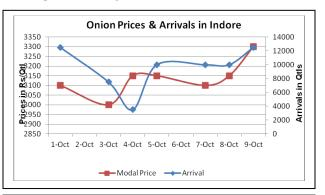
10 October, 2013

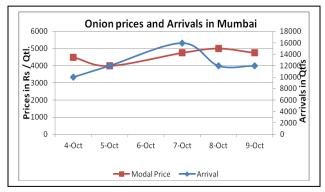
Onion Fundamentals:

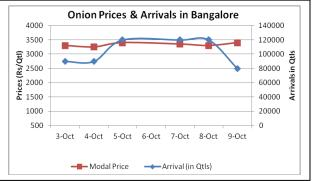
- In Delhi, onion from Pakistan is trading at Rs 2900/ quintal. Prices of onion from Maharashtra region has increased by Rs 500 -700/ quintal in last 2-3 days amid lower arrivals from producing regions and trading at Rs 4500-4750/ quintal.
- In Karnataka Kharif sown area is approximately 101462 hectares compared to previous year total area of 22299 hectares during same season.
- In Bangalore average arrivals are approximately 110000 quintals from last 3-4 days. Prices are hovering in the range of Rs 3000 to Rs 3600/ quintal.
- On a month on month basis, arrivals have increased approximately by 9% compared to previous month. This increase in arrivals was due to continuous supply of fresh onion from Karnataka and imported onion.

Onion wholesale Prices & Arrivals in Producing & Consumption Centers









(Source: AGRIWATCH)

Onion Prices & Arrivals in Major Mandis as on 9.10.2013

Mandis	Nashik	Lasalgaon	Pimpalgaon	Niphad	Pune	Indore	Delhi	Bangalore
Price (Rs/Qtl)	3500-4600	4600-4900	4200-4500	4200-4500	3000-4800	2000-4600	3500-4500	3000-3800
Arrivals (Qtl)	600	1400	750	750	4880	12500	15000	80000

Onion Prices & Arrivals in Major Mandis as on 8.10.2013

Mandis	Nashik	Lasalgaon	Pimpalgaon	Niphad	Pune	Indore	Delhi	Bangalore
Price (Rs/Qtl)	3500-4600	4500-4800	4000-4500	2200-4650	3000-5000	2000-4300	4000-5000	3000-3600
Arrivals (Qtl)	400	1500	1250	750	5250	10000	8100	120000

(Source: AGRIWATCH)





Onion Prices in major markets - Wholesale vs. Retail as on 9 October 2013

Centre	Min. Price	Max. Price	Modal Price	Retail Price
AHMEDABAD	1250	4500	2875	4700
BANGALORE	2500	3000	2700	3800
BARAUT	4200	4300	4250	4800
BHOPAL	2500	2700	2600	3500
BHUBANESHWAR	3800	4000	3900	4400
CHENNAI	3500	4000	3800	5000
DELHI	3500	4500	4000	6000
GANGATOK	4000	6000	5000	6500
GUWAHATI	5000	5200	5100	6000
HYDERABAD	2600	4000	3500	4500
INDORE	2000	4600	3300	5000
JAIPUR	4000	4200	4105	5200
JAMMU	3500	4000	3800	4500
KOLKATA	4250	4375	4563	6000
LASALGAON	4000	4900	4500	5100
LUCKNOW	3000	4000	3500	4500
MUMBAI	3200	4800	4000	5000
NAGPUR	3300	5500	4400	8000
NASIK	4000	4500	4310	4700
PATNA	4800	5000	4900	6200
PIMPALGAON	4200	4600	4410	4800
PUNE	4000	4500	4300	5000
RAIPUR	3500	4200	4100	5000
RANCHI	3400	4300	4050	5000
SHIMLA	5000	5400	5200	6000
SRINAGAR	4200	4400	4300	4800
SURAT	2500	3000	2800	4000
TRIVANDRUM	4000	5500	5000	5800

(Source: State Civil Supplies Dept)

Disclaimer

The information contained in this document has been compiled by Agriwatch from sources believed to be reliable, such as NHB, Agmarknet, etc. and directly from traders in mandis. However, users of this data are requested to use the information with due caution and crosscheck with other sources. This document is not, and should not be construed as an offer to sell or buy any commodities. This document may not be reproduced, distributed or published without the express consent of SFAC



