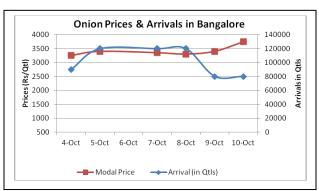
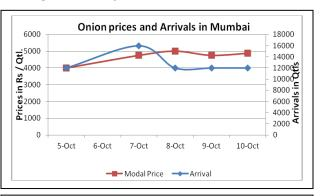
11 October, 2013

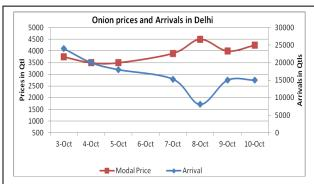
Onion Fundamentals:

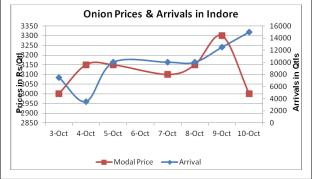
- In Delhi, onion from Pakistan/Afghanistan is trading at Rs 3300/ quintal. Prices of onion from Maharashtra region has increased by Rs 500 -700/ quintal in last 3-4 days amid lower arrivals from producing regions and trading at Rs 4500-4750/ quintal.
- In Karnataka, Kharif sown area is approximately 101462 hectares compared to previous year total area of 22299 hectares during same season.
- In Bangalore, average arrivals are approximately 110000 quintals from last 3-4 days. Prices are hovering in the range of Rs 3000 to Rs 3600/ quintal.
- In Lasalgaon and Pimpalgaon market prices of onion are hovering in the range of Rs 4300- Rs 4500/ quintal. Fresh onion is also arriving in few districts of Maharashtra with low quantity and expected to increase in next 1-2 weeks.

Onion wholesale Prices & Arrivals in Producing & Consumption Centers









(Source: AGRIWATCH)

Onion Prices & Arrivals in Major Mandis as on 10.10.2013

Mandis	Nashik	Lasalgaon	Pimpalgaon	Niphad	Pune	Indore	Delhi	Bangalore
Price (Rs/Qtl)	3500-5000	4300-4500	4000-4500	4200-4500	2500-5000	2000-4000	3500-5000	3500-4000
Arrivals (Qtl)	400	7000	750	1000	6000	15000	15000	80000

Onion Prices & Arrivals in Major Mandis as on 9.10.2013

Mandis	Nashik	Lasalgaon	Pimpalgaon	Niphad	Pune	Indore	Delhi	Bangalore
Price (Rs/Qtl)	3500-4600	4600-4900	4200-4500	4200-4500	3000-4800	2000-4600	3500-4500	3000-3800
Arrivals (Qtl)	600	1400	750	750	4880	12500	15000	80000

(Source: AGRIWATCH)





Onion Prices in major markets – Wholesale vs. Retail as on 10 October 2013

Centre	Min. Price	Max. Price	Modal Price	Retail Price
ABOHAR	3000	3760	3380	5000
AHMEDABAD	1000	4500	2750	4700
AMRITSAR	3800	4400	4200	6000
BANGALORE	2400	3400	2800	4000
BHOPAL	3000	3400	3200	3800
BHUBANESHWAR	4000	4200	4100	4500
CHANDIGARH	3400	4200	3600	5500
CHENNAI	3500	4000	3800	5000
DELHI	3100	4875	3987	5500
GANGATOK	4000	6000	5000	6500
GUWAHATI	5200	5400	5300	6200
HYDERABAD	2000	3000	2500	4000
INDORE	2000	4000	3000	5000
JAIPUR	3800	4000	3910	5000
JAMMU	3500	4000	3800	4500
KOLKATA	4250	5125	4688	6000
LASALGAON	4300	4700	4510	5000
LUCKNOW	3000	3900	3450	4500
MUMBAI	3500	5000	4250	5000
NAGPUR	2000	4250	3125	6000
NASIK	4200	4600	4410	5000
PATNA	4800	5000	4900	6200
PIMPALGAON	4450	4850	4700	5000
PUNE	4200	4500	4400	5000
RAIPUR	3500	4200	4000	5000
RANCHI	3500	4400	4100	5000
SHIMLA	5000	5300	5150	6000
SRINAGAR	4000	4600	4400	5000
SURAT	2500	3000	2800	4000
TRIVANDRUM	4200	5400	5000	5800

(Source: State Civil Supplies Dept)

Disclaimer

The information contained in this document has been compiled by Agriwatch from sources believed to be reliable, such as NHB, Agmarknet, etc. and directly from traders in mandis. However, users of this data are requested to use the information with due caution and crosscheck with other sources. This document is not, and should not be construed as an offer to sell or buy any commodities. This document may not be reproduced, distributed or published without the express consent of SFAC



