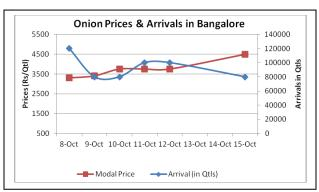
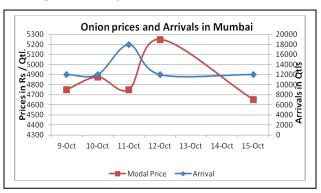
17 October, 2013

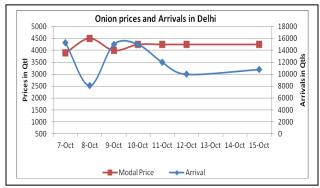
Onion Fundamentals:

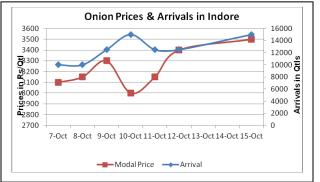
- In Bangalore, average arrivals are approximately 90000 quintals from last 3-4 days. Modal Prices are hovering in the range of Rs 3750-4500/ quintal.
- In Lasalgaon and Pimpalgaon market prices of onion are hovering in the range of Rs 3500-Rs 5100/ quintal. Fresh onion is also arriving in few districts of Maharashtra with low quantity and expected to increase in next coming days.
- In Delhi, imported onion from Pakistan is trading at Rs 4400/ quintal and premium quality of fresh onion from Maharashtra and Karnataka is trading at Rs 4750 and Rs 4600/ quintal.
- Kharif onion sowing is almost completed and it is estimated is to be higher in all major producing states like Maharashtra, Karnataka and Andhra Pradesh.

Onion wholesale Prices & Arrivals in Producing & Consumption Centers









(Source: AGRIWATCH)

Onion Prices & Arrivals in Major Mandis as on 15.10.2013

Mandis	Nashik	Lasalgaon	Pimpalgaon	Niphad	Pune	Indore	Delhi	Bangalore
Price (Rs/Qtl)	3500-4000	4800-5100	3500-5000	4700-5100	3500-5600	2000-5000	3500-5000	4000-5000
Arrivals (Qtl)	500	6000	500	500	7000	15000	10800	80000

Onion Prices & Arrivals in Major Mandis as on 12.10.2013

Mandis	Nashik	Lasalgaon	Pimpalgaon	Niphad	Pune	Indore	Delhi	Bangalore
Price (Rs/Qtl)	3500-4000	Closed	Closed	Closed	Closed	2000-4800	3500-5000	3500-4000
Arrivals (Qtl)	400	Closed	Closed	Closed	Closed	12500	10000	100000

(Source: AGRIWATCH)





Onion Prices in major markets - Wholesale vs. Retail as on 15 October 2013

Centre	Min. Price	Max. Price	Modal Price	Retail Price
AHMEDABAD	1000	5000	3000	5200
AMRITSAR	4000	5000	4500	6500
BANGALORE	4600	5000	4800	5600
CHANDIGARH	3000	4000	3500	6000
CHENNAI	3800	4200	4000	5200
DELHI	3875	5000	4437	5500
GUWAHATI	5300	5500	5400	6500
INDORE	2000	5000	3500	4800
JAIPUR	3600	3800	3705	4800
JAMMU	5000	5200	5100	6000
LASALGAON	5000	5400	5210	5600
LUCKNOW	3000	3800	3400	4200
MUMBAI	3700	5500	4600	6000
NAGPUR	2000	4250	3125	6000
NASIK	4900	5300	5110	5500
PATNA	5100	5500	5300	6500
PIMPALGAON	4900	5300	5110	5500
RAIPUR	3500	4200	4100	5000
SHIMLA	5100	5500	5300	6000
SRINAGAR	3800	4200	4000	4500
SURAT	4000	5000	4800	6000
TRIVANDRUM	4500	5500	5000	6000

(Source: State Civil Supplies Dept)

Disclaime

The information contained in this document has been compiled by Agriwatch from sources believed to be reliable, such as NHB, Agmarknet, etc. and directly from traders in mandis. However, users of this data are requested to use the information with due caution and crosscheck with other sources. This document is not, and should not be construed as an offer to sell or buy any commodities. This document may not be reproduced, distributed or published without the express consent of SFAC



