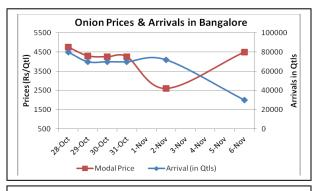
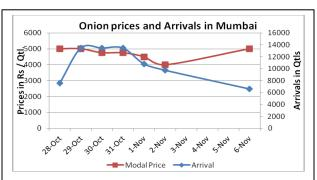
07 November, 2013

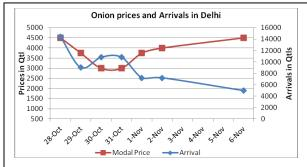
Onion Fundamentals:

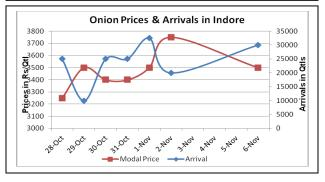
- Government has increased Minimum Export Price (MEP) of onion by \$1150 / ton. It is expected that impact of increased MEP may bring down the prices down once traders are back from Diwali holidays.
- In Maharashtra, approximately 80% of late kharif sowing is completed in major growing districts. Nursery preparation for Rabi has started in few places and expected to pick up pace in next coming days.
- In Maharashtra, yield for late kharif crop is expected to be much higher than kharif crop based on current weather conditions. Arrivals of kharif crop are slowly picking up pace and it is assumed that 10-15 % of kharif crop has been damaged.
- Modal prices of onion have increased in most of the markets as arrivals in market are low due to festive seasons. It is expected that prices may correct in next 2-3 days when all the markets will open and arrivals will pick up pace.

Onion wholesale Prices & Arrivals in Producing & Consumption Centers









(Source: AGRIWATCH)

Onion Prices & Arrivals in Major Mandis as on 06.11.2013

Mandis	Nashik	Lasalgaon	Pimpalgaon	Niphad	Pune	Indore	Delhi	Bangalore
Price (Rs/Qtl)	Closed	Closed	Closed	Closed	3000-5000	2000-5000	4000-5000	4000-5000
Arrivals (Qtl)	Closed	Closed	Closed	Closed	6520	30000	4950	30000

Onion Prices & Arrivals in Major Mandis as on 05.11.2013

Mandis	Nashik	Lasalgaon	Pimpalgaon	Niphad	Pune	Indore	Delhi	Bangalore
Price (Rs/Qtl)	Closed	Closed	Closed	Closed	5000-5800	Closed	3750-5250	2400-3200
Arrivals (Qtl)	-	-	-	-	7350	-	2770	14360

(Source: AGRIWATCH)





Onion Prices in major markets – Wholesale vs. Retail as on 06 Nov 2013

Centre	Min. Price (Rs/Qtl)	Max. Price (Rs/Qtl)	Modal Price (Rs/Qtl)	Retail Price (Rs/Qtl)
ABOHAR	4260	4530	4395	6500
AMRITSAR	3400	4200	4000	6000
BANGALORE	4000	5000	4500	6000
BARAUT	4600	4700	4650	5100
BHOPAL	2600	3000	2800	3500
BHUBANESHWAR	3900	4100	4000	5800
CHANDIGARH	3200	4000	3600	6000
CHENNAI	4600	5000	4800	6000
DELHI	3750	5500	4625	6000
GANGATOK	5000	6500	6000	7500
GUWAHATI	5600	5700	5650	6200
JAIPUR	4300	4800	4555	5500
JAMMU	4500	5500	5000	6000
LUCKNOW	3200	4000	3600	4600
MUMBAI	3400	5200	4300	5500
PATNA	5000	5500	5250	6500
PUNE	3000	5000	4000	5500
RANCHI	3000	4500	4000	5000
SHIMLA	6000	6400	6200	7000
SRINAGAR	5000	5400	5200	5800
SURAT	5000	6000	5800	7000

(Source: State Civil Supplies Dept)

Disclaimer

The information contained in this document has been compiled by Agriwatch from sources believed to be reliable, such as NHB, Agmarknet, etc. and directly from traders in mandis. However, users of this data are requested to use the information with due caution and crosscheck with other sources. This document is not, and should not be construed as an offer to sell or buy any commodities. This document may not be reproduced, distributed or published without the express consent of SFAC



