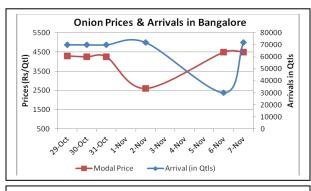
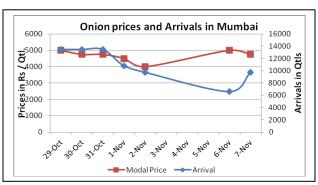
08 November, 2013

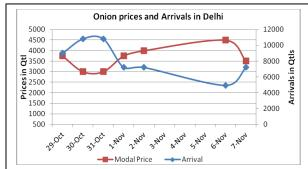
Onion Fundamentals:

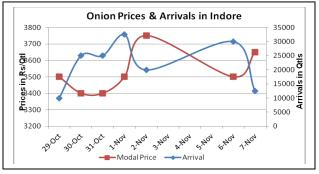
- Government has increased Minimum Export Price (MEP) of onion by \$1150 / ton. It is expected that impact of increased MEP may bring down the prices once traders are back from Diwali holidays.
- In Maharashtra, approximately 80% of late kharif sowing is completed in major growing districts. Nursery preparation for Rabi has started in few places and expected to pick up pace in next coming days.
- In Maharashtra, yield for late kharif crop is expected to be much higher than kharif crop based on current weather conditions. Arrivals of kharif crop are slowly picking up pace and it is assumed that 10-15 % of kharif crop has been damaged.
- In Delhi, onion wholesale prices are hovering in the range of Rs 3000-4000/ quintal whereas retail prices are hovering in the range of Rs 6000/ quintal. It is expected that prices may come down in next few days as arrivals are expected to increase ahead.

Onion wholesale Prices & Arrivals in Producing & Consumption Centers









(Source: AGRIWATCH)

Onion Prices & Arrivals in Major Mandis as on 07.11.2013

Mandis	Nashik	Lasalgaon	Pimpalgaon	Niphad	Pune	Indore	Delhi	Bangalore
Price (Rs/Qt) Closed	4000-4400	4000-4500	Closed	4000-5500	2000-5300	3000-4000	4000-5000
Arrivals (Qt) Closed	7000	3750	Closed	5000	12500	7200	72000

Onion Prices & Arrivals in Major Mandis as on 06.11.2013

Mandis	Nashik	Lasalgaon	Pimpalgaon	Niphad	Pune	Indore	Delhi	Bangalore
Price (Rs/Qtl)	Closed	Closed	Closed	Closed	3000-5000	2000-5000	4000-5000	4000-5000
Arrivals (Qtl)	Closed	Closed	Closed	Closed	6520	30000	4950	30000

(Source: AGRIWATCH)





Onion Prices in major markets – Wholesale vs. Retail as on 07 Nov 2013

Centre	Min. Price	Max. Price	Modal Price	Retail Price
AHMEDABAD	2500	5000	3750	5200
AMRITSAR	3600	4300	4000	6000
BANGALORE	4000	5000	4500	6000
BARAUT	4500	4600	4550	5000
BHOPAL	2000	2400	2200	3000
BHUBANESHWAR	4400	4800	4600	6000
CHENNAI	3000	5000	4500	6000
DELHI	3875	5500	4687	6000
GANGATOK	5000	6500	6000	7500
GUWAHATI	5400	5600	5500	6200
INDORE	2000	5300	3650	4200
JAIPUR	4500	5000	4755	6000
JAMMU	4200	5000	4800	6000
KOLKATA	3500	4500	4000	6000
LUCKNOW	3500	4000	3750	4500
MUMBAI	3000	5400	4200	5500
PATNA	5200	5400	5300	6500
PUNE	2000	2500	2250	2700
RAIPUR	3500	4500	4400	5500
RANCHI	3300	4600	4100	5000
SHIMLA	6000	6200	6100	7000
SRINAGAR	5000	5400	5200	5800

(Source: State Civil Supplies Dept)

Disclaimer

The information contained in this document has been compiled by Agriwatch from sources believed to be reliable, such as NHB, Agmarknet, etc. and directly from traders in mandis. However, users of this data are requested to use the information with due caution and crosscheck with other sources. This document is not, and should not be construed as an offer to sell or buy any commodities. This document may not be reproduced, distributed or published without the express consent of SFAC



