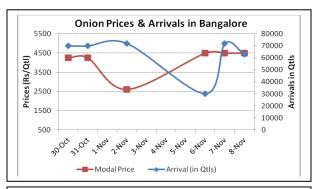
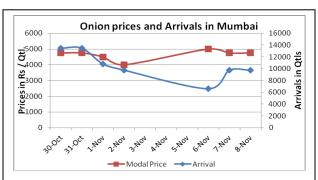
09 November, 2013

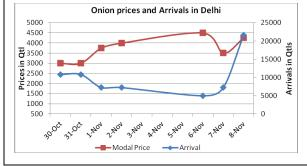
Onion Fundamentals:

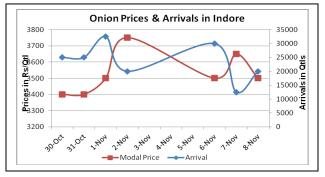
- In Maharashtra, approximately 80% of late kharif sowing is completed in major growing districts. Nursery preparation for Rabi has started in few places and expected to pick up pace in next coming days.
- In Maharashtra, average late kharif area is approximately 94015 hectares. So far, 85-90% of sowing is almost completed.
- In Maharashtra, yield for late kharif crop is expected to be much higher than kharif crop based on current
 weather conditions. Arrivals of kharif crop are slowly picking up pace and it is assumed that 10-15 % of
 kharif crop has been damaged.
- In Delhi, onion wholesale prices are hovering in the range of Rs 3500-5000/ quintal whereas retail prices are hovering in the range of Rs 6000/ quintal. Arrivals has increased in Delhi market as compared to previous days and expected that arrivals will increase continuously in coming days.

Onion wholesale Prices & Arrivals in Producing & Consumption Centers









(Source: AGRIWATCH)

Onion Prices & Arrivals in Major Mandis as on 08.11.2013

Mandis	Nashik	Lasalgaon	Pimpalgaon	Niphad	Pune	Indore	Delhi	Bangalore
Price (Rs/Qtl)	Closed	5000-5300	4000-4900	Closed	4000-5500	2000-5000	3500-5000	4000-5000
Arrivals (Qtl)	Closed	1600	2560	Closed	7000	20000	21600	63000

Onion Prices & Arrivals in Major Mandis as on 07.11.2013

Mandis	Nashik	Lasalgaon	Pimpalgaon	Niphad	Pune	Indore	Delhi	Bangalore
Price (Rs/Qtl)	Closed	4000-4400	4000-4500	Closed	4000-5500	2000-5300	3000-4000	4000-5000
Arrivals (Qtl)	Closed	7000	3750	Closed	5000	12500	7200	72000

(Source: AGRIWATCH)





Onion Prices in major markets – Wholesale vs. Retail as on 08 Nov 2013

Centre	Min. Price	Max. Price	Modal Price	Retail Price
AHMEDABAD	2000	5000	3500	5200
AMRITSAR	3400	4200	4000	6000
BANGALORE	4000	4800	4400	5500
BARAUT	4300	4400	4350	4800
BHUBANESHWAR	4000	4500	4250	5500
CHANDIGARH	2200	2800	2500	5000
CHENNAI	3000	4500	4000	5000
DELHI	3875	5500	4687	6000
GUWAHATI	5500	5700	5600	6500
HYDERABAD	1800	2500	2000	3500
INDORE	2000	5000	3500	4200
JAIPUR	4600	5100	4860	6200
JAMMU	4200	5000	4800	6000
KOLKATA	4200	4300	4250	5800
LASALGAON	2000	5500	4900	5700
LUCKNOW	4000	4500	4250	5000
MUMBAI	4100	5500	4800	6000
NASIK	3000	3600	3310	3800
PATNA	5200	5400	5300	6500
PIMPALGAON	2600	4900	4200	5100
PUNE	3000	5000	4000	5200
RANCHI	3100	4550	4180	5000
SHIMLA	7000	7200	7100	8000
SRINAGAR	4700	5300	5000	5500
SURAT	5500	6000	5800	7000
TRIVANDRUM	6000	7000	6500	8000

(Source: State Civil Supplies Dept)

Disclaimer

The information contained in this document has been compiled by Agriwatch from sources believed to be reliable, such as NHB, Agmarknet, etc. and directly from traders in mandis. However, users of this data are requested to use the information with due caution and crosscheck with other sources. This document is not, and should not be construed as an offer to sell or buy any commodities. This document may not be reproduced, distributed or published without the express consent of SFAC



