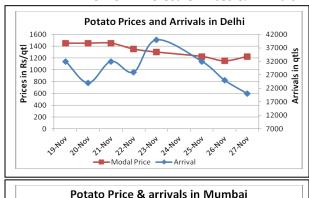
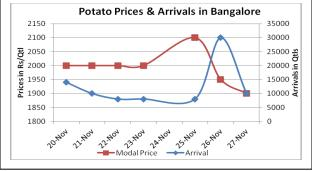
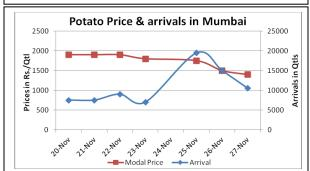
### **Onion Fundamentals:**

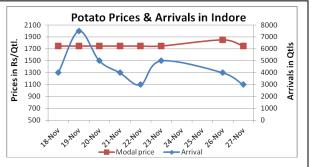
- In Lasalgaon market, modal price of onion are hovering in the range of Rs 2100/ quintal compared to Rs 2800/ quintal in last 3-4 days. Arrivals have also increased and expected to increase further as arrival of fresh crop is picking up pace.
- In Indore, onion is arriving in market from Maharashtra and local region (Khandwa) which are contributing approximately 50% each to the total arrival.
- In Delhi, onion retail prices are coming down and trading in the range of Rs 4500-Rs 5000/ quintal.
- Arrivals have increased and will continue to rise due to increase in arrivals from Maharashtra, M.P and Rajasthan which will lead to further fall in prices.
- All India, onion arrival during third week of November is almost 10% more compared to previous year arrivals during same time. This is due to delayed harvesting of onion this year.

## Onion wholesale Prices & Arrivals in Producing & Consumption Centers









(Source: AGRIWATCH)

#### Onion Prices & Arrivals in Major Mandis as on 27.11.2013

Official Frieds & Authority of Manager and Control of the Control								
Mandis	Nashik	Lasalgaon	Pimpalgaon	Niphad	Pune	Indore	Delhi	Bangalore
Price (Rs/QtI)	1500-2000	1500-2300	2000-2500	Closed	2000-2700	1000-2500	1500-2500	2000-2500
Arrivals (Qtl)	2000	14000	37500	Closed	7000	40000	18000	54000

## Onion Prices & Arrivals in Major Mandis as on 26.11.2013

Official Frees & Arrivals in Major Marias as on 20.11.2015								
Mandis	Nashik	Lasalgaon	Pimpalgaon	Niphad	Pune	Indore	Delhi	Bangalore
Price (Rs/Qtl)	2000-2500	2000-2500	2000-2500	1700-2200	2000-2800	1000-3000	1500-2700	2000-2800
Arrivals (Qtl)	2400	10000	18000	500	8500	37500	16200	45000

(Source: AGRIWATCH)





# Onion Prices in major markets - Wholesale vs. Retail as on 27 Nov 2013

Centre	Min. Price	Max. Price	Modal Price	Retail Price
AHMEDABAD	2000	3500	2750	3700
AMRITSAR	2000	3000	2500	4000
BARAUT	2800	2900	2850	3300
CHANDIGARH	2500	2750	2625	3000
CHENNAI	3800	4200	4000	5000
DELHI	2125	3500	2812	4500
GANGATOK	5000	6500	6000	7000
GUWAHATI	3400	3600	3500	4000
INDORE	1000	2500	1750	2500
JAIPUR	2900	3100	3005	4000
JAMMU	2800	3000	2900	3500
KOLKATA	2500	3250	2875	4000
LASALGAON	1100	2301	1800	2500
LUCKNOW	2800	3200	3000	4000
MUMBAI	2000	3200	2600	4000
NASIK	2000	2600	2310	2800
PATNA	2800	3000	2900	4000
PIMPALGAON	1500	2551	1800	2800
PUNE	300	400	350	500
RANCHI	2880	3300	3100	4000
SHIMLA	3000	3500	3300	5000
SRINAGAR	3800	4200	4000	4600
TRIVANDRUM	3600	4200	3800	4800

(Source: State Civil Supplies Dept)

The information contained in this document has been compiled by Agriwatch from sources believed to be reliable, such as NHB, Agmarknet, etc. and directly from traders in mandis. However, users of this data are requested to use the information with due caution and crosscheck with other sources. This document is not, and should not be construed as an offer to sell or buy any commodities. This document may not be reproduced, distributed or published without the express consent of SFAC



