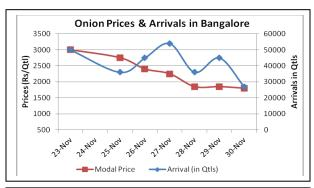
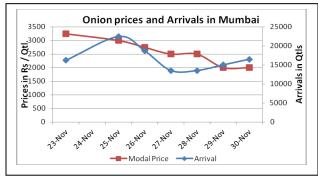
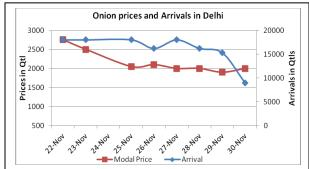
Onion Fundamentals:

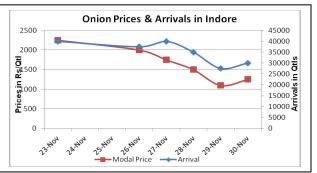
- In Lasalgaon market, modal price of onion have fallen to Rs 1900 and Rs 1100/ quintal from Rs 2800/ quintal each respectively in last one week. Prices have fallen with increase in arrivals.
- In Delhi, onion is arriving in market from Rajasthan, Maharashtra, Karnataka and M.P. Modal prices have fallen to Rs 2000/ quintal from Rs 2900/ quintal in last one week because of higher arrivals.
- All India, onion arrival during month of November is approximately 7% higher than last year during same month.
- In Bangalore, modal prices have fallen to Rs 2150/ quintal from Rs 3000/ quintal in last one week. Average arrival is approximately 40,000 quintals on a daily basis.
- In Indore, onion is arriving in market from Maharashtra and local region (Khandwa) which are contributing approximately 50% each to the total arrival.

Onion wholesale Prices & Arrivals in Producing & Consumption Centers









(Source: AGRIWATCH)

Onion Prices & Arrivals in Major Mandis as on 30.11.2013

Mandis	Nashik	Lasalgaon	Pimpalgaon	Niphad	Pune	Indore	Delhi	Bangalore
Price (Rs/QtI)	1200-1800	Closed	Closed	Closed	Closed	500-2000	1500-2500	1600-2000
Arrivals (Qtl)	750	Closed	Closed	Closed	Closed	30000	9000	27000

Onion Prices & Arrivals in Major Mandis as on 29.11.2013

Mandis	Nashik	Lasalgaon	Pimpalgaon	Niphad	Pune	Indore	Delhi	Bangalore
Price (Rs/Qtl)	-	1300-1700	1500-2000	Closed	1800-2500	500-1700	1500-2300	1500-2200
Arrivals (Qtl)	-	14000	17500	Closed	10000	27500	15300	45000

(Source: AGRIWATCH)





Market Intelligence System

Daily Onion Report 2nd December 2013

Onion Prices in major markets - Wholesale vs. Retail as on 30 Nov 2013

Onion Prices in major markets – wholesale vs. Retail as on 30 Nov 2013							
Centre	Min. Price	Max. Price	Modal Price	Retail Price			
AHMEDABAD	1000	2500	1750	2700			
BANGALORE	2000	2400	2200	3000			
BHOPAL	3000	3400	3200	4000			
BHUBANESHWAR	3200	3400	3300	3600			
CHANDIGARH	2500	2750	2625	3000			
CHENNAI	3400	3800	3600	4800			
DELHI	1500	2500	2000	4500			
DEHRADUN	2000	3000	2500	4000			
GANGATOK	4000	5000	4500	6000			
GUWAHATI	3000	3220	3200	4000			
JAMMU	2500	3000	2800	3500			
LUCKNOW	2000	2500	2250	3000			
NASIK	1900	2100	2010	2300			
PATNA	2000	2200	2100	3400			
SHIMLA	3000	3400	3200	4000			
SRINAGAR	3800	4200	4000	4500			
SURAT	2000	2500	2300	3500			
TRIVANDRUM	3200	3600	3400	4200			

(Source: State Civil Supplies Dept)

Disclaimer

The information contained in this document has been compiled by Agriwatch from sources believed to be reliable, such as NHB, Agmarknet, etc. and directly from traders in mandis. However, users of this data are requested to use the information with due caution and crosscheck with other sources. This document is not, and should not be construed as an offer to sell or buy any commodities. This document may not be reproduced, distributed or published without the express consent of SFAC



