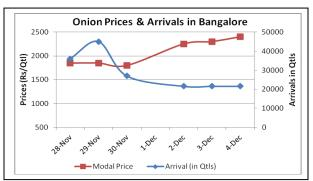
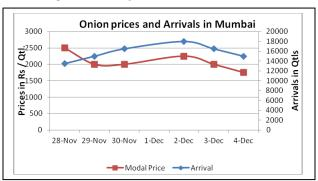
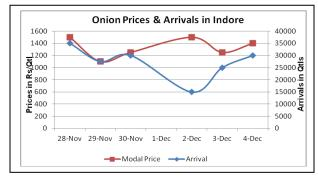
Onion Fundamentals:

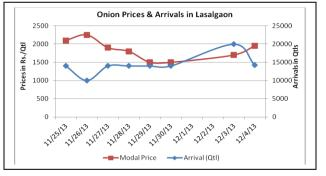
- In Delhi, approximately 75% of onion is arriving in market from Rajasthan only and rest of the 25% is arriving from Maharashtra, M.P and Karnataka.
- In Bangalore, modal prices have increased to Rs 2200/ quintal from Rs 1850/ quintals in last 3- 4 days. Average arrivals have also fallen in last 3-4 days.
- In Indore, onion is arriving in market from Maharashtra and local region (Khandwa) which are contributing approximately 50% each to the total arrival.
- In Delhi, modal prices in wholesale market are hovering in the range of Rs 1500- Rs 2500/ quintal. Prices in retail market are in the range of Rs 4000/ quintal.
- All India, cumulative onion arrival during month of November is approximately 18% higher compared to last year's arrival during same month.

Onion wholesale Prices & Arrivals in Producing & Consumption Centers









(Source: AGRIWATCH)

Onion Prices & Arrivals in Major Mandis as on 04.12.2013

Mandis	Nashik	Lasalgaon	Pimpalgaon	Niphad	Pune	Indore	Delhi	Bangalore
Price (Rs/QtI)	-	1700-2200	1500-2000	1200-1800	2000-2800	500-3000	Closed	2000-2800
Arrivals (Qtl)	-	14200	20000	6000	6000	30000	Closed	21600

Onion Prices & Arrivals in Major Mandis as on 03.12.2013

Mandis	Nashik	Lasalgaon	Pimpalgaon	Niphad	Pune	Indore	Delhi	Bangalore
Price (Rs/Qtl)	1300-1800	1400-2000	1500-2000	1200-1700	1800-2500	500-2000	1500-2500	2000-2600
Arrivals (Qtl)	2000	20000	23750	6600	5000	25000	12600	21600

(Source: AGRIWATCH)





Onion Prices in major markets - Wholesale vs. Retail as on 04 December 2013

Official Frices in major markets – wholesale vs. Netali as on 04 December 2015							
Centre	Min. Price	Max. Price	Modal Price	Retail Price			
AHMEDABAD	1000	2500	1750	2700			
AMRITSAR	1800	2200	2000	3000			
BANGALORE	1800	2400	2100	3200			
BARAUT	2300	2400	2350	2700			
BHOPAL	2400	2800	2600	3000			
BHUBANESHWAR	2800	3000	2900	3400			
CHANDIGARH	1500	1750	1625	2500			
CHENNAI	3000	3400	3200	4000			
GUWAHATI	2800	2900	2850	3800			
INDORE	500	2300	1400	2500			
JAIPUR	2000	2400	2210	3800			
JAMMU	2500	2700	2600	3200			
KOLKATA	3200	3250	3125	4500			
LASALGAON	1250	2200	1800	2400			
LUCKNOW	2300	2500	2400	3000			
MUMBAI	1500	2800	2150	3000			
NASIK	1500	2000	1800	2200			
PATNA	2000	2200	2100	3000			
PIMPALGAON	1125	2200	1751	2400			
PUNE	4000	5000	4500	5500			
RAIPUR	1800	2000	1900	2800			
RANCHI	2000	2600	2400	3000			
SHIMLA	2900	3200	3000	3500			
SRINAGAR	3000	3400	3300	3800			

(Source: State Civil Supplies Dept)

Disclaimer

The information contained in this document has been compiled by Agriwatch from sources believed to be reliable, such as NHB, Agmarknet, etc. and directly from traders in mandis. However, users of this data are requested to use the information with due caution and crosscheck with other sources. This document is not, and should not be construed as an offer to sell or buy any commodities. This document may not be reproduced, distributed or published without the express consent of SFAC



