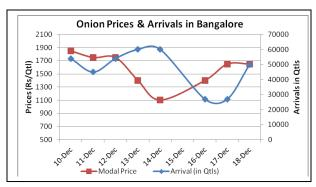
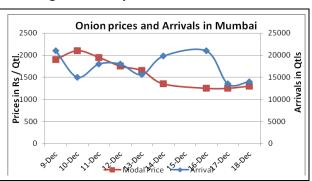
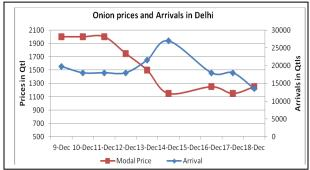
Onion Fundamentals:

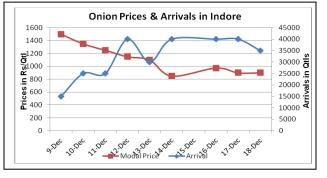
- In Delhi and Indore onion arrivals reported down on Wednesday.
- In Lasalgaon market, modal prices of onion are hovering in the range of Rs 1000 1200/ quintal. Daily average arrivals are approximately 20000 - 22000 quintals.
- Government had cut onion MEP about 30 per cent—-from \$1,150 a tonne to \$800 a tonne. As per market information, domestic traders push for Govt to cut onion MEP to \$300/tonne which was earlier \$1150/tonne.
- Farmer's agitation has started in Nashik district after average onion prices fell below Rs. 1000/Qtl yesterday in Pimplagaon mandi. They are demanding complete removal of MEP to support prices.

Onion wholesale Prices & Arrivals in Producing & Consumption Centers









(Source: AGRIWATCH)

Onion Prices & Arrivals in Major Mandis as on 18.12.2013

Mandis	Nashik	Lasalgaon	Pimpalgaon	Niphad	Pune	Indore	Delhi	Bangalore
Price (Rs/Qtl)	1200-1300	1000-1175	1000-1200	400-1150	1200-1400	500-1300	1000-1500	1500-1800
Arrivals (Qtl)	2000	23750	25000	10000	16670	35000	13500	50000

Onion Prices & Arrivals in Major Mandis as on 17.12.2013

Mandis	Nashik	Lasalgaon	Pimpalgaon	Niphad	Pune	Indore	Delhi	Bangalore
Price (Rs/Qtl)	900-1300	900-1200	800-1100	600-1200	1000-1500	500-1300	1000-1300	1500-1800
Arrivals (Qtl)	2000	18000	25000	18000	17500	40000	18000	27000

(Source: AGRIWATCH)





Market Intelligence System

Onion Prices in major markets – Wholesale vs. Retail as on 18 December 2013

Centre	Min Price	Max Price	Modal Price	Retail Price
AMRITSAR	1200	1500	1300	2500
BANGALORE	1100	1400	1250	2000
BHOPAL	1200	1600	1400	1800
CHANDIGARH	1500	2000	1700	2500
CHENNAI	2000	2400	2200	3400
DELHI	1125	1812	1468	3500
GANGATOK	2500	3000	2800	4000
GUWAHATI	2400	2500	2450	3000
HYDERABAD	1600	2000	1800	2400
JAIPUR	1100	1200	1160	2000
JAMMU	1400	1600	1500	2000
LASALGAON	900	1140	1075	1250
LUCKNOW	1800	2000	1900	2600
MUMBAI	1000	1600	1300	2000
NASIK	1100	1300	1210	1500
PATNA	1500	1700	1600	2400
PIMPALGAON	900	1255	1100	1450
PUNE	1200	1400	1300	1800
RANCHI	1700	1900	1800	2500
SRINAGAR	2000	2300	2200	2700
SURAT	2000	2500	2300	3500

(Source: State Civil Supplies Dept)

Disclaimer

The information contained in this document has been compiled by Agriwatch from sources believed to be reliable, such as NHB, Agmarknet, etc. and directly from traders in mandis. However, users of this data are requested to use the information with due caution and crosscheck with other sources. This document is not, and should not be construed as an offer to sell or buy any commodities. This document may not be reproduced, distributed or published without the express consent of SFAC



