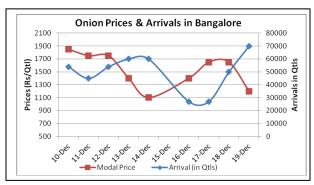
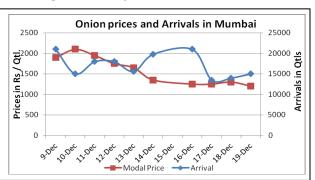
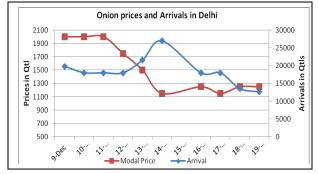
### **Onion Fundamentals:**

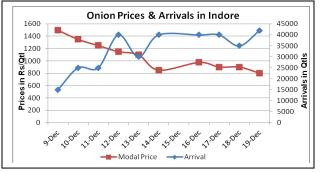
- Lower Onion prices reported down on Thursday.
- Lower demand was reported today in Lasalgaon market. In Lasalgaon market, modal prices of onion are hovering in the range of Rs 850 – 1000/ quintal. Daily average arrivals are approximately 20000 - 27500 quintals.
- Government had cut onion MEP about 30 per cent—-from \$1,150 a tonne to \$800 a tonne. As per market information, domestic traders push for Govt to cut onion MEP to \$300/tonne which was earlier \$1150/tonne.
- Farmer's agitation has started in Nashik district after average onion prices fell below Rs. 1000/Qtl yesterday in Pimplagaon mandi. They are demanding complete removal of MEP to support prices.

# **Onion wholesale Prices & Arrivals in Producing & Consumption Centers**









(Source: AGRIWATCH)

### Onion Prices & Arrivals in Major Mandis as on 19.12.2013

Mandis	Nashik	Lasalgaon	Pimpalgaon	Niphad	Pune	Indore	Delhi	Bangalore
Price (Rs/Qtl)	1200-1500	700-1000	800-1000	300-1100	900-1300	500-1100	1000-1500	1000-1400
Arrivals (Qtl)	1500	27500	26000	10000	15000	42000	12600	70000

### Onion Prices & Arrivals in Major Mandis as on 18.12.2013

Mandis	Nashik	Lasalgaon	Pimpalgaon	Niphad	Pune	Indore	Delhi	Bangalore
Price (Rs/Qtl)	1200-1300	1000-1175	1000-1200	400-1150	1200-1400	500-1300	1000-1500	1500-1800
Arrivals (Qtl)	2000	23750	25000	10000	16670	35000	13500	50000

(Source: AGRIWATCH)





# Onion Prices in major markets - Wholesale vs. Retail as on 19 December 2013

Centre	Min Price	Max Price	Modal Price	Retail Price
AHMEDABAD	800	1650	1225	1500
AMRITSAR	1400	1600	1500	2000
BANGALORE	1100	1300	1200	2000
BARAUT	1600	1700	1650	2000
BHOPAL	1000	1400	1200	1600
CHANDIGARH	1200	1400	1300	2000
CHENNAI	2000	2400	2200	3200
DELHI	1125	1812	1468	3500
GANGATOK	2500	3000	2800	4000
GUWAHATI	2050	2150	2100	2500
HYDERABAD	1200	2000	1800	2400
JAIPUR	1050	1150	1105	1900
LASALGAON	800	1070	950	1280
LUCKNOW	1600	1800	1700	2300
MUMBAI	1000	1500	1300	2000
NASIK	1100	1300	1210	1500
PATNA	1500	1600	1550	2200
PIMPALGAON	700	1225	951	1400
PUNE	1000	1600	1400	2000
RANCHI	1000	1500	1400	2000
TRIVENDRUM	2500	3000	2700	3700

(Source: State Civil Supplies Dept)

## Disclaimer

The information contained in this document has been compiled by Agriwatch from sources believed to be reliable, such as NHB, Agmarknet, etc. and directly from traders in mandis. However, users of this data are requested to use the information with due caution and crosscheck with other sources. This document is not, and should not be construed as an offer to sell or buy any commodities. This document may not be reproduced, distributed or published without the express consent of SFAC



