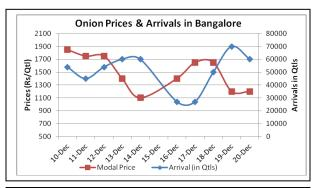
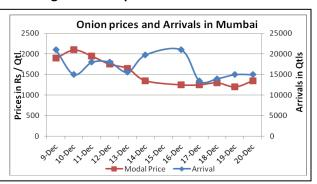
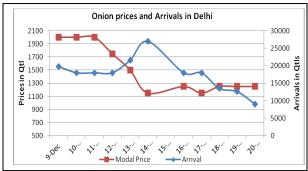
Onion Fundamentals:

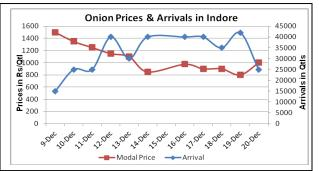
- Lower Onion arrivals reported down on Saturday.
- Lower demand was reported today in Lasalgaon market. In Lasalgaon market, modal prices of onion are hovering in the range of Rs 850 – 1000/ quintal. Daily average arrivals are approximately 20000 - 27500 quintals.
- Farmer's agitation has started in Nashik district after average onion prices fell below Rs. 1000/Qtl
 yesterday in Pimplagaon mandi. They are demanding complete removal of MEP to support prices.
- In Delhi, wholesale prices are in the range of Rs 1000 to Rs 1600/ quintal whereas prices in retail market are in the range of Rs 2500/ quintal.

Onion wholesale Prices & Arrivals in Producing & Consumption Centers









(Source: AGRIWATCH)

Onion Prices & Arrivals in Major Mandis as on 21.12.2013

Mandis	Nashik	Lasalgaon	Pimpalgaon	Niphad	Pune	Indore	Delhi	Bangalore
Price (Rs/Qtl)	1100-1300	Closed	Closed	300-1100	Closed	500-1200	1000-1600	1000-1400
Arrivals (Qtl)	1600	-	-	15000	-	24000	14400	30000

Onion Prices & Arrivals in Major Mandis as on 20.12.2013

Mandis	Nashik	Lasalgaon	Pimpalgaon	Niphad	Pune	Indore	Delhi	Bangalore
Price (Rs/Qtl)	1300-1500	1000-1300	850-950	Closed	1200-1600	500-1500	1000-1500	1000-1400
Arrivals (Qtl)	1500	30000	30000	-	12000	25000	9000	60000

(Source: AGRIWATCH)





Onion Prices in major markets - Wholesale vs. Retail as on 21 December 2013

Centre	Min. Price	Max. Price	Modal Price	Retail Price
AHMEDABAD	900	1600	1250	1400
BANGALORE	1000	1600	1300	2500
BHOPAL	1200	1600	1400	1800
CHENNAI	1500	2000	1800	3000
DELHI	1000	1600	1300	2500
GUWAHATI	1900	2000	1950	2600
HYDERABAD	1100	1500	1300	2000
INDORE	500	1200	850	2000
JAIPUR	1200	1300	1255	2200
JAMMU	1400	1600	1500	2000
LUCKNOW	1500	1700	1600	2000
LUDHIANA	1200	1500	1350	4000
MUMBAI	1250	1500	1375	2000
NASIK	1000	1200	1110	1400
PATNA	1500	1600	1550	2000
RANCHI	1050	1470	1300	2000
SRINAGAR	1800	2000	1900	2300
SURAT	1600	1800	1700	2500

(Source: State Civil Supplies Dept)

Disclaimer

The information contained in this document has been compiled by Agriwatch from sources believed to be reliable, such as NHB, Agmarknet, etc. and directly from traders in mandis. However, users of this data are requested to use the information with due caution and crosscheck with other sources. This document is not, and should not be construed as an offer to sell or buy any commodities. This document may not be reproduced, distributed or published without the express consent of SFAC



