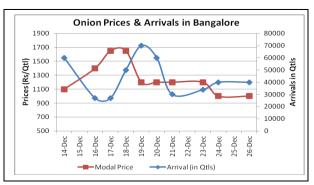
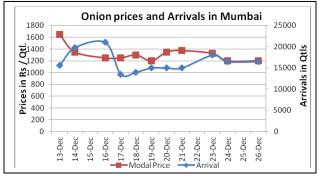
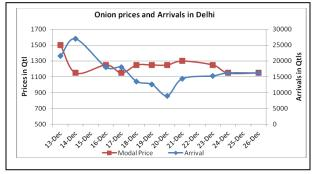
### **Onion Fundamentals:**

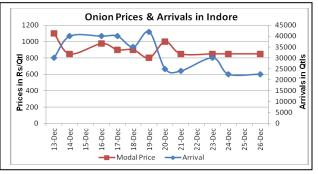
- Government has slashed the MEP (Minimum Export Price) to \$ 150/ ton from \$ 350/ton so that onion export may be encouraged.
- In Lasalgaon and Pimaplgaon market daily average arrival is approximately 25000 quintal and modal prices are hovering in the range of Rs 950 and Rs 900/ quintal respectively.
- In Lasalgaon and Pimpalgaon market modal prices were ruling around Rs 1900/ quintal in early December which are currently trading at Rs 900/ quintal due to increase in arrivals.
- In Delhi, wholesale prices are in the range of Rs 1000 to Rs 1300/ quintal whereas prices in retail market are in the range of Rs 3000/ quintal.
- In Delhi, 60% onion is arriving in market from Rajasthan and rest is arriving in market from M.P, Gujarat and little quantity from Maharashtra.

## Onion wholesale Prices & Arrivals in Producing & Consumption Centers









(Source: AGRIWATCH)

## Onion Prices & Arrivals in Major Mandis as on 26.12.2013

emon rited di antitude in major manada de en zorzezeze								
Mandis	Nashik	Lasalgaon	Pimpalgaon	Niphad	Pune	Indore	Delhi	Bangalore
Price (Rs/Qtl)	1100-1300	900-1100	800-1000	400-1050	1000-1400	500-1200	1000-1500	1000-1400
Arrivals (Qtl)	700	21000	12500	15000	6000	25000	13500	40000

## Onion Prices & Arrivals in Major Mandis as on 24.12.2013

Mandis	Nashik	Lasalgaon	Pimpalgaon	Niphad	Pune	Indore	Delhi	Bangalore
Price (Rs/Qtl)	1000-1200	800-1100	800-1000	400-700	900-1300	500-1200	1000-1300	800-1200
Arrivals (Qtl)	2400	22000	25000	12000	20000	22500	16200	40000

(Source: AGRIWATCH)





# Onion Prices in major markets - Wholesale vs. Retail as on 26 December 2013

Centre	Min. Price	Max. Price	Modal Price	Retail Price
AHMEDABAD	750	1600	1175	1500
BANGALORE	1200	1400	1300	2000
BARAUT	1300	1400	1350	1700
BHOPAL	1000	1200	1100	1400
CHANDIGARH	1200	1400	1300	2000
CHENNAI	2000	2200	2100	3000
DELHI	1125	1625	1375	2500
GANGATOK	2000	2400	2300	3500
GUWAHATI	1600	1700	1650	2500
HYDERABAD	500	900	700	1200
JAIPUR	1150	1250	1205	2100
JAMMU	1400	1600	1500	1800
LASALGAON	800	1053	925	1250
LUCKNOW	1200	1400	1300	1800
MUMBAI	1050	1600	1325	2000
NASIK	800	1000	910	1200
PATNA	1400	1500	1450	2000
PIMPALGAON	800	1165	975	1400
PUNE	1000	1400	1200	1700
RANCHI	1100	1500	1475	2000
SHIMLA	1800	2100	2000	2500
SRINAGAR	2000	2500	2300	2800
SURAT	1000	1200	1100	2200

(Source: State Civil Supplies Dept)

## Disclaimer

The information contained in this document has been compiled by Agriwatch from sources believed to be reliable, such as NHB, Agmarknet, etc. and directly from traders in mandis. However, users of this data are requested to use the information with due caution and crosscheck with other sources. This document is not, and should not be construed as an offer to sell or buy any commodities. This document may not be reproduced, distributed or published without the express consent of SFAC  $\,$ 



