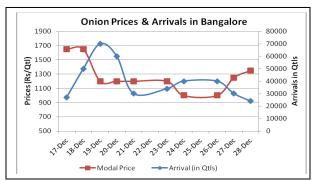
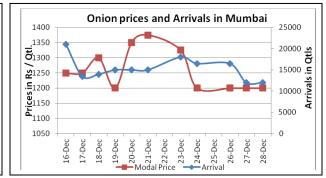
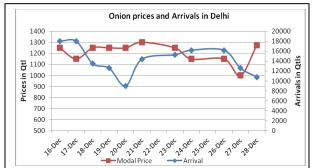
Onion Fundamentals:

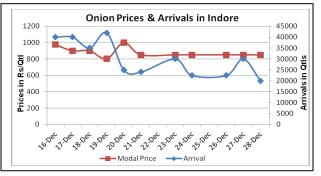
- In Delhi, wholesale prices are in the range of Rs 1000 to Rs 1600/ quintal whereas prices in retail market are in the range of Rs 2500/ quintal.
- In Delhi, 60% onion is arriving in market from Rajasthan and rest is arriving in market from M.P, Gujarat and little quantity from Maharashtra.
- Government has slashed the MEP (Minimum Export Price) to \$ 150/ ton from \$ 350/ton so that onion export may be encouraged.
- In Lasalgaon and Pimaplgaon market daily average arrival is approximately 25000 quintal and modal prices are hovering in the range of Rs 1000/ quintal each respectively.
- In Lasalgaon and Pimpalgaon market modal prices were ruling around Rs 1900/ quintal in early December which are currently trading at Rs 900/ quintal due to increase in arrivals.

Onion wholesale Prices & Arrivals in Producing & Consumption Centers









(Source: AGRIWATCH)

Onion Prices & Arrivals in Major Mandis as on 28.12.2013

Mandis	Nashik	Lasalgaon	Pimpalgaon	Niphad	Pune	Indore	Delhi	Bangalore
Price (Rs/Qtl)	1000-1200	Closed	Closed	500-1300	Closed	500-1200	1050-1500	1200-1500
Arrivals (Qtl)	1600	Closed	Closed	12000	Closed	20000	10800	24000

Onion Prices & Arrivals in Major Mandis as on 27.12.2013

Mandis	Nashik	Lasalgaon	Pimpalgaon	Niphad	Pune	Indore	Delhi	Bangalore
Price (Rs/Qtl)	900-1200	1000-1350	800-1200	Closed	1200-1500	500-1200	800-1200	1000-1500
Arrivals (Qtl)	1600	20000	25000	-	6000	30000	12600	30000

(Source: AGRIWATCH)





Onion Prices in major markets - Wholesale vs. Retail as on 28 December 2013

Centre	Min. Price	Max. Price	Modal Price	Retail Price
BHUBANESHWAR	1500	1600	1550	1900
CHANDIGARH	1300	1500	1400	2200
CHENNAI	1500	1800	1650	3000
DELHI	1125	1625	1375	2500
GANGATOK	2000	2500	2400	3000
GUWAHATI	1600	1700	1650	2500
HYDERABAD	500	1200	900	1500
JAIPUR	1200	1300	1255	2200
JAMMU	1400	1600	1500	2000
KOLKATA	1250	1500	1375	2300
LUCKNOW	1300	1400	1350	1800
PATNA	1300	1400	1350	2000
RANCHI	1080	1600	1500	2000
SHIMLA	1600	1800	1700	2600
SRINAGAR	2500	2700	2600	3000

(Source: State Civil Supplies Dept)

Disclaimer

The information contained in this document has been compiled by Agriwatch from sources believed to be reliable, such as NHB, Agmarknet, etc. and directly from traders in mandis. However, users of this data are requested to use the information with due caution and crosscheck with other sources. This document is not, and should not be construed as an offer to sell or buy any commodities. This document may not be reproduced, distributed or published without the express consent of SFAC



