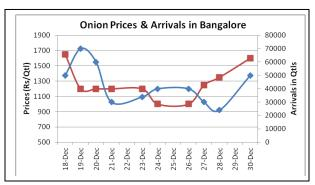
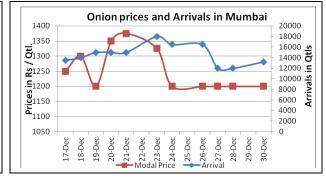
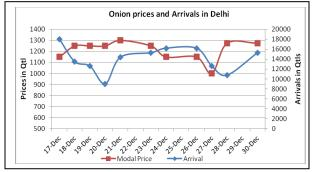
Onion Fundamentals:

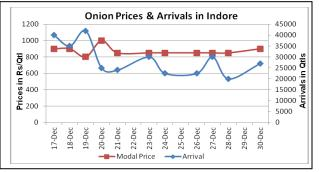
- In Delhi, wholesale prices are in the range of Rs 1000 to Rs 1600/ quintal whereas prices in retail market are in the range of Rs 2500/ quintal.
- In Delhi, 60% onion is arriving in market from Rajasthan and rest is arriving in market from M.P, Gujarat and little quantity from Maharashtra.
- Government has slashed the MEP (Minimum Export Price) to \$ 150/ ton from \$ 350/ton so that onion export may be encouraged.
- In Lasalgaon and Pimaplgaon market daily average arrival is approximately 25000 quintal and modal prices are hovering in the range of Rs 1000/ quintal each respectively.
- In Lasalgaon and Pimpalgaon market modal prices were ruling around Rs 1900/ quintal in early December which are currently trading at Rs 900/ quintal due to increase in arrivals.

Onion wholesale Prices & Arrivals in Producing & Consumption Centers









(Source: AGRIWATCH)

Onion Prices & Arrivals in Major Mandis as on 30.12.2013

Mandis	Nashik	Lasalgaon	Pimpalgaon	Niphad	Pune	Indore	Delhi	Bangalore
Price (Rs/Qtl)	1200-1300	1000-1400	1000-1250	600-1300	1100-1500	500-1300	1000-1550	1400-1800
Arrivals (Qtl)	1000	25000	30000	30000	6000	27000	15300	50000

Onion Prices & Arrivals in Major Mandis as on 28.12.2013

Mandis	Nashik	Lasalgaon	Pimpalgaon	Niphad	Pune	Indore	Delhi	Bangalore
Price (Rs/Qtl)	1000-1200	Closed	Closed	500-1300	Closed	500-1200	1050-1500	1200-1500
Arrivals (Qtl)	1600	Closed	Closed	12000	Closed	20000	10800	24000

(Source: AGRIWATCH)





Onion Prices in major markets - Wholesale vs. Retail as on 30 December 2013

Centre	Min. Price	Max. Price	Modal Price	Retail Price
AHMEDABAD	750	1500	1125	1300
BANGALORE	1000	1800	1400	2500
BARAUT	1400	1500	1450	1800
CHANDIGARH	1150	1250	1200	1600
CHENNAI	1500	2200	1850	2800
DELHI	1187	1625	1406	2500
GANGATOK	2000	2400	2300	2800
GUWAHATI	1500	1600	1550	2500
INDORE	500	1300	900	1800
JAIPUR	1150	1250	1205	2100
JAMMU	1400	1600	1500	2000
KOLKATA	1750	1875	1813	2600
LASALGAON	800	1392	1175	1450
LUCKNOW	1300	1500	1400	1850
MUMBAI	1000	1500	1300	2000
NAGPUR	1125	1500	1313	4000
NASIK	900	1100	1060	1350
PATNA	1500	1600	1550	2000
PIMPALGAON	800	1390	1151	1450
PUNE	1000	1500	1300	2000
RAIPUR	1200	1400	1350	2000
RANCHI	1200	1700	1530	2000
SHIMLA	1500	1700	1600	2000
SRINAGAR	2200	2500	2400	2800
SURAT	1000	1250	1150	2200

(Source: State Civil Supplies Dept)

Disclaimer

The information contained in this document has been compiled by Agriwatch from sources believed to be reliable, such as NHB, Agmarknet, etc. and directly from traders in mandis. However, users of this data are requested to use the information with due caution and crosscheck with other sources. This document is not, and should not be construed as an offer to sell or buy any commodities. This document may not be reproduced, distributed or published without the express consent of SFAC



