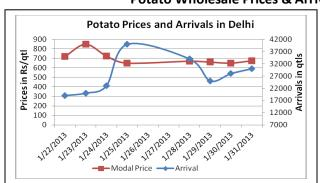
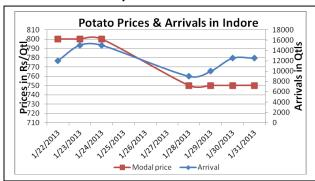
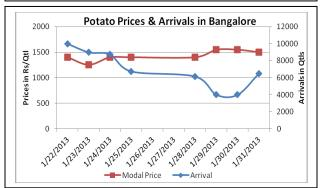
#### **Potato Fundamentals:**

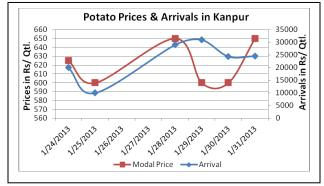
- According to trade sources in Khandauli (U.P), Rabi crop arrivals are expected to pick up pace after February mid. Prices are hovering in the range of Rs 700 to Rs 750/ quintal.
- In North East part of India, potato prices in retail market are hovering in the range of Rs 1200 to Rs 3000/ quintal. Maximum prices were in Aizwal and lowest in Guwahati at Rs 3000 and Rs 1200/ quintal respectively.
- In West Bengal, Rabi crop has started arriving in market and expected to pick up pace in a couple of weeks. According to trade sources, major demand comes from Assam and South India.
- Prices of potatoes are expected to come down further in Kolkata and eastern states with harvesting set to pick up pace in West Bengal and Uttar Pradesh once the extreme cold situation is over and temperature rises.

### **Potato Wholesale Prices & Arrivals trend in Consumption Centers**









(Source: AGRIWATCH)

### Potato Prices & Arrivals in major Mandi as on 31/01/2013

| Mandi             | Lasalgaon | Pimpalgaon | Pune      | Mumbai | Indore    | Bangalore | Belgaum       |
|-------------------|-----------|------------|-----------|--------|-----------|-----------|---------------|
| Price (in Qtl)    | 2000-2400 | 1900-2300  | 2000-2500 | -      | 1000-2300 | 1800-2600 | 1000-<br>2300 |
| Arrivals (in Qtl) | 11250     | 13750      | 18000     | -      | 8000      | 12000     | 4000          |

## Potato Prices & Arrivals in major Mandi as on 30/01/2013

|   | Mandi             | Ludhiana | Khandauli | Farrukhabad | Kanpur  | Indore   | Ahmedabad | Bangalore |
|---|-------------------|----------|-----------|-------------|---------|----------|-----------|-----------|
| ĺ | Price (in QtI)    | 400-500  | 700-800   | 481-501     | 500-700 | 500-1000 | 650-800   | 1200-1900 |
|   | Arrivals (in Qtl) | 4000     | 8000      | 20000       | 24400   | 12500    | 6593      | 4000      |

(Source: Agriwatch)





MCX- Potato Futures Analysis: (as on 31st Jan 2013)

| Symbol | Exchange | Expiry Date | Today's<br>Close Price | Previous<br>Close Price | Net Change | Today's<br>Open<br>Interest | Previous<br>Day Open<br>Interest | Change |
|--------|----------|-------------|------------------------|-------------------------|------------|-----------------------------|----------------------------------|--------|
| POTATO | MCX      | 15-Mar-13   | 843                    | 830.5                   | 12.50      | 17160                       | 17190                            | -30    |
| POTATO | MCX      | 15-Apr-13   | 831                    | 820                     | 11.00      | 10050                       | 10350                            | -300   |
| POTATO | MCX      | 15-May-12   | 834                    | 820.4                   | 13.60      | 20340                       | 20280                            | 60     |
|        |          |             |                        | Total                   |            |                             |                                  | -270   |

(Source: MCX)

## **Daily Price Chart of MCX- Agra March Contract:**



(Source: AGRIWATCH RESEARCH)

In MCX, March contract prices have increased by approximately Rs 12.80 Price range between all the contracts is ranging between Rs 11 to Rs 14. On the upper side resistance is near a level of Rs 850 and on the lower side prices have found a support near a level of Rs 820.





1 February, 2013

# Potato Prices in major markets – Wholesale vs. Retail as on 31st January 2013

| Centre     | Wholesale<br>Prices (Rs/<br>qtl) | Retail Price<br>(Rs/ kg) | Centre          | Wholesale<br>Prices (Rs/<br>qtl) | Retail Price<br>(Rs/ kg) |
|------------|----------------------------------|--------------------------|-----------------|----------------------------------|--------------------------|
| NORTH ZONE |                                  |                          | EAST ZONE       |                                  |                          |
| CHANDIGARH | 1100                             | 13                       | PATNA           | 1100                             | 13                       |
| DELHI      | 650                              | 13                       | BHAGALPUR       | 800                              | 9                        |
| HISAR      | 800                              | 9                        | RANCHI          | NR                               | 10                       |
| KARNAL     | 830                              | 10                       | BHUBANESHWAR    | NR                               | NR                       |
| SHIMLA     | 600                              | 10                       | CUTTACK         | NR                               | NR                       |
| MANDI      | 800                              | 10                       | SAMBALPUR       | NR                               | NR                       |
| SRINAGAR   | NR                               | 20                       | KOLKATA         | 700                              | 10                       |
| JAMMU      | 750                              | 15                       | SILIGURI        | 550                              | 8                        |
| AMRITSAR   | 600                              | 10                       | NORTH-EAST ZONE |                                  |                          |
| LUDHIANA   | 800                              | 10                       | ITANAGAR        | 750                              | 12                       |
| BATHINDA   | 600                              | 11                       | GUWAHATI        | NR                               | NR                       |
| LUCKNOW    | 800                              | 10                       | SHILLONG        | 1300                             | 18                       |
| KANPUR     | 600                              | 8                        | AIZWAL          | 2200                             | 30                       |
| VARANASI   | 900                              | 10                       | DIMAPUR         | 1100                             | 15                       |
| AGRA       | 600                              | 8                        | AGARTALA        | 1100                             | 16                       |
| DEHRADUN   | 600                              | 10                       | SOUTH ZONE      |                                  |                          |
| WEST ZONE  |                                  |                          | PORT BLAIR      | 2100                             | 24                       |
| RAIPUR     | 1400                             | 16                       | HYDERABAD       | 1600                             | 18                       |
| PANAJI     | NR                               | NR                       | VIJAYWADA       | 1583                             | 17                       |
| AHMEDABAD  | 1300                             | 18                       | BENGALURU       | NR                               | NR                       |
| RAJKOT     | 850                              | 11                       | DHARWAD         | NR                               | NR                       |
| BHOPAL     | 1300                             | 15                       | T.PURAM         | 2500                             | 27                       |
| INDORE     | NR                               | NR                       | ERNAKULAM       | 2400                             | 25                       |
| GWALIOR    | 1600                             | 20                       | KOZHIKODE       | 1800                             | 24                       |
| JABALPUR   | 1300                             | 15                       | PUDUCHERRY      | 1800                             | 20                       |
| MUMBAI     | 1450                             | 22                       | CHENNAI         | 1400                             | 18                       |
| NAGPUR     | 1400                             | 19                       | DINDIGUL        | 2300                             | 25                       |
| JAIPUR     |                                  |                          | THIRUCHIRAPALLI | 1800                             | 19                       |
| JODHPUR    | 700                              | 10                       |                 |                                  |                          |
| KOTA       | 550                              | 6                        |                 |                                  |                          |

(Source: State Civil Supplies Dept)

#### Disclaimer

The information contained in this document has been compiled by Agriwatch from sources believed to be reliable, such as NHB, Agmarknet, etc. and directly from traders in mandis. However, users of this data are requested to use the information with due caution and crosscheck with other sources. This document is not, and should not be construed as an offer to sell or buy any commodities. This document may not be reproduced, distributed or published without the express consent of SFAC



