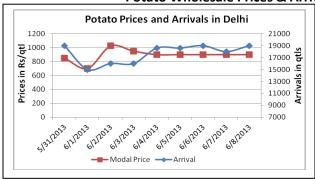
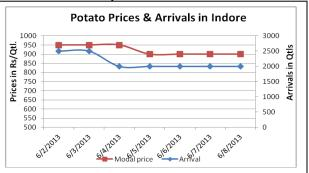
10<sup>th</sup> June, 2013

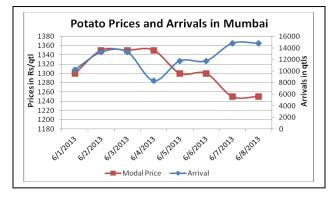
#### **Potato Fundamentals:**

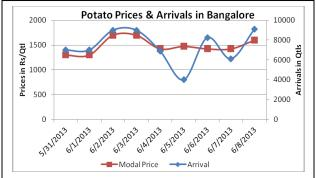
- New Delhi spot market, witnessed unchanged tone in potato price on dwindle demand. Prices are
  hovering in the range of Rs 800 to Rs 1000/ quintal. It is expected that prices may increase after arrival of
  monsoon.
- In Bangalore, potatoes are arriving in market from U.P and local which are contributing approximately 85% and 15% respectively.
- In Hubli (Karnataka), arrivals are coming from U.P only. According to trade sources, prices are hovering in the range of Rs 1250 to Rs 1400/ quintal.
- In Khandauli (U.P), prices of potatoes have fallen to Rs 850/ quintal from Rs 950/ quintal due to lower demand in market.

**Potato Wholesale Prices & Arrivals trend in Consumption Centers** 









(Source: AGRIWATCH)

## Potato Prices & Arrivals in major Mandi as on 8.06.2013

Mandis	Burdwan(W.B)	Khandauli	Farrukhabad	Kanpur	Indore	Tarkeshwar(W.B)	Bangalore
Price (Rs./Qtl)	Closed	800-900	800-900	700-1000	500-1300	Closed	1200-2000
Arrivals (Qtl)	Closed	50000	800	17000	2000	Closed	9100

## Potato Prices & Arrivals in major Mandi as on 7.06.2013

Mandis	Burdwan(W.B)	Khandauli	Farrukhabad	Kanpur	Indore	Tarkeshwar(W.B)	Bangalore
Price (Rs./Qtl)	750	800-850	800-900	750-1050	500-1300	795	1400-1450
Arrivals (QtI)	-	50000	800	15000	2000	-	6125

(Source: Agriwatch)





Potato Futures Analysis: (as on 8<sup>th</sup> June 2013)

Symbol	Exchange	Expiry Date	Today's Close Price	Previous Close Price	Net Change	Today's Open Interest	Previous Day Open Interest	Change
POTATO	MCX	15-Jun-13	912.5	924	-11.5	4980	5010	-30
POTATO	MCX	15-Jul-13	859.6	852.00	7.6	6960	6690	270
POTATO	NCDEX	20-Jun-13	829	763.00	66	3600	3600	0
POTATO	NCDEX	19-Jul-13	777	776.00	1	7100	7200	-100
POTATO	NCDEX	20-Aug-13	757	757	0	11400	11400	0

(Source: MCX, NCDEX)

# **Daily Price Chart of MCX- Agra June Contract:**



In MCX, June contract prices are moving in a range bound region of Rs 900 to Rs 950/ quintal from last few days. Prices are closing above its 9 days and 18 days EMA. Relative Strength Index (RSI) Indicator is in upward direction which suggests that prices may move upward. On the higher side, prices may find Resistance at a level of Rs 950/ quintal whereas on lower side prices may found support at a level of Rs 900/ quintal.

Expected Price Range of Potato: 900 - 930.





# **Market Intelligence System**

# Daily Potato Report 10<sup>th</sup> June, 2013

# Potato Prices in major markets – Wholesale vs. Retail as on 8<sup>th</sup> June 2013

Centre	Min. Price	Max. Price	Modal Price	Retail Price
AGRA	850	950	900	1600
AHMEDABAD	700	1100	900	1500
AMRITSAR	660	740	700	1200
BANGALORE	1600	1800	1700	2200
BARAUT	1100	1200	1150	1400
BHUBANESHWAR	875	925	900	1175
CHANDIGARH	750	1000	875	1200
CHENNAI	1700	1900	1800	2400
DEHRADUN	900	1000	925	1500
DELHI	800	1340	1070	1600
DELHI	800	1100	950	1400
GUWAHATI	950	1050	1000	1400
HYDERABAD	1600	2000	1800	3000
INDORE	500	1300	900	1600
JAIPUR	900	1000	960	1550
JAMMU	1100	1200	1150	1500
KOLKATA	840	870	855	1200
LUCKNOW	1000	1200	1100	1400
MUMBAI	1000	1250	1125	2000
MUMBAI	1500	1800	1600	2200
NASIK	1250	1350	1310	1550
PATNA	800	1000	900	1400
PUNE	1200	1500	1400	2000
RAIPUR	900	1100	1000	1600
RANCHI	950	1015	1000	1200
SHIMLA	1300	1500	1400	2000

(Source: State Civil Supplies Dept)

### Disclaimer

The information contained in this document has been compiled by Agriwatch from sources believed to be reliable, such as NHB, Agmarknet, etc. and directly from traders in mandis. However, users of this data are requested to use the information with due caution and crosscheck with other sources. This document is not, and should not be construed as an offer to sell or buy any commodities. This document may not be reproduced, distributed or published without the express consent of SFAC



