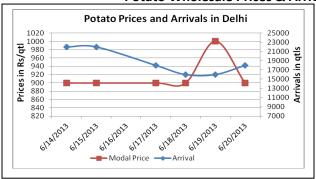
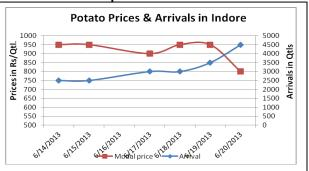
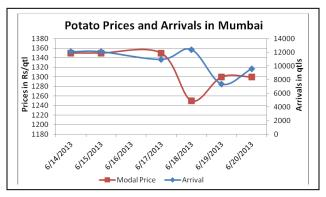
Potato Fundamentals:

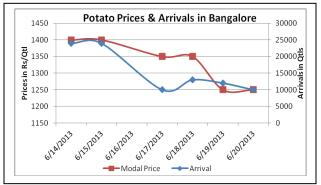
- In **MCX and NCDEX** contracts, prices are increasing and open interest are falling which suggest that market participants are short covering their positions.
- In Delhi, wholesale modal price which are currently ruling at Rs 1081/ quintal compared to previous year price of Rs 1384/ quintal during same time last year.
- In Tarkeshwar and Burdwan market prices are hovering in the range of Rs 780 and Rs730/ quintal from last one week.
- In Samastipur (Bihar), cold storage potatoes are able to fetch a price of Rs 900/ quintal whereas potatoes kept in field are being traded at a price of Rs 800/ quintal.

Potato Wholesale Prices & Arrivals trend in Consumption Centers









(Source: AGRIWATCH)

Potato Prices & Arrivals in major Mandi as on 18.06.2013

Mandis	Burdwan(W.B)	Khandauli	Farrukhabad	Kanpur	Indore	Tarkeshwar(W.B)	Bangalore
Price (Rs./Qtl)	730	700-800	800-850	700-900	500-1100	780	1200-1300
Arrivals (Qtl)	-	49000	800	11000	4500	-	10000

Potato Prices & Arrivals in major Mandi as on 18.06.2013

Mandis	Burdwan(W.B)	Khandauli	Farrukhabad	Kanpur	Indore	Tarkeshwar(W.B)	Bangalore
Price (Rs./Qtl)	730	750-800	800-850	650-900	500-1400	780	1200-1300
Arrivals (Qtl)	-	50000	800	11000	3500	-	12000

(Source: Agriwatch)





Market Intelligence System

Daily Potato Report

20 June, 2013

Potato Futures Analysis: (as on 19th June 2013)

Symbol	Exchange	Expiry Date	Today's Close Price	Previous Close Price	Net Change	Today's Open Interest	Previous Day Open Interest	Change
POTATO	MCX	15-Jul-13	848.1	840	8.1	8190	8370	-180
POTATO	NCDEX	20-Jun-13	850	840	10	2300	2600	-300
POTATO	NCDEX	19-Jul-13	771	758	13	3400	4300	-900
POTATO	NCDEX	20-Aug-13	726	705	21	10200	10900	-700

(Source: MCX, NCDEX)

Daily Price Chart of MCX- Agra July Contract:



(Source: Agriwatch)

In MCX, July contract prices are hovering in the range of Rs 835 to Rs 865/ quintal. On the lower side, prices may find support at a level of Rs 807/ quintal whereas on the higher side prices may find resistance at a level of Rs 880/ quintal. Relative Strength Index (RSI) Indicator is moving upward which suggest prices may increase in coming days.

Expected Range-835-855





Market Intelligence System

Daily Potato Report

20 June, 2013

Potato Prices in major markets – Wholesale vs. Retail as on 19^h June 2013

Centre	Min. Price	Max. Price	Model Price	Retail Price
AHMEDABAD	800	1200	1000	1500
BANGALORE	1400	1600	1500	2200
BHUBANESHWAR	800	900	850	1000
CHANDIGARH	1250	1500	1375	2500
CHENNAI	1600	1800	1700	2400
DEHRADUN	800	1100	1000	2000
DELHI	1280	1400	1360	1600
DELHI	800	1000	900	1200
GANGATOK	1000	1400	1200	1500
INDORE	500	1100	1125	2000
JAIPUR	1000	1100	1060	1600
JAMMU	1000	1200	1100	1800
KOLKATA	880	900	890	1300
MUMBAI	1100	1300	1200	1800
MUMBAI	1500	1700	1600	2000
NASIK	1450	1550	1510	1750
PATNA	800	1000	900	1300
PUNE	1050	1250	1150	1500
RAIPUR	900	1150	1100	1800
RANCHI	800	890	840	1200
SRINAGAR	1500	1600	1550	2000
SURAT	1000	1200	1100	2000

(Source: State Civil Supplies Dept)

Disclaime

The information contained in this document has been compiled by Agriwatch from sources believed to be reliable, such as NHB, Agmarknet, etc. and directly from traders in mandis. However, users of this data are requested to use the information with due caution and crosscheck with other sources. This document is not, and should not be construed as an offer to sell or buy any commodities. This document may not be reproduced, distributed or published without the express consent of SFAC



